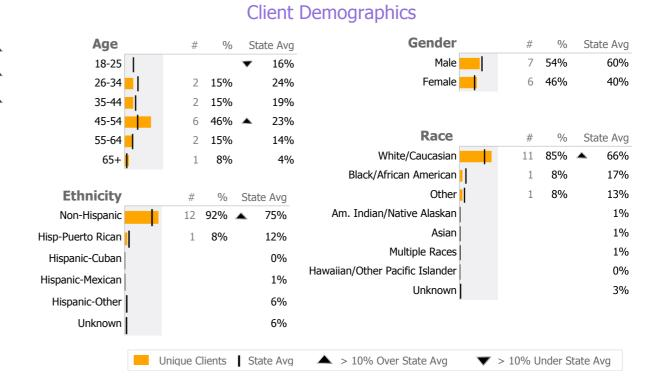
Reporting Period: July 2014 - June 2015 (Data as of Sep 17, 2015)

#### **Provider Activity** 1 Yr Ago Variance % Monthly Trend Measure Actual **Unique Clients** 13 11 18% Admits 100% 🔺 4 100% 🔺 Discharges 4 2 **Bed Days** 3,164 3,275 -3% ▲ > 10% Over 1 Yr Ago > 10% Under 1Yr Ago Clients by Level of Care Program Type Level of Care Type # % **Mental Health Residential Services** 13 100.0%



Survey Data Not Available

#### Martin House - Recovery for Life - 255

Martin House

Mental Health - Residential Services - Supervised Apartments

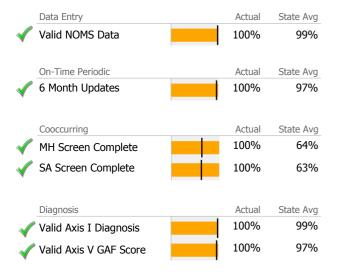
Connecticut Dept of Mental Health and Addiction Services Program Quality Dashboard

Reporting Period: July 2014 - June 2015 (Data as of Sep 17, 2015)

## **Program Activity**

Measure	Actual	1 Yr Ago	Variance %	
Unique Clients	13	11	18%	•
Admits	4	2	100%	•
Discharges	4	2	100%	•
Bed Days	3,164	3,275	-3%	

# **Data Submission Quality**

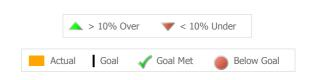


### **Discharge Outcomes**



Data Submitted to DMHAS by Month





<sup>\*</sup> State Avg based on 72 Active Supervised Apartments Programs