Kuhn Employment Opportunities Inc.

Meriden, CT

Connecticut Dept of Mental Health and Addiction Services Provider Quality Dashboard

Reporting Period: July 2014 - June 2015 (Data as of Sep 17, 2015)

Provider Activity





Clients by Level of Care

Program Type	Level of Care Type	#	%
Mental Health			
	Employment Services	163	100.0%

Consumer Satisfaction Survey (Based on 41 FY14 Surveys)



Client Demographics

Age	#	%	St	ate Avg	Gender	#	%	State Avg
18-25	9	6%		16%	Male	93	57%	60%
26-34	27	17%		24%	Female 🔀	70	43%	40%
35-44	30	18%		19%				
45-54	51	31%		23%				
55-64	43	26%	_	14%	Race	#	%	State Avg
65+	3	2%		4%	White/Caucasian	127	78%	▲ 66%
,					Black/African American	26	16%	17%
Ethnicity	#	%	Stat	te Avg	Other	4	2%	▼ 13%
Non-Hispanic	158	97%	_	75%	Asian	3	2%	1%
Hisp-Puerto Rican	5	3%		12%	Hawaiian/Other Pacific Islander	2	1%	0%
Hispanic-Cuban				0%	Am. Indian/Native Alaskan	1	1%	1%
Hispanic-Mexican				1%	Multiple Races			1%
					Unknown			3%
Hispanic-Other				6%	•			
Unknown				6%				
_	Unique C	Clients	St	ate Avg	▲ > 10% Over State Avg	> 10% (Jnder S	tate Avg

Supported Employment 370270

Kuhn Employment Opportunities Inc.

Mental Health - Employment Services - Employment Services

Connecticut Dept of Mental Health and Addiction Services Program Quality Dashboard

Reporting Period: July 2014 - June 2015 (Data as of Sep 17, 2015)

Program Activity

Measure	Actual	1 Yr Ago	Variance %	
Unique Clients	155	158	-2%	
Admits	50	47	6%	
Discharges	58	53	9%	
Service Hours	3,740	4,875	-23%	•

Recovery

1	Clients Receiving Services		103	100%	90%	96%	10%
		Actual % vs Goal %	Actual	Actual %	Goal %	State Avg	Actual vs Goal
	Service Utilization						
1	Employed		61	39%	35%	39%	4%
	National Recovery Measures (NOMS)	Actual % vs Goal %	Actual	Actual %	Goal %	State Avg	Actual vs Goal

Data Submission Quality

Data Entry	Actual	State Avg
√ Valid NOMS Data	100%	97%
On-Time Periodic	Actual	State Avg
6 Month Updates	100%	93%

Data Submitted to DMHAS by Month

	Jul	Aug	Sep	Oct	Nov	Dec	Jan	Feb	Mar	Apr	May	Jun	% Months Submitted
Admissions	5												100%
Discharges													100%
Services													100%
	1 or r	nore Reco	rds Subr	nitted to	DMHAS								



^{*} State Avg based on 40 Active Employment Services Programs

Voc Mentor Program 307-272

Kuhn Employment Opportunities Inc.

Mental Health - Employment Services - Employment Services

Connecticut Dept of Mental Health and Addiction Services Program Quality Dashboard

Reporting Period: July 2014 - June 2015 (Data as of Sep 17, 2015)

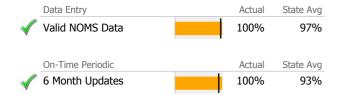
Program Activity

Measure	Actual	1 Yr Ago	Variance %	
Unique Clients	12	11	9%	
Admits	2	3	-33%	•
Discharges	-	1	-100%	•
Service Hours	272	196	38%	•

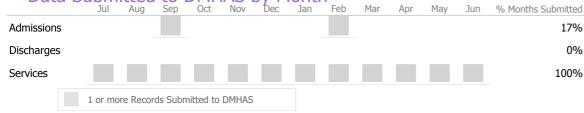
Recovery

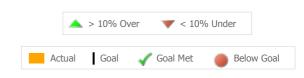


Data Submission Quality



Data Submitted to DMHAS by Month





^{*} State Avg based on 40 Active Employment Services Programs