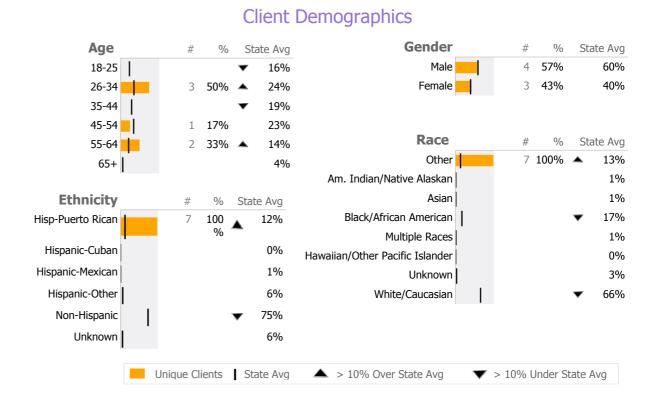
Hispanic Health Council

Hartford, CT

Connecticut Dept of Mental Health and Addiction Services
Provider Quality Dashboard

Reporting Period: July 2014 - June 2015 (Data as of Sep 17, 2015)

Provider Activity Monthly Trend Measure Actual 1 Yr Ago Variance % **Unique Clients** 7 Admits 7 Discharges Service Hours 11 ▲ > 10% Over 1 Yr Ago > 10% Under 1Yr Ago Clients by Level of Care Program Type Level of Care Type % **Mental Health Employment Services** 7 100.0%



Survey Data Not Available

Latino Supported Employment Program

Hispanic Health Council

Mental Health - Employment Services - Employment Services

Connecticut Dept of Mental Health and Addiction Services Program Quality Dashboard

Reporting Period: July 2014 - June 2015 (Data as of Sep 17, 2015)

Program Activity

Measure	Actual	1 Yr Ago	Variance %
Unique Clients	7		
Admits	7	-	
Discharges	-	-	
Service Hours	11	_	

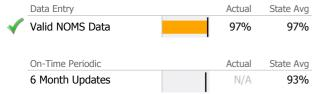
Recovery

National Recovery Measures (NOMS)	Actual % vs Goal %	Actual	Actual %	Goal %	State Avg	Actual vs Goal
Employed		0	0%	35%	39%	-35%

Service Utilization

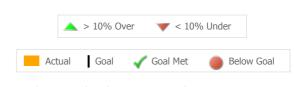
	Actual % vs Goal %	Actual	Actual %	Goal %	State Avg	Actual vs Goal
Clients Receiving Services		6	86%	90%	96%	-4%

Data Submission Quality



Data Submitted to DMHAS by Month

	Jul	Aug	Sep	Oct	Nov	Dec	Jan	Feb	Mar	Apr	May	Jun	% Months Submitted
Admissions													17%
Discharges													0%
Services													0%
	1 or mo	ore Reco	rds Subn	nitted to	DMHAS								



^{*} State Avg based on 40 Active Employment Services Programs