Reporting Period: July 2014 - June 2015 (Data as of Sep 17, 2015)

Provider Activity





Clients by Level of Care

Program Type	Level of Care Type	#	%
Mental Health			
	Outpatient	222	45.6%
	Inpatient Services	96	19.7%
	Case Management	69	14.2%
	Other	61	12.5%
	Residential Services	39	8.0%

Consumer Satisfaction Survey (Based on 165 FY14 Surveys)



Client Demographics

Age	#	%	State Avg	Gender	#	%	State Avg
18-25	113	24%	16%	Female 📑	238	50%	40%
26-34	71	15%	24%	Male	237	50%	60%
35-44	66	14%	19%				
45-54	91	19%	23%				
55-64	88	19%	14%	Race	#	%	State Avg
65+	46	10%	4%	White/Caucasian	165	35%	▼ 66%
,				Other 📙	120	25%	13 %
Ethnicity	#	%	State Avg	Unknown 📙	102	21%	▲ 3%
Non-Hispanic	265	56%	▼ 75%	Black/African American	82	17%	17%
Hisp-Puerto Rican	145	30%	12%	Asian	7	1%	1%
Hispanic-Other	47	10%	6%	Am. Indian/Native Alaskan			1%
Unknown	17	4%	6%	Multiple Races			1%
·				Hawaiian/Other Pacific Islander			0%
Hispanic-Mexican	2	0%	1%				
Hispanic-Cuban			0%				
	Unique C	lients	State Avg	▲ > 10% Over State Avg	> 10% (Inder S	tate Avg

Adult AIP 610-111

Hartford Hospital

Mental Health - Inpatient Services - Acute Psychiatric

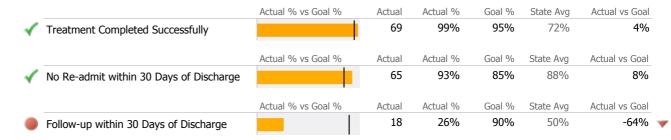
Connecticut Dept of Mental Health and Addiction Services Program Quality Dashboard

Reporting Period: July 2014 - June 2015 (Data as of Sep 17, 2015)

Program Activity

Measure	Actual	1 Yr Ago	Variance %	
Unique Clients	96	120	-20%	\blacksquare
Admits	67	90	-26%	•
Discharges	70	90	-22%	•
Bed Days	12,174	12,468	-2%	

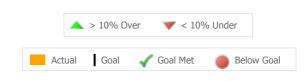
Discharge Outcomes



Bed Utilization



	Ju	ıl Aug	Sep	Oct	Nov	Dec	Jan	Feb	Mar	Apr	May	Jun	% Months Submitted
Admissions													83%
Discharges													83%
1 or more Records Submitted to DMHAS													



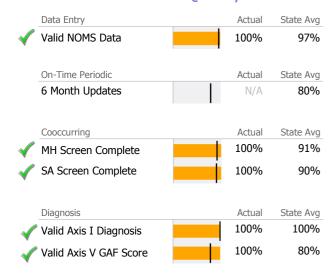
^{*} State Avg based on 29 Active Acute Psychiatric Programs

Reporting Period: July 2014 - June 2015 (Data as of Sep 17, 2015)

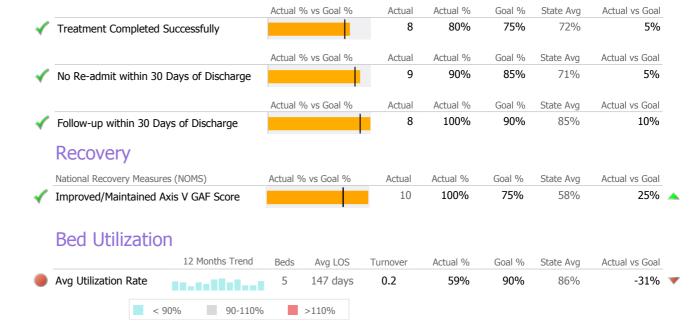
Program Activity

Measure	Actual	1 Yr Ago	Variance %	
Unique Clients	15	12	25%	•
Admits	11	8	38%	•
Discharges	10	8	25%	•
Bed Days	1,076	1,358	-21%	•

Data Submission Quality



Discharge Outcomes







^{*} State Avg based on 8 Active MH Intensive Res. Rehabilitation Programs

Data Entry

Connecticut Dept of Mental Health and Addiction Services Program Quality Dashboard

Reporting Period: July 2014 - June 2015 (Data as of Sep 17, 2015)

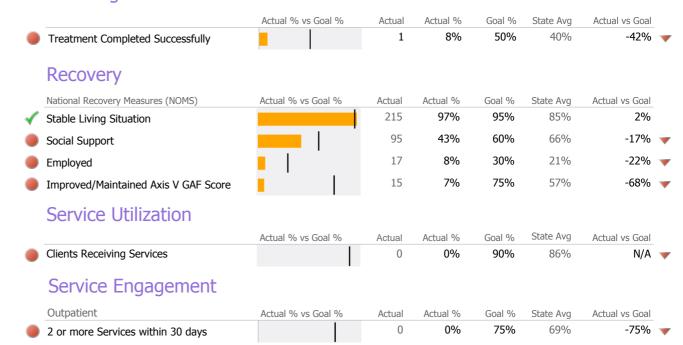
Program Activity

Measure	Actual	1 Yr Ago	Variance %	
Unique Clients	222	219	1%	
Admits	13	5	160%	•
Discharges	12	10	20%	•
Service Hours	-	87	-100%	•

Data Submission Quality

Valid NOMS Data	66%	94%
On-Time Periodic	Actual	State Avg
6 Month Updates	99%	66%
Cooccurring	Actual	State Avg
MH Screen Complete	1%	67%
SA Screen Complete	1%	62%
Diagnosis	Actual	State Avg
√ Valid Axis I Diagnosis	100%	98%
√ Valid Axis V GAF Score	99%	92%

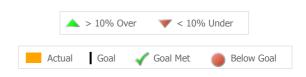
Discharge Outcomes



Data Submitted to DMHAS by Month



State Avg



^{*} State Avg based on 93 Active Standard Outpatient Programs

Schizophrenia Rehab. Program

Hartford Hospital

Mental Health - Other - Other

Connecticut Dept of Mental Health and Addiction Services Program Quality Dashboard

Reporting Period: July 2014 - June 2015 (Data as of Sep 17, 2015)

Program Activity

Measure	Actual	1 Yr Ago	Variance %	
Unique Clients	61	35	74%	•
Admits	26	21	24%	•
Discharges	4	_		

Data Submitted to DMHAS by Month

	Jul	Aug	Sep	Oct	Nov	Dec	Jan	Feb	Mar	Apr	May	Jun	% Months Submitted
Admissions													100%
Discharges													25%

1 or more Records Submitted to DMHAS



^{*} State Avg based on 13 Active Other Programs

Todd House Group Res. 624-240

Hartford Hospital

Mental Health - Residential Services - MH Intensive Res. Rehabilitation

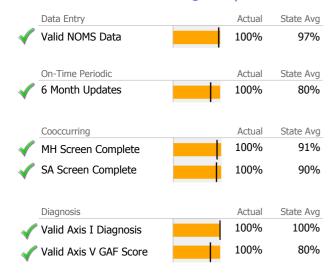
Connecticut Dept of Mental Health and Addiction Services Program Quality Dashboard

Reporting Period: July 2014 - June 2015 (Data as of Sep 17, 2015)

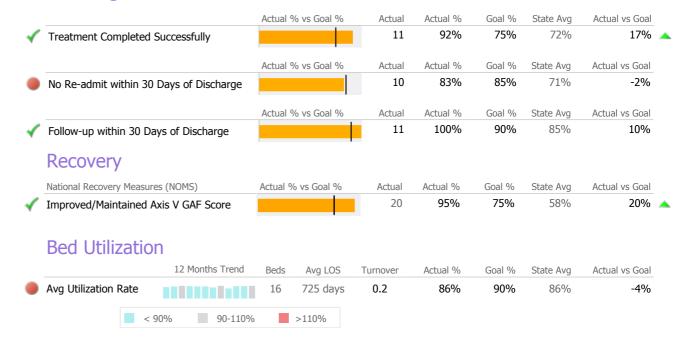
Program Activity

Measure	Actual	1 Yr Ago	Variance %
Unique Clients	25	23	9%
Admits	11	7	57% 🔺
Discharges	12	9	33% 🔺
Bed Days	5,044	5,237	-4%

Data Submission Quality



Discharge Outcomes







^{*} State Avg based on 8 Active MH Intensive Res. Rehabilitation Programs

Young Adult Case Management

Hartford Hospital

Mental Health - Case Management - Standard Case Management

Connecticut Dept of Mental Health and Addiction Services Program Quality Dashboard

Reporting Period: July 2014 - June 2015 (Data as of Sep 17, 2015)

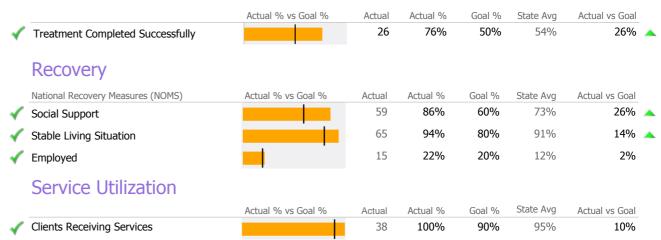
Program Activity

Measure	Actual	1 Yr Ago	Variance %	
Unique Clients	69	38	82%	•
Admits	42	38	11%	•
Discharges	34	11	209%	•
Service Hours	3.712	787		

Data Submission Quality



Discharge Outcomes



		Jul	Aug	Sep	Oct	Nov	Dec	Jan	Feb	Mar	Apr	May	Jun	% Months Submitted
Admissions	6													67%
Discharges														92%
Services														92%
	1	or m	ore Recor	ds Subr	nitted to	DMHAS	;							



^{*} State Avg based on 30 Active Standard Case Management Programs