Hartford Behavioral Health

Hartford, CT

Connecticut Dept of Mental Health and Addiction Services
Provider Quality Dashboard

Reporting Period: July 2014 - June 2015 (Data as of Sep 17, 2015)

Provider Activity

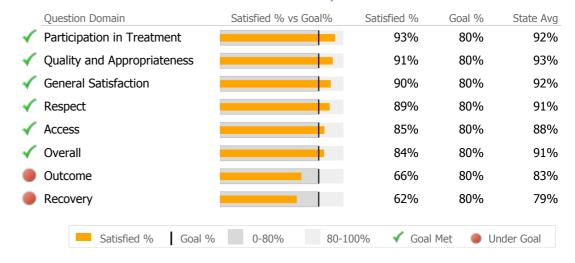




Clients by Level of Care

Program Type	Level of Care Type	#	%
Mental Health			
	Outpatient	1,002	100.0%

Consumer Satisfaction Survey (Based on 166 FY14 Surveys)



Client Demographics

Age	7	ŧ %	State Avg	Gender	#	%	State Avg
18-25	6	3 7%	16%	Female Female	583	58%	40 %
26-34	15	2 15%	24%	Male 📒 📗	419	42%	▼ 60%
35-44	19	7 20%	19%				
45-54	31	31%	23%				
55-64	20	21%	14%	Race	#	%	State Avg
65+	6	7 7%	4%	Other	629	63%	13 %
,				Black/African American	183	18%	17%
Ethnicity	#	%	State Avg	White/Caucasian	120	12%	▼ 66%
Hisp-Puerto Rican	567	57%	12%	Unknown	32	3%	3%
Non-Hispanic	293	29%	▼ 75%	Multiple Races	14	1%	1%
Hispanic-Other	106	11%	6%	Am. Indian/Native Alaskan	13	1%	1%
Unknown	33	3%	6%	Hawaiian/Other Pacific Islander	10	1%	0%
				Asian	1	0%	1%
Hispanic-Mexican	2		1%				
Hispanic-Cuban	1	0%	0%				
	Unique	Clients	State Avg	▲ > 10% Over State Avg	> 10% L	Inder S	tate Avg

Mental Health Outpatient608210

Hartford Behavioral Health

Mental Health - Outpatient - Standard Outpatient

Connecticut Dept of Mental Health and Addiction Services Program Quality Dashboard

Reporting Period: July 2014 - June 2015 (Data as of Sep 17, 2015)

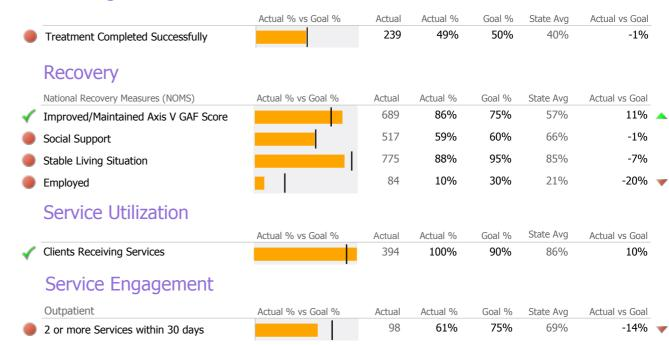
Program Activity

Measure	Actual	1 Yr Ago	Variance %	
Unique Clients	859	1,177	-27%	•
Admits	167	253	-34%	•
Discharges	488	479	2%	
Service Hours	4,134	6,437	-36%	•

Data Submission Quality

Data Entry	Actual	State Avg
Valid NOMS Data	91%	94%
On-Time Periodic	Actual	State Avg
6 Month Updates	88%	66%
Cooccurring	Actual	State Avg
✓ MH Screen Complete	88%	67%
SA Screen Complete	95%	62%
Diagnosis	Actual	State Avg
√ Valid Axis I Diagnosis	99%	98%
✓ Valid Axis V GAF Score	99%	92%

Discharge Outcomes



Data Submitted to DMHAS by Month

Data	Jul	Aug	Sep	Oct	Nov	Dec	Jan	Feb	Mar	Apr	May	Jun	% Months Submitted
Admissions													100%
Discharges													100%
Services													100%
	1 or mo	ore Record	ds Subr	nitted to	DMHAS	5							



^{*} State Avg based on 93 Active Standard Outpatient Programs

MH Outpatient 1st Init 608210X

Hartford Behavioral Health

Mental Health - Outpatient - Standard Outpatient

Connecticut Dept of Mental Health and Addiction Services Program Quality Dashboard

Reporting Period: July 2014 - June 2015 (Data as of Sep 17, 2015)

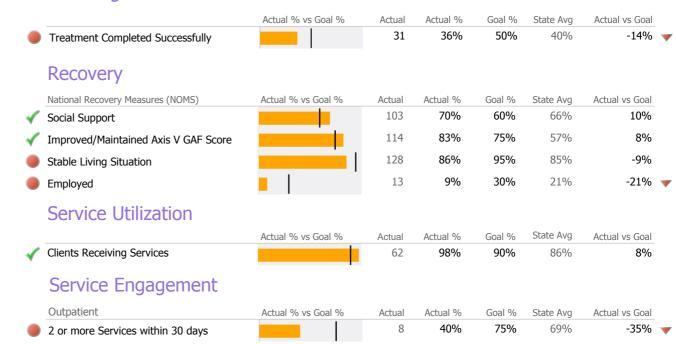
Program Activity

Measure	Actual	1 Yr Ago	Variance %	
Unique Clients	145	196	-26%	\blacksquare
Admits	21	51	-59%	•
Discharges	85	71	20%	•
Service Hours	716	1,250	-43%	•

Data Submission Quality

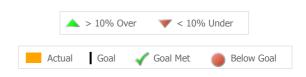
Data Entry	Actual	State Avg
Valid NOMS Data	93%	94%
On-Time Periodic	Actual	State Avg
√ 6 Month Updates	88%	66%
Cooccurring	Actual	State Avg
✓ MH Screen Complete	69%	67%
SA Screen Complete	69%	62%
Diagnosis	Actual	State Avg
√ Valid Axis I Diagnosis	99%	98%
√ Valid Axis V GAF Score	99%	92%

Discharge Outcomes



Data Submitted to DMHAS by Month

Data	Jul	Aug	Sep	Oct	Nov	Dec	Jan	Feb	Mar	Apr	May	Jun	% Months Submitted
Admissions													58%
Discharges													92%
Services													92%
	1 or mo	ore Recor	ds Subm	itted to	DMHAS								



^{*} State Avg based on 93 Active Standard Outpatient Programs