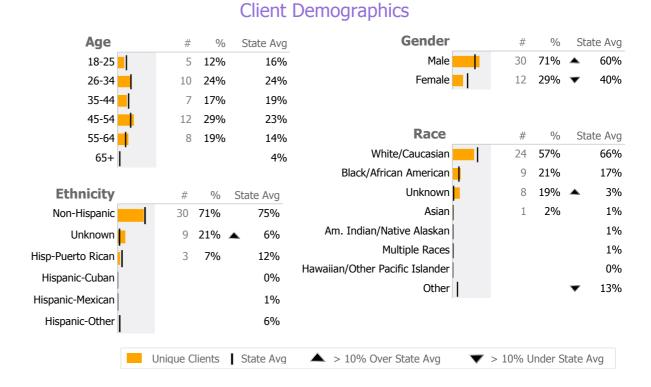
#### **Focus on Recovery - United**

Middletown, CT

Connecticut Dept of Mental Health and Addiction Services
Provider Quality Dashboard

Reporting Period: July 2014 - June 2015 (Data as of Sep 17, 2015)

#### **Provider Activity** Monthly Trend Measure Actual 1 Yr Ago Variance % **Unique Clients** 42 Admits 74 Discharges 8 Service Hours 1,210 ▲ > 10% Over 1 Yr Ago > 10% Under 1Yr Ago Clients by Level of Care Program Type Level of Care Type % **Mental Health** Recovery Support 42 100.0%



Survey Data Not Available

### **Bridgeport Site**

Focus on Recovery - United

Mental Health - Recovery Support - Peer Based Mentoring

Connecticut Dept of Mental Health and Addiction Services
Program Quality Dashboard
Reporting Period: July 2014 - June 2015 (Data as of Sep 17, 2015)

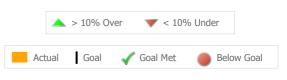
# **Program Activity**

| Measure        | Actual | 1 Yr Ago | Variance % |
|----------------|--------|----------|------------|
| Unique Clients | 6      |          |            |
| Admits         | 6      | -        |            |
| Discharges     | 2      | -        |            |
| Service Hours  | 186    | -        |            |

Data Submitted to DMHAS by Month
Jul Aug Sep Oct Nov Dec Jan Feb Mar Apr May Jun % Months Submitted

Admissions
Discharges

1 or more Records Submitted to DMHAS



<sup>\*</sup> State Avg based on 2 Active Peer Based Mentoring Programs

#### **Hartford Site**

Focus on Recovery - United

Mental Health - Recovery Support - Peer Based Mentoring

Connecticut Dept of Mental Health and Addiction Services
Program Quality Dashboard
Reporting Period: July 2014 - June 2015 (Data as of Sep 17, 2015)

## **Program Activity**

| Measure        | Actual | 1 Yr Ago | Variance % |
|----------------|--------|----------|------------|
| Unique Clients | 25     |          |            |
| Admits         | 25     | -        |            |
| Discharges     | 5      | -        |            |
| Service Hours  | 816    | -        |            |

Data Submitted to DMHAS by Month

| 2 0.00     | Jul    | Aug        | Sep     | Oct       | Nov   | Dec | Jan | Feb | Mar | Apr | May | Jun | % Months Submitted |
|------------|--------|------------|---------|-----------|-------|-----|-----|-----|-----|-----|-----|-----|--------------------|
| Admissions |        |            |         |           |       |     |     |     |     |     |     |     | 83%                |
| Discharges |        |            |         |           |       |     |     |     |     |     |     |     | 33%                |
| Services   |        |            |         |           |       |     |     |     |     |     |     |     | 83%                |
|            | 1 or n | nore Recor | ds Subi | mitted to | DMHAS |     |     |     |     |     |     |     |                    |



<sup>\*</sup> State Avg based on 2 Active Peer Based Mentoring Programs

#### **New Haven Site**

Focus on Recovery - United

Mental Health - Recovery Support - Peer Based Mentoring

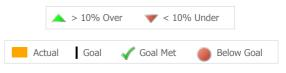
Connecticut Dept of Mental Health and Addiction Services
Program Quality Dashboard
Reporting Period: July 2014 - June 2015 (Data as of Sep 17, 2015)

## **Program Activity**

| Measure        | Actual | 1 Yr Ago | Variance % |
|----------------|--------|----------|------------|
| Unique Clients | 11     |          |            |
| Admits         | 11     | -        |            |
| Discharges     | 1      | -        |            |
| Service Hours  | 175    | _        |            |

Data Submitted to DMHAS by Month

|            |     | Jul    | Aug      | Sep     | Oct       | Nov   | Dec | Jan | Feb | Mar | Apr | May | Jun | % Months Submitted |
|------------|-----|--------|----------|---------|-----------|-------|-----|-----|-----|-----|-----|-----|-----|--------------------|
| Admission  | S   |        |          |         |           |       |     |     |     |     |     |     |     | 58%                |
| Discharges | 5   |        |          |         |           |       |     |     |     |     |     |     |     | 8%                 |
| Services   |     |        |          |         |           |       |     |     |     |     |     |     |     | 75%                |
|            | 1 0 | or mor | re Recor | ds Subm | nitted to | DMHAS |     |     |     |     |     |     |     |                    |



<sup>\*</sup> State Avg based on 2 Active Peer Based Mentoring Programs