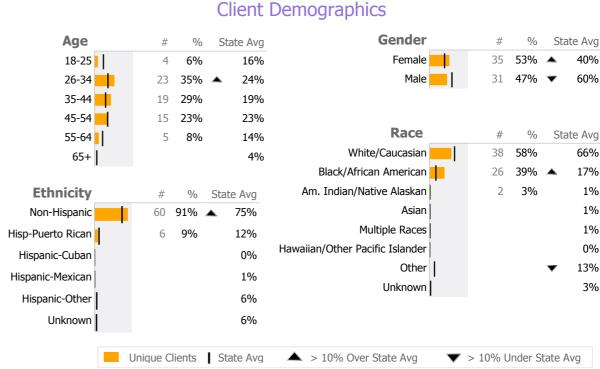
Evergreen Family Oriented Tree Inc.

New Haven, CT

Connecticut Dept of Mental Health and Addiction Services Provider Quality Dashboard

Reporting Period: July 2014 - June 2015 (Data as of Sep 17, 2015)

Provider Activity 1 Yr Ago Variance % Monthly Trend Measure Actual **Unique Clients** -69% ▼ 66 210 Admits -78% ▼ 41 190 -65% ▼ Discharges 66 188 **Bed Days** 0% 1,935 1,927 ▲ > 10% Over 1 Yr Ago > 10% Under 1Yr Ago Clients by Level of Care Program Type Level of Care Type # % **Addiction** Residential Services 66 100.0%



Survey Data Not Available

Supp Rec Hse, George St 972502

Evergreen Family Oriented Tree Inc.

Addiction - Residential Services - Supported Recovery Houses

Connecticut Dept of Mental Health and Addiction Services Program Quality Dashboard

Reporting Period: July 2014 - June 2015 (Data as of Sep 17, 2015)

Program Activity

Measure	Actual	1 Yr Ago	Variance %	
Unique Clients	36	122	-70%	•
Admits	23	111	-79%	•
Discharges	36	110	-67%	•
Bed Days	1,033	936	10%	

Data Submission Quality

Data Entry	Actual	State Avg
√ Valid NOMS Data	99%	98%
On-Time Periodic	Actual	State Avg
6 Month Updates	N/A	0%

Data Submitted to DMHAS by Month

	<i>a</i> 50	Jul	Aug	Sep	Oct	Nov	Dec	Jan	Feb	Mar	Apr	May	Jun	% Months Submitted
Admissions	5													25%
Discharges														33%
	1	or mo	ore Record	ds Sub	mitted to	DMHAS								



^{*} State Avg based on 39 Active Supported Recovery Houses Programs

Supp Rec Hse, Winthrop 972501

Evergreen Family Oriented Tree Inc.

Addiction - Residential Services - Supported Recovery Houses

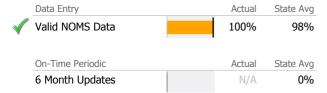
Connecticut Dept of Mental Health and Addiction Services Program Quality Dashboard

Reporting Period: July 2014 - June 2015 (Data as of Sep 17, 2015)

Program Activity

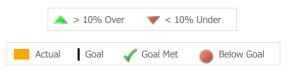
Measure	Actual	1 Yr Ago	Variance %	
Unique Clients	30	88	-66%	•
Admits	18	79	-77%	•
Discharges	30	78	-62%	•
Bed Days	902	991	-9%	

Data Submission Quality



Data Submitted to DMHAS by Month

	Jul	Aug	Sep	Oct	Nov	Dec	Jan	Feb	Mar	Apr	May	Jun	% Months Submitted
Admissions													25%
Discharges													33%
	1 or mo	ore Recor	ds Subr	mitted to	DMHAS								



^{*} State Avg based on 39 Active Supported Recovery Houses Programs