Easter Seal Goodwill Ind. Rehab. Center Inc.

New Haven, CT

Connecticut Dept of Mental Health and Addiction Services Provider Quality Dashboard

Reporting Period: July 2014 - June 2015 (Data as of Sep 17, 2015)

Provider Activity





Clients by Level of Care

Program Type	Level of Care Type	#	%	
Mental Health				
	Employment Services		138	100.0%

Consumer Satisfaction Survey (Based on 38 FY14 Surveys)



Client Demographics

Age	#	%	State Avg	Gender	#	%	State Avg
18-25	17	12%	16%	Male	83	60%	60%
26-34	29	21%	24%	Female 🔀	55	40%	40%
35-44	31	22%	19%				
45-54	34	25%	23%				
55-64	26	19%	14%	Race	#	%	State Avg
65+	1	1%	4%	White/Caucasian	72	52%	▼ 66%
				Black/African American	46	33%	17 %
Ethnicity	#	%	State Avg	Other <mark>I</mark>	11	8%	13%
Non-Hispanic	127	92%	▲ 75%	Multiple Races	7	5%	1%
Hisp-Puerto Rican	6	4%	12%	Am. Indian/Native Alaskan	1	1%	1%
Hispanic-Other	4	3%	6%	Asian	1	1%	1%
Hispanic-Mexican	1	1%	1%	Hawaiian/Other Pacific Islander			0%
	1	1 /0		Unknown			3%
Hispanic-Cuban			0%				
Unknown			6%				
_	Unique C	Clients	State Avg	▲ > 10% Over State Avg	> 10% L	Inder St	tate Avg

IDEA-Work Services New Haven 906-270

Easter Seal Goodwill Ind. Rehab. Center Inc.

Mental Health - Employment Services - Employment Services

Connecticut Dept of Mental Health and Addiction Services Program Quality Dashboard

Reporting Period: July 2014 - June 2015 (Data as of Sep 17, 2015)

Program Activity

Measure	Actual	1 Yr Ago	Variance %	
Unique Clients	109	85	28%	•
Admits	76	40	90%	•
Discharges	27	54	-50%	•
Service Hours	1,356	1,433	-5%	

Recovery

	National Recovery Measures (NOMS)	Actual % vs Goal %	Actual	Actual %	Goal %	State Avg	Actual vs Goal
1	Employed		45	41%	35%	39%	6%
	Service Utilization						
		Actual % vs Goal %	Actual	Actual %	Goal %	State Avg	Actual vs Goal
1	Clients Receiving Services		75	90%	90%	96%	0%

Data Submission Quality

Data Entry	Actual	State Avg
√ Valid NOMS Data	98%	97%
On-Time Periodic	Actual	State Avg
6 Month Updates	100%	93%

Data Submitted to DMHAS by Month

		Jul	Aug	Sep	Oct	Nov	Dec	Jan	Feb	Mar	Apr	May	Jun	% Months Submitted
Admissions	6													100%
Discharges	;													58%
Services														100%
	1	L or mo	re Recoi	rds Subn	nitted to	DMHAS								



^{*} State Avg based on 40 Active Employment Services Programs

SHP-Work Services New Haven 906-271

Easter Seal Goodwill Ind. Rehab. Center Inc.

Mental Health - Employment Services - Employment Services

Connecticut Dept of Mental Health and Addiction Services Program Quality Dashboard

Reporting Period: July 2014 - June 2015 (Data as of Sep 17, 2015)


Program Activity

Measure	Actual	1 Yr Ago	Variance %	
Unique Clients	31	34	-9%	
Admits	15	19	-21%	•
Discharges	10	19	-47%	•
Service Hours	764	300	155%	•

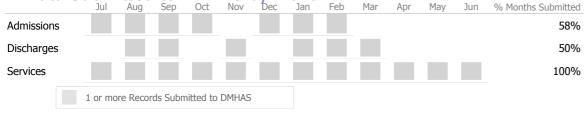
Recovery

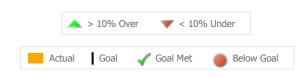


Data Submission Quality



Data Submitted to DMHAS by Month





^{*} State Avg based on 40 Active Employment Services Programs

TIC - Urban Initiative 323

Easter Seal Goodwill Ind. Rehab. Center Inc.

Mental Health - Case Management - Outreach & Engagement

Connecticut Dept of Mental Health and Addiction Services Program Quality Dashboard

Reporting Period: July 2014 - June 2015 (Data as of Sep 17, 2015)

Program Activity

Measure	Actual	1 Yr Ago	Variance %
Unique Clients	0		
Admits	-	-	
Discharges	-	-	
Service Hours	_	_	

Data Submitted to DMHAS by Month

	Jul	Aug	Oct	Nov	Dec	Jan	Feb	Mar	Apr	May	Jun	% Months Submitted
Admissions												0%
Discharges												0%

1 or more Records Submitted to DMHAS



^{*} State Avg based on 38 Active Outreach & Engagement Programs