#### **Cornell Scott-Hill Health Corporation**

New Haven, CT

Connecticut Dept of Mental Health and Addiction Services
Provider Quality Dashboard

Reporting Period: July 2014 - June 2015 (Data as of Sep 17, 2015)

## **Provider Activity**

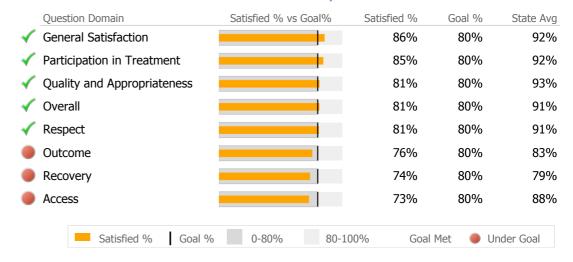




## Clients by Level of Care

Program Type	Level of Care Type	#	%
Addiction			
	Residential Services	1,502	66.3%
	Outpatient	386	17.0%
	PHP	327	14.4%
<b>Mental Health</b>	١		
	Social Rehabilitation	26	1.1%
	Case Management	23	1.0%

## Consumer Satisfaction Survey (Based on 632 FY14 Surveys)



## **Client Demographics**

Age	#	%	State Avg	Gender	#	%	State Avg
18-25	244	12%	16%	Male	1,386	67%	60%
26-34	543	26%	24%	Female	675	33%	40%
35-44	477	23%	19%				
45-54	561	27%	23%				
55-64	223	11%	14%	Race	#	%	State Avg
65+	13	1%	4%	White/Caucasian	1,289	62%	66%
,				Black/African American	471	23%	17%
<b>Ethnicity</b>	#	%	State Avg	Other <b> </b>	272	13%	13%
Non-Hispanic	1,712	83%	75%	Unknown	13	1%	3%
Hisp-Puerto Rican	227	11%	12%	Am. Indian/Native Alaskan	7	0%	1%
Hispanic-Other	106	5%	6%	Multiple Races	6	0%	1%
Unknown	12	1%	6%	Hawaiian/Other Pacific Islander	3	0%	0%
				Asian	2	0%	1%
Hispanic-Cuban	4	0%	0%				
Hispanic-Mexican	2	0%	1%				
	Unique C	Clients	State Avg	▲ > 10% Over State Avg	> 10% (	Inder St	ate Avg

#### **Grant St PH 986300**

Cornell Scott-Hill Health Corporation

Addiction - PHP - Partial Hospitalization Services

Connecticut Dept of Mental Health and Addiction Services Program Quality Dashboard

Reporting Period: July 2014 - June 2015 (Data as of Sep 17, 2015)

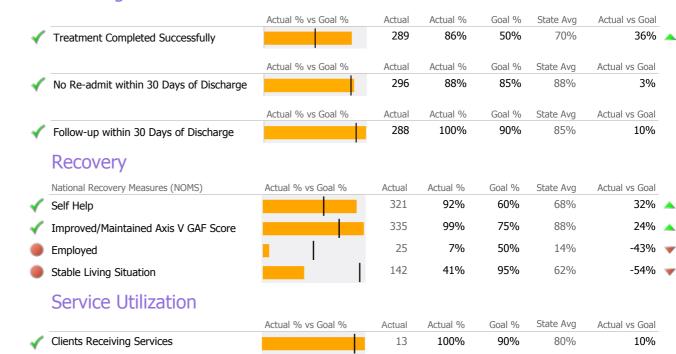
## **Program Activity**

Measure	Actual	1 Yr Ago	Variance %	
Unique Clients	327	460	-29%	▼
Admits	337	421	-20%	•
Discharges	337	502	-33%	•
Service Hours	632	438	44%	•
Social Rehab/PHP/IOP Days	3,046	3,998	-24%	•

# **Data Submission Quality**

Data Entry	Actual	State Avg
√ Valid NOMS Data	97%	97%
√ Valid TEDS Data	100%	97%
On-Time Periodic	 Actual	State Avg
6 Month Updates	N/A	10%
Cooccurring	Actual	State Avg
✓ MH Screen Complete	100%	76%
SA Screen Complete	100%	76%
Diagnosis	Actual	State Avg
√ Valid Axis I Diagnosis	100%	96%
√ Valid Axis V GAF Score	100%	100%

## **Discharge Outcomes**



Date	1 0 4 5	lul	Aug	Sep	Oct	Nov	Dec	Jan	Feb	Mar	Apr	May	Jun	% Months Submitted
Admissions														100%
Discharges														100%
Services														100%
	1 0	r mor	e Record	ds Subn	nitted to	DMHA:	S							



<sup>\*</sup> State Avg based on 14 Active Partial Hospitalization Services Programs

#### **Northside Community OP 986200**

Cornell Scott-Hill Health Corporation

Addiction - Outpatient - Standard Outpatient

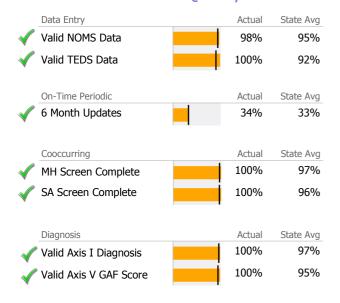
# Connecticut Dept of Mental Health and Addiction Services Program Quality Dashboard

Reporting Period: July 2014 - June 2015 (Data as of Sep 17, 2015)

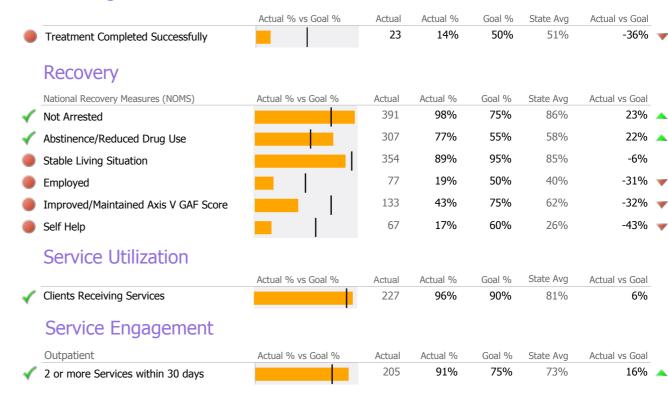
## **Program Activity**

Measure	Actual	1 Yr Ago	Variance %	
Unique Clients	386	408	-5%	
Admits	229	206	11%	•
Discharges	161	249	-35%	•
Service Hours	3,226	4,780	-33%	•

## **Data Submission Quality**



## **Discharge Outcomes**



	Jul	Aug	Sep	Oct	Nov	Dec	Jan	Feb	Mar	Apr	May	Jun	% Months Submitted
Admissions													100%
Discharges													100%
Services													100%
	1 or m	ore Reco	rds Subr	nitted to	DMHAS								



<sup>\*</sup> State Avg based on 116 Active Standard Outpatient Programs

## Outreach & Engage.Srvs 915-294

Cornell Scott-Hill Health Corporation

Mental Health - Case Management - Outreach & Engagement

Connecticut Dept of Mental Health and Addiction Services Program Quality Dashboard

Reporting Period: July 2014 - June 2015 (Data as of Sep 17, 2015)

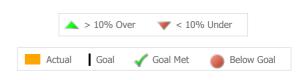
# **Program Activity**

Measure	Actual	1 Yr Ago	Variance %	
Unique Clients	23	17	35%	•
Admits	8	4	100%	•
Discharges	3	2	50%	•
Service Hours	445	363	22%	•

## Service Engagement



	Ju	i Aug	Sep	Oct	IVOV	Dec	Jan	reb	Mar	Арг	May	Jun	% MONUIS SU	ibiliittea	
Admissions	5													42%	
Discharges	;													25%	
Services														100%	
	1 or	more Reco	ords Subi	mitted to	DMHAS	;									



<sup>\*</sup> State Avg based on 38 Active Outreach & Engagement Programs

#### **SBIRT Education**

Cornell Scott-Hill Health Corporation

Addiction - Case Management - Outreach & Engagement

Connecticut Dept of Mental Health and Addiction Services Program Quality Dashboard

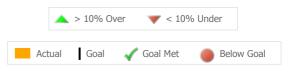
Reporting Period: July 2014 - June 2015 (Data as of Sep 17, 2015)

# **Program Activity**

Measure	Actual	1 Yr Ago	Variance %
Unique Clients	0		
Admits	-	-	
Discharges	-	-	
Service Hours	-	-	

	Jul		Oct	Nov	Dec	Feb	Mar	Apr	May	Jun	% Months Submitted
Admissions											0%
Discharges											0%





<sup>\*</sup> State Avg based on 6 Active Outreach & Engagement Programs

#### **SCRC HIV Counseling**

Cornell Scott-Hill Health Corporation

Addiction - Outpatient - Standard Outpatient

# Connecticut Dept of Mental Health and Addiction Services Program Quality Dashboard

Reporting Period: July 2014 - June 2015 (Data as of Sep 17, 2015)

# **Program Activity**

Measure	Actual	1 Yr Ago	Variance %	
Unique Clients	0			
Admits	-	-		
Discharges	-	-		
Service Hours	-	-		

# **Data Submission Quality**

Data Entry

Valid NOMS Data

Valid TEDS Data		N/A	92%
On-Time Periodic		Actual	State Avg
6 Month Updates		N/A	33%
Cooccurring		Actual	State Avg
MH Screen Complete		N/A	97%
SA Screen Complete	j	N/A	96%

Actual

N/A

State Avg

95%

# **Discharge Outcomes**

	Actual % vs Goal %	Actual	Actual %	Goal %	State Avg	Actual vs Goal	
Treatment Completed Successfully		N/A	N/A	50%	51%	N/A	
Recovery							
National Recovery Measures (NOMS)	Actual % vs Goal %	Actual	Actual %	Goal %	State Avg	Actual vs Goal	
Abstinence/Reduced Drug Use		N/A	N/A	55%	58%	-55%	_
Employed	ĺ	N/A	N/A	50%	40%	-50%	_
Improved/Maintained Axis V GAF Score		N/A	N/A	75%	62%	-75%	-
Not Arrested	İ	N/A	N/A	75%	86%	-75%	_
Self Help	1	N/A	N/A	60%	26%	-60%	_
Stable Living Situation	· 1	N/A	N/A	95%	85%	-95%	_
Service Utilization							
	Actual % vs Goal %	Actual	Actual %	Goal %	State Avg	Actual vs Goal	
Clients Receiving Services		N/A	N/A	90%	81%	N/A	_

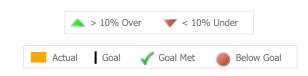
Data Submitted to DMHAS by Month Jul Aug Sep Oct Nov Dec Jan Feb

1 or more Records Submitted to DMHAS

Admissions
Discharges

Sep Oct Nov Dec Jan Feb Mar Apr May Jun % Months Submitted

\*\*O%\*\*
\*\*O%\*
\*\*O%\*\*
\*\*O%\*
\*\*O%\*\*
\*\*O%\*
\*\*



<sup>\*</sup> State Avg based on 116 Active Standard Outpatient Programs

#### SCRC Residential Detox 986600

Cornell Scott-Hill Health Corporation

Addiction - Residential Services - Medically Monitored Detox 3.7D

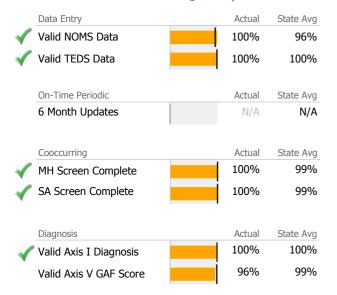
# Connecticut Dept of Mental Health and Addiction Services Program Quality Dashboard

Reporting Period: July 2014 - June 2015 (Data as of Sep 17, 2015)

## **Program Activity**

Measure	Actual	1 Yr Ago	Variance %
Unique Clients	1,502	1,489	1%
Admits	1,968	2,041	-4%
Discharges	1,974	2,038	-3%
Bed Days	7,594	7,782	-2%

# **Data Submission Quality**



## **Discharge Outcomes**



### **Bed Utilization**



	Jul	Aug	Sep	Oct	Nov	Dec	Jan	Feb	Mar	Apr	May	Jun	% Months Submitted
Admissions													100%
Discharges													100%
	1 or mo	re Recor	ds Subr	nitted to	DMHAS	5							



<sup>\*</sup> State Avg based on 8 Active Medically Monitored Detox 3.7D Programs

### Village of Power 915-280

Cornell Scott-Hill Health Corporation

Mental Health - Social Rehabilitation - Social Rehabilitation

Connecticut Dept of Mental Health and Addiction Services Program Quality Dashboard

Reporting Period: July 2014 - June 2015 (Data as of Sep 17, 2015)

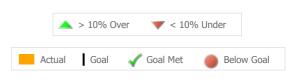
# **Program Activity**

Measure	Actual	1 Yr Ago	Variance %	
Unique Clients	26	33	-21%	•
Admits	7	9	-22%	•
Discharges	1	14	-93%	•
Service Hours	8,347	6,865	22%	•
Social Rehab/PHP/IOP Days	0	0		

## **Service Utilization**







<sup>\*</sup> State Avg based on 39 Active Social Rehabilitation Programs