Connecticut Counseling Centers Inc.

Norwalk, CT

Connecticut Dept of Mental Health and Addiction Services
Provider Quality Dashboard

Reporting Period: July 2014 - June 2015 (Data as of Sep 17, 2015)

Provider Activity





Clients by Level of Care

Program Type	#	%		
Addiction				
Medicati	on Assisted Treatment		1,900	100.0%

Consumer Satisfaction Survey

(Based on 378 FY14 Surveys)



Client Demographics

Age		#	%	State Avg	Gender		#	%	State Avg
18-25		193	10%	16%	Male		1,149	61%	60%
26-34	•	629	33%	24%	Female		746	39%	40%
35-44	•	427	22%	19%					
45-54		373	20%	23%					
55-64	Ĺ	246	13%	14%	Race		#	%	State Avg
65+	•	32	2%	4%	White/Caucasian		1,632	86%	▲ 66%
,					Other <mark>I</mark>		139	7%	13%
Ethnicity		#	%	State Avg	Black/African American		118	6%	▼ 17%
Non-Hispanic		1,386	73%	75%	Asian		4	0%	1%
Unknown		264	14%	6%	Am. Indian/Native Alaskan		3	0%	1%
Hisp-Puerto Rican		187	10%	12%	Hawaiian/Other Pacific Islander		3	0%	0%
Hispanic-Other		60	3%	6%	Unknown		1	0%	3%
[*					Multiple Races				1%
Hispanic-Cuban		2	0%	0%					
Hispanic-Mexican		1	0%	1%					
		Unique C	lients	State Avg	> 10% Over State Avg	V :	> 10% U	nder St	ate Avg

Dnbry MM 1.3 051723

Connecticut Counseling Centers Inc.

Addiction - Medication Assisted Treatment - Methadone Maintenance

Connecticut Dept of Mental Health and Addiction Services Program Quality Dashboard

Reporting Period: July 2014 - June 2015 (Data as of Sep 17, 2015)

Program Activity

Measure	Actual	1 Yr Ago	Variance %	
Unique Clients	511	409	25%	•
Admits	218	178	22%	•
Discharges	128	118	8%	
Service Hours	7,274	5,408	35%	•

Data Submission Quality

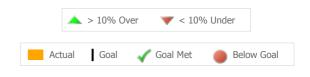
Data Entry	Actual	State Avg
√ Valid NOMS Data	100%	99%
√ Valid TEDS Data	100%	98%
On-Time Periodic	Actual	State Avg
6 Month Updates	97%	92%
Cooccurring	Actual	State Avg
✓ MH Screen Complete	100%	92%
✓ SA Screen Complete	100%	92%
Diagnosis	Actual	State Avg
√ Valid Axis I Diagnosis	100%	100%
√ Valid Axis V GAF Score	100%	99%

Discharge Outcomes



Data Submitted to DMHAS by Month

Data	Jul	Aug	Sep	Oct	Nov	Dec	Jan	Feb	Mar	Apr	May	Jun	% Months Submitted
Admissions													100%
Discharges													100%
Services													100%
	1 or m	nore Recor	ds Subr	nitted to	DMHA:	S							



^{*} State Avg based on 27 Active Methadone Maintenance Programs

Norwalk MM 900515

Connecticut Counseling Centers Inc.

Addiction - Medication Assisted Treatment - Methadone Maintenance


Connecticut Dept of Mental Health and Addiction Services Program Quality Dashboard

Reporting Period: July 2014 - June 2015 (Data as of Sep 17, 2015)

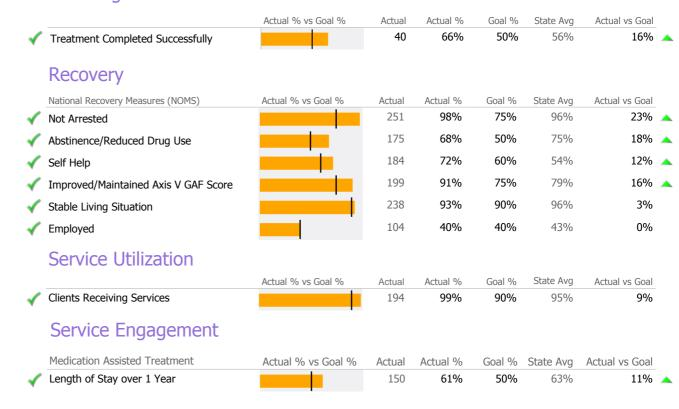
Program Activity

Measure	Actual	1 Yr Ago	Variance %	
Unique Clients	245	217	13%	•
Admits	99	52	90%	•
Discharges	61	69	-12%	•
Service Hours	5,641	4,302	31%	•

Data Submission Quality



Discharge Outcomes



Data Submitted to DMHAS by Month

	Jul	Aug	Sep	Oct	Nov	Dec	Jan	Feb	Mar	Apr	May	Jun	% Months Submitted
Admissions													100%
Discharges													100%
Services													100%
	1 or mo	ore Reco	rds Subn	nitted to	DMHAS								



^{*} State Avg based on 27 Active Methadone Maintenance Programs

Waterbury MM 100447

Connecticut Counseling Centers Inc.

Addiction - Medication Assisted Treatment - Methadone Maintenance

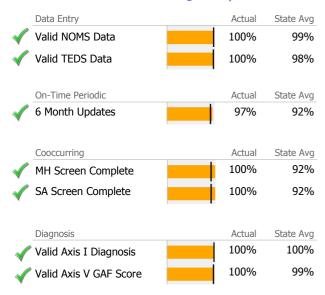
Connecticut Dept of Mental Health and Addiction Services Program Quality Dashboard

Reporting Period: July 2014 - June 2015 (Data as of Sep 17, 2015)

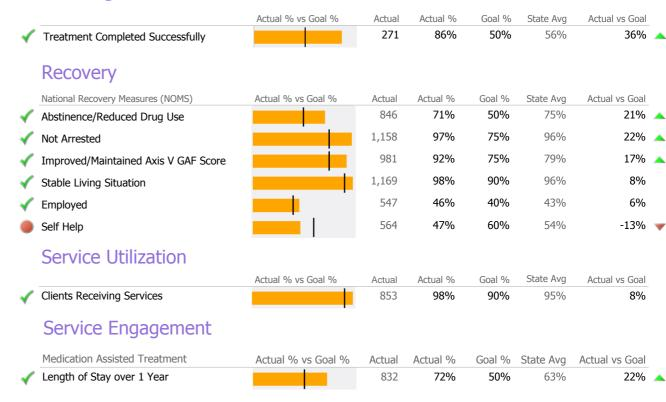
Program Activity

Measure	Actual	1 Yr Ago	Variance %	
Unique Clients	1,159	1,133	2%	
Admits	287	304	-6%	
Discharges	316	267	18%	•
Service Hours	14,456	14,578	-1%	

Data Submission Quality

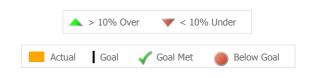


Discharge Outcomes



Data Submitted to DMHAS by Month

	Jul	Aug	Sep	Oct	Nov	Dec	Jan	Feb	Mar	Apr	May	Jun	% Months Submitted
Admissions													100%
Discharges													100%
Services													100%
	1 or m	ore Reco	rds Subr	nitted to	DMHAS								



^{*} State Avg based on 27 Active Methadone Maintenance Programs