#### **Columbus House**

New Haven, CT

Connecticut Dept of Mental Health and Addiction Services
Provider Quality Dashboard

Reporting Period: July 2014 - June 2015 (Data as of Sep 17, 2015)

# **Provider Activity**

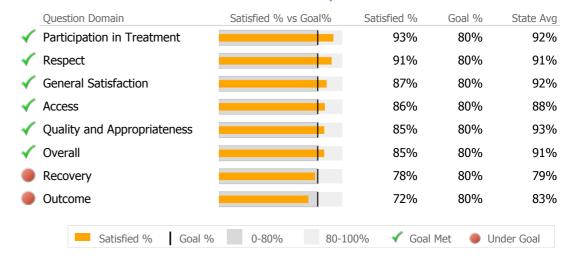




# Clients by Level of Care

Program Type	Level of Care Type	#	%
Addiction			
	Residential Services	312	56.9%
Mental Healt	h		
	Case Management	236	43.1%

# Consumer Satisfaction Survey (Based on 142 FY14 Surveys)



# **Client Demographics**

Age	#	%	State Avg	Gender	#	%	State Avg
18-25	23	5%	<b>▼</b> 16%	Male	247	55%	60%
26-34	53	12%	<b>▼</b> 24%	Female	206	45%	40%
35-44	91	20%	19%				
45-54	172	38%	<b>▲</b> 23%				
55-64	96	21%	14%	Race	#	%	State Avg
65+	19	4%	4%	White/Caucasian	240	53%	▼ 66%
				Black/African American	195	43%	<b>17%</b>
<b>Ethnicity</b>	#	%	State Avg	Other	9	2%	<b>▼</b> 13%
Non-Hispanic	363	80%	75%	Am. Indian/Native Alaskan	5	1%	1%
Hisp-Puerto Rican	66	15%	12%	Multiple Races	3	1%	1%
Unknown	16	4%	6%	Asian	1	0%	1%
Hispanic-Other	7	2%	6%	Hawaiian/Other Pacific Islander	1	0%	0%
				Unknown			3%
Hispanic-Cuban	1	0%	0%				
Hispanic-Mexican	1	0%	1%				
	Unique (	Clients	State Avg	▲ > 10% Over State Avg	▼ > 10% U	Inder St	ate Avg

#### **CABHI - CM Scattered Site Housing**

Columbus House

Mental Health - Case Management - Supportive Housing - Scattered Site

Connecticut Dept of Mental Health and Addiction Services Program Quality Dashboard

Goal %

85%

State Avg

89%

Actual vs Goal

-85% 🔻

Reporting Period: July 2014 - June 2015 (Data as of Sep 17, 2015)

Actual %

N/A

# **Program Activity**

Measure	Actual	1 Yr Ago	Variance %
Unique Clients	0		
Admits	-	-	
Discharges	-	-	
Service Hours	_	_	

## Recovery

National Recovery Measures (NOMS)
Stable Living Situation

#### Service Utilization

	Actual % vs Goal %	Actual	Actual %	Goal %	State Avg	Actual vs Goal
Clients Receiving Services		N/A	N/A	90%	97%	N/A

Actual

N/A

Actual % vs Goal %

# **Data Submission Quality**

Data Entry	Actual	State Avg
Valid NOMS Data	N/A	98%
On-Time Periodic	Actual	State Avg
6 Month Updates	N/A	88%

# Data Submitted to DMHAS by Month

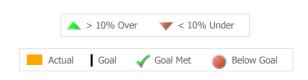
Admissions

Discharges

Oct Nov Dec Jan Feb Mar Apr May Jun % Months Submitted

O%

O%



<sup>\*</sup> State Avg based on 69 Active Supportive Housing – Scattered Site Programs

#### Cedar Hill-CM 901-291

Columbus House

Mental Health - Case Management - Supportive Housing - Development

Connecticut Dept of Mental Health and Addiction Services Program Quality Dashboard

Reporting Period: July 2014 - June 2015 (Data as of Sep 17, 2015)

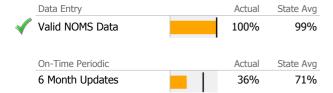
# **Program Activity**

Measure	Actual	1 Yr Ago	Variance %	
Unique Clients	15	18	-17%	•
Admits	-	5	-100%	•
Discharges	1	3	-67%	•
Service Hours	210	330	-36%	•

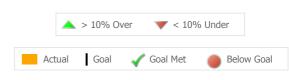
# Recovery



# **Data Submission Quality**







<sup>\*</sup> State Avg based on 54 Active Supportive Housing – Development Programs

#### **Columbus Val Macri Apartments**

Columbus House

Mental Health - Case Management - Supportive Housing - Development

Connecticut Dept of Mental Health and Addiction Services Program Quality Dashboard

Goal %

85%

State Avg

93%

Actual vs Goal

-85% 🔻

Reporting Period: July 2014 - June 2015 (Data as of Sep 17, 2015)

Actual %

N/A

Actual N/A

# **Program Activity**

Measure	Actual	1 Yr Ago	Variance %
Unique Clients	0		
Admits	-	-	
Discharges	-	-	
Service Hours	_	_	

# Recovery

National Recovery Measures (NOMS)  Stable Living Situation

#### Service Utilization

Mar Apr May Jun % Months Submitted

	Actual % vs Goal %	Actual	Actual %	Goal %	State Avg	Actual vs Goal
Clients Receiving Services		N/A	N/A	90%	88%	N/A

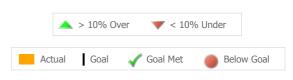
Actual % vs Goal %

# **Data Submission Quality**

Data Entry	Actual	State Avg
Valid NOMS Data	N/A	99%
On-Time Periodic	Actual	State Avg
6 Month Updates	N/A	71%

# Data Submitted to DMHAS by Month

Admissions	0%
Discharges	0%



<sup>\*</sup> State Avg based on 54 Active Supportive Housing – Development Programs

#### **FUSE - Waterbury Site**

Columbus House

Mental Health - Case Management - Supportive Housing - Scattered Site

Connecticut Dept of Mental Health and Addiction Services
Program Quality Dashboard

Reporting Period: July 2014 - June 2015 (Data as of Sep 17, 2015)

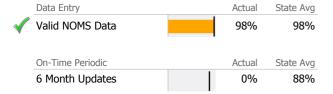
# **Program Activity**

Measure	Actual	1 Yr Ago	Variance %	
Unique Clients	6	10	-40%	$\blacksquare$
Admits	-	1	-100%	•
Discharges	1	4	-75%	•
Service Hours	103	236	-57%	•

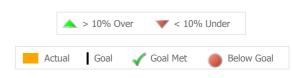
# Recovery

	National Recovery Measures (NOMS)	Actual % vs Goal %	Actual	Actual %	Goal %	State Avg	Actual vs Goal
	Stable Living Situation		5	83%	85%	89%	-2%
	Service Utilization						
		Actual % vs Goal %	Actual	Actual %	Goal %	State Avg	Actual vs Goal
<b>/</b>	Clients Receiving Services		5	100%	90%	97%	10%

# **Data Submission Quality**







<sup>\*</sup> State Avg based on 69 Active Supportive Housing – Scattered Site Programs

#### **FUSE 901557**

Columbus House

Mental Health - Case Management - Supportive Housing - Scattered Site

# Connecticut Dept of Mental Health and Addiction Services Program Quality Dashboard

Reporting Period: July 2014 - June 2015 (Data as of Sep 17, 2015)

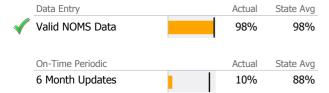
# **Program Activity**

Measure	Actual	1 Yr Ago	Variance %	
Unique Clients	24	23	4%	
Admits	4	9	-56%	•
Discharges	3	3	0%	
Service Hours	563	780	-28%	•

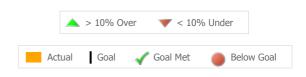
# Recovery

National Recovery Measures (NOMS)	Actual % vs Goal %	Actual	Actual %	Goal %	State Avg	Actual vs Goal
Stable Living Situation		18	75%	85%	89%	-10%
Service Utilization						
	Actual % vs Goal %	Actual	Actual %	Goal %	State Avg	Actual vs Goal
Clients Receiving Services		21	100%	90%	97%	10%

# **Data Submission Quality**







<sup>\*</sup> State Avg based on 69 Active Supportive Housing – Scattered Site Programs

## Hamden NxtStp,SuppHsg 901-551

Columbus House

Mental Health - Case Management - Supportive Housing - Scattered Site

Connecticut Dept of Mental Health and Addiction Services Program Quality Dashboard

Reporting Period: July 2014 - June 2015 (Data as of Sep 17, 2015)

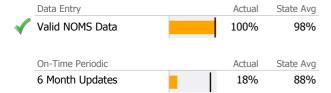
# **Program Activity**

Measure	Actual	1 Yr Ago	Variance %	
Unique Clients	23	31	-26%	•
Admits	1	6	-83%	•
Discharges	1	9	-89%	•
Service Hours	553	659	-16%	•

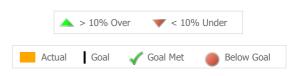
# Recovery



# **Data Submission Quality**







<sup>\*</sup> State Avg based on 69 Active Supportive Housing – Scattered Site Programs

#### LegionWoodsNxtStp,SuppHs901552

Columbus House

Mental Health - Case Management - Supportive Housing - Development

Connecticut Dept of Mental Health and Addiction Services Program Quality Dashboard

Reporting Period: July 2014 - June 2015 (Data as of Sep 17, 2015)

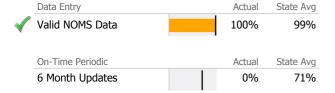
# **Program Activity**

Measure	Actual	1 Yr Ago	Variance %	
Unique Clients	9	10	-10%	
Admits	1	1	0%	
Discharges	-	2	-100%	•
Service Hours	239	228	5%	


# Recovery



# **Data Submission Quality**







<sup>\*</sup> State Avg based on 54 Active Supportive Housing – Development Programs

## New Beginnings-CM-1stInit.373X

Columbus House

Mental Health - Case Management - Standard Case Management

Connecticut Dept of Mental Health and Addiction Services Program Quality Dashboard

Reporting Period: July 2014 - June 2015 (Data as of Sep 17, 2015)

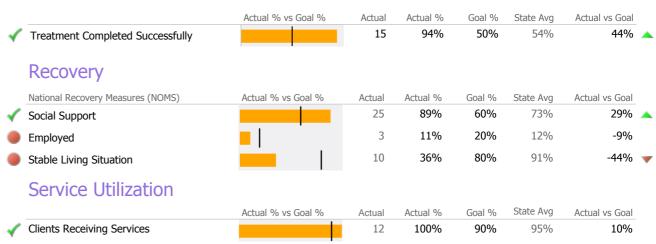
# **Program Activity**

Measure	Actual	1 Yr Ago	Variance %	
Unique Clients	28	28	0%	
Admits	18	19	-5%	
Discharges	16	19	-16%	•
Service Hours	379	465	-19%	•

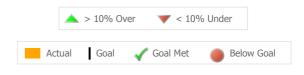
# **Data Submission Quality**

Data Entry	Actual	State Avg
Valid NOMS Data	100%	97%
On-Time Periodic	Actual	State Avg
6 Month Updates	0%	72%

# **Discharge Outcomes**



		Jul	Aug	Sep	Oct	Nov	Dec	Jan	Feb	Mar	Apr	May	Jun	% Months Submitted
Admissions	5													83%
Discharges	5													58%
Services														92%
	1	or mo	re Recor	rds Subm	nitted to	DMHAS								



<sup>\*</sup> State Avg based on 30 Active Standard Case Management Programs

# Outrch&EngagementHmOutr901299

Columbus House

Mental Health - Case Management - Outreach & Engagement

Connecticut Dept of Mental Health and Addiction Services Program Quality Dashboard

Reporting Period: July 2014 - June 2015 (Data as of Sep 17, 2015)

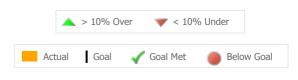
# **Program Activity**

Measure	Actual	1 Yr Ago	Variance %	
Unique Clients	17	34	-50%	•
Admits	4	16	-75%	•
Discharges	16	21	-24%	•
Service Hours	85	796	-89%	•

# Service Engagement







<sup>\*</sup> State Avg based on 38 Active Outreach & Engagement Programs

## **Rapid Re-Housing Program - 555**

Columbus House

Mental Health - Case Management - Supportive Housing - Scattered Site

Connecticut Dept of Mental Health and Addiction Services Program Quality Dashboard

Reporting Period: July 2014 - June 2015 (Data as of Sep 17, 2015)

# Program Activity Recovery

Measure	Actual	1 Yr Ago	Variance %
Unique Clients	0		
Admits	-	-	
Discharges	-	-	
Service Hours	_	_	

Recovery
National Recovery Measures (NOMS)
Stable Living Situation



# Service Utilization

	Actual % vs Goal %	Actual	Actual %	Goal %	State Avg	Actual vs Goal
Clients Receiving Services		N/A	N/A	90%	97%	N/A

# **Data Submission Quality**

Data Entry	Actual	State Avg
Valid NOMS Data	N/A	98%
On-Time Periodic	Actual	State Avg
6 Month Updates	N/A	88%

Data Submitted to DMHAS by Month

Jul Aug Sep Oct Nov Dec Jan Feb Mar Apr May Jun % Months Submitted

Admissions 0% Discharges 0%



<sup>\*</sup> State Avg based on 69 Active Supportive Housing – Scattered Site Programs

## **Rapid Rehousing Middlesex County**

Columbus House

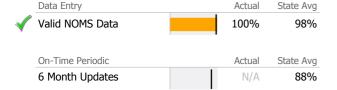
Mental Health - Case Management - Supportive Housing - Scattered Site

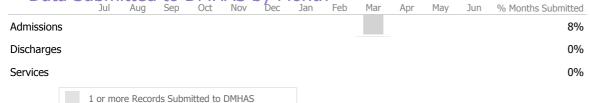
Connecticut Dept of Mental Health and Addiction Services Program Quality Dashboard

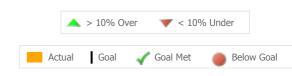
Reporting Period: July 2014 - June 2015 (Data as of Sep 17, 2015)

#### **Program Activity** Recovery National Recovery Measures (NOMS) Actual % vs Goal % Actual % Goal % State Avg Actual vs Goal Actual Measure 1 Yr Ago Variance % Actual 0 0% 85% 89% -85% 🔻 Stable Living Situation Unique Clients Admits Service Utilization Discharges State Avg Actual % vs Goal % Actual Actual % Goal % Actual vs Goal Clients Receiving Services 100% 90% 97% 10% Service Hours

# **Data Submission Quality**







<sup>\*</sup> State Avg based on 69 Active Supportive Housing – Scattered Site Programs

# **Recovery House 901295**

Columbus House

Addiction - Residential Services - Recovery House

# Connecticut Dept of Mental Health and Addiction Services Program Quality Dashboard

Reporting Period: July 2014 - June 2015 (Data as of Sep 17, 2015)

# **Program Activity**

Measure	Actual	1 Yr Ago	Variance %	
Unique Clients	38	68	-44%	$\blacksquare$
Admits	32	60	-47%	•
Discharges	39	61	-36%	•
Bed Days	1,676	2,242	-25%	•

	Jul	Aug	Sep	Oct	Nov	Dec	Jan	Feb	Mar	Apr	May	Jun	% Months Submitted
Admissions													58%
Discharges													75%
	1 or m	ore Recor	ds Subi	mitted to	DMHAS	;							



<sup>\*</sup> State Avg based on 14 Active Recovery House Programs

#### **SAMSHA Apartments**

Columbus House

Mental Health - Case Management - Supportive Housing - Scattered Site

Connecticut Dept of Mental Health and Addiction Services Program Quality Dashboard

Goal %

85%

State Avg

89%

Actual vs Goal

-85% 🔻

Reporting Period: July 2014 - June 2015 (Data as of Sep 17, 2015)

Actual %

N/A

Actual N/A

# **Program Activity**

Measure	Actual	1 Yr Ago	Variance %
Unique Clients	0		
Admits	-	-	
Discharges	-	-	
Sarvica Hours	_	_	

# Recovery

National Recovery Measures (NOMS)	Actual % vs Goal %
Stable Living Situation	

## Service Utilization

Mar Apr May Jun % Months Submitted

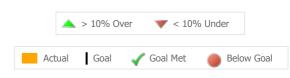
	Actual % vs Goal %	Actual	Actual %	Goal %	State Avg	Actual vs Goal
Clients Receiving Services		N/A	N/A	90%	97%	N/A

# **Data Submission Quality**

Data Entry	Actual	State Avg
Valid NOMS Data	N/A	98%
On-Time Periodic	Actual	State Avg
6 Month Updates	N/A	88%

# Data Submitted to DMHAS by Month

Admissions	0%
Discharges	0%



<sup>\*</sup> State Avg based on 69 Active Supportive Housing – Scattered Site Programs

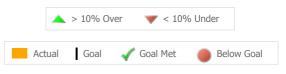
# Connecticut Dept of Mental Health and Addiction Services Program Quality Dashboard

Reporting Period: July 2014 - June 2015 (Data as of Sep 17, 2015)

# **Program Activity**

Measure	Actual	1 Yr Ago	Variance %	
Unique Clients	277	474	-42%	•
Admits	229	431	-47%	•
Discharges	238	459	-48%	•
Bed Days	19,749	24,520	-19%	•

	Jul	Aug	Sep	Oct	Nov	Dec	Jan	Feb	Mar	Apr	May	Jun	% Months Submitted
Admissions													58%
Discharges													58%
	1 or m	ore Recor	ds Subr	mitted to	DMHAS								



<sup>\*</sup> State Avg based on 7 Active Shelter Programs

#### **Shelter Case Management901-290**

Columbus House

Mental Health - Case Management - Outreach & Engagement

Connecticut Dept of Mental Health and Addiction Services
Program Quality Dashboard

Reporting Period: July 2014 - June 2015 (Data as of Sep 17, 2015)

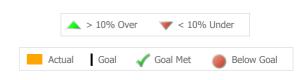
# **Program Activity**

Measure	Actual	1 Yr Ago	Variance %	
Unique Clients	64	100	-36%	•
Admits	40	77	-48%	•
Discharges	43	75	-43%	•
Bed Days	7,746	9,065	-15%	•

# Service Engagement



		Jul	Aug	Sep	Oct	Nov	Dec	Jan	Feb	Mar	Apr	May	Jun	% Months Submitted
Admissions	5													83%
Discharges	5													83%
		1 or m	ore Reco	rds Subr	nitted to	DMHAS								



<sup>\*</sup> State Avg based on 38 Active Outreach & Engagement Programs

#### Sojourner's Place-SHP 901-264

Columbus House

Mental Health - Case Management - Supportive Housing - Development

Connecticut Dept of Mental Health and Addiction Services Program Quality Dashboard

Goal %

State Avg

Actual vs Goal

Reporting Period: July 2014 - June 2015 (Data as of Sep 17, 2015)

Actual %

Actual

# **Program Activity**

Measure	Actual	1 Yr Ago	Variance %	
Unique Clients	14	18	-22%	•
Admits	2	6	-67%	•
Discharges	2	6	-67%	•
Service Hours	272	322	-16%	•

# Recovery

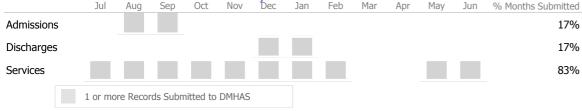
National Recovery Measures (NOMS)

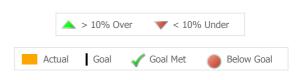
$\checkmark$	Stable Living Situation		14	100%	85%	93%	15%
	Service Utilization						
		Actual % vs Goal %	Actual	Actual %	Goal %	State Avg	Actual vs Goal
1	Clients Receiving Services		12	100%	90%	88%	10%

Actual % vs Goal %

# **Data Submission Quality**

	6 Month Updates	0%	71%
	On-Time Periodic	Actual	State Avg
<b>1</b>	Valid NOMS Data	100%	99%
	Data Entry	Actual	State Avg





<sup>\*</sup> State Avg based on 54 Active Supportive Housing – Development Programs

## **Transportation 901730**

Columbus House

Addiction - Recovery Support - Transportation

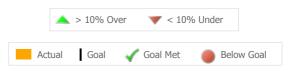
Connecticut Dept of Mental Health and Addiction Services Program Quality Dashboard

Reporting Period: July 2014 - June 2015 (Data as of Sep 17, 2015)

# **Program Activity**

Measure	Actual	1 Yr Ago	Variance %
Unique Clients	0		
Admits	-	-	
Discharges	-	-	

Data Submitted to DMHAS by Month
Jul Aug Sep Oct Nov Dec Jan Feb



<sup>\*</sup> State Avg based on 1 Active Transportation Programs

#### **Urban Initiative-HmOutr901-322**

Columbus House

Mental Health - Case Management - Outreach & Engagement

Connecticut Dept of Mental Health and Addiction Services Program Quality Dashboard

Reporting Period: July 2014 - June 2015 (Data as of Sep 17, 2015)

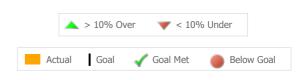
# **Program Activity**

Measure	Actual	1 Yr Ago	Variance %	
Unique Clients	33	38	-13%	$\blacksquare$
Admits	9	20	-55%	•
Discharges	16	14	14%	•
Service Hours	498	1,017	-51%	•

# Service Engagement



		Jul	Aug	Sep	Oct	Nov	Dec	Jan	Feb	Mar	Apr	May	Jun	% Months Submitt	ted
Admission	S													50	%
Discharge	S													17	′%
Services														92	!%
	1	or mo	re Recor	ds Subm	nitted to	DMHAS									



<sup>\*</sup> State Avg based on 38 Active Outreach & Engagement Programs

#### Whalley Terr.PILOTS Dev.901554

Columbus House

Mental Health - Case Management - Supportive Housing - Development

Connecticut Dept of Mental Health and Addiction Services Program Quality Dashboard

Goal %

90%

State Avg

88%

Actual vs Goal

10%

Reporting Period: July 2014 - June 2015 (Data as of Sep 17, 2015)

# **Program Activity**

Measure	Actual	1 Yr Ago	Variance %	
Unique Clients	7	7	0%	
Admits	-	1	-100%	•
Discharges	1	-		
Service Hours	174	145	20%	•

# Recovery

Clients Receiving Services



Actual

6

Actual %

100%

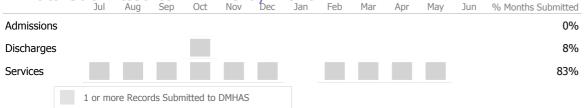
Actual % vs Goal %

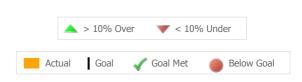
# **Data Submission Quality**

	Data Entry	Actual	State Avg
<b>\</b>	Valid NOMS Data	100%	99%
	On-Time Periodic	Actual	State Avg
	6 Month Updates	0%	71%

## Data Fata.







<sup>\*</sup> State Avg based on 54 Active Supportive Housing – Development Programs