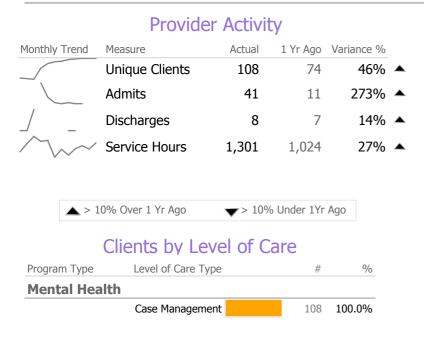
Central CT Coast YMCA

New Haven, CT

Reporting Period: July 2014 - June 2015 (Data as of Sep 17, 2015)





Client Demographics

Age 18-25 | | 26-34 | | 35-44 | | 45-54 | 55-64 | 65+ |

Ethnicity Non-Hispanic Hisp-Puerto Rican Hispanic-Other Unknown Hispanic-Cuban Hispanic-Mexican

	#	%	St	ate Avg	Gender		#	%	Sta	te Avg
	3	3%	▼	16%	Male		72	67%		60%
	12	11%	\mathbf{v}	24%	Female		36	33%		40%
	13	12%		19%						
	40	37%	۸	23%						
	31	29%		14%	Race		#	%	Sta	te Avg
	9	8%		4%	White/Caucasian		47	44%	\mathbf{v}	66%
					Black/African American		42	39%		17%
	#	%	Stat	te Avg	Other		17	16%		13%
	69	64%	▼	75%	Unknown		2	2%		3%
•	25	23%		12%	Am. Indian/Native Alaskan					1%
	9	8%		6%	Asian					1%
	5	5%		6%	Multiple Races					1%
	5	570			Hawaiian/Other Pacific Islander					0%
				0%						
				1%						
	Unique C	lients	St	ate Avg	> 10% Over State Avg	▼ :	> 10% U	nder St	ate A	vg

Crescent Apts. -290

Central CT Coast YMCA Mental Health - Case Management - Supportive Housing – Development Connecticut Dept of Mental Health and Addiction Services

Program Quality Dashboard

Reporting Period: July 2014 - June 2015 (Data as of Sep 17, 2015)

Program Activity

Measure	Actual	1 Yr Ago	Variance %	
Unique Clients	21	22	-5%	
Admits	-	4	-100%	▼
Discharges	1	1	0%	
Service Hours	271	309	-12%	•

Recovery National Recovery Measures (NOMS) Actual % vs Goal % Actual Actual % Goal % State Avg Actual vs Goal 21 100% 85% 93% 15% 🔺 Stable Living Situation Service Utilization Actual % vs Goal % Actual % Goal % State Avg Actual vs Goal Actual **Clients Receiving Services** 20 100% 90% 88% 10%

Data Submission Quality

	Data Entry	Actual	State Avg
\checkmark	Valid NOMS Data	100%	99%
	On-Time Periodic	Actual	State Avg
	6 Month Updates	0%	71%

Data Submitted to DMHAS by Month



	> 10% 0	ver 🛛 🔻 < 10%	6 Under
Actual	Goal	🖌 Goal Met	Below Goal

Fairfield Apts. - 291

Central CT Coast YMCA Mental Health - Case Management - Supportive Housing – Development Connecticut Dept of Mental Health and Addiction Services

Program Quality Dashboard

Reporting Period: July 2014 - June 2015 (Data as of Sep 17, 2015)

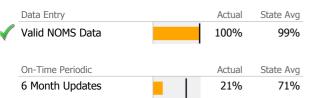
Program Activity

Measure	Actual	1 Yr Ago	Variance %
Unique Clients	20	23	-13% 🔻
Admits	1	4	-75% 🔻
Discharges	1	4	-75% 🔻
Service Hours	200	233	-14% 🔻

Recovery

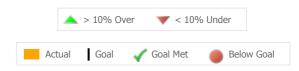
	/						
	National Recovery Measures (NOMS)	Actual % vs Goal %	Actual	Actual %	Goal %	State Avg	Actual vs Goal
\checkmark	Stable Living Situation		18	90%	85%	93%	5%
	Service Utilization						
		Actual % vs Goal %	Actual	Actual %	Goal %	State Avg	Actual vs Goal
\checkmark	Clients Receiving Services		19	100%	90%	88%	10%

Data Submission Quality



Data Submitted to DMHAS by Month





Franklin Apartments 128292

Central CT Coast YMCA Mental Health - Case Management - Supportive Housing – Development Connecticut Dept of Mental Health and Addiction Services

Program Quality Dashboard

Reporting Period: July 2014 - June 2015 (Data as of Sep 17, 2015)

Program Activity

Measure	Actual	1 Yr Ago	Variance %	
Unique Clients	29	26	12%	
Admits	5	3	67%	
Discharges	6	2	200%	
Service Hours	619	481	29%	

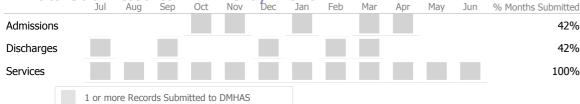
Recovery

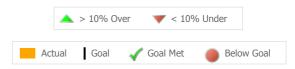
	· ·						
	National Recovery Measures (NOMS)	Actual % vs Goal %	Actual	Actual %	Goal %	State Avg	Actual vs Goal
V	Stable Living Situation		27	93%	85%	93%	8%
	Service Utilization						
		Actual % vs Goal %	Actual	Actual %	Goal %	State Avg	Actual vs Goal
\checkmark	Clients Receiving Services		23	100%	90%	88%	10%

Data Submission Quality



Data Submitted to DMHAS by Month





Harrison Apartments

Central CT Coast YMCA Mental Health - Case Management - Supportive Housing – Development Connecticut Dept of Mental Health and Addiction Services

Program Quality Dashboard

Reporting Period: July 2014 - June 2015 (Data as of Sep 17, 2015)


Program Activity

Measure	Actual	1 Yr Ago	Variance %	
Unique Clients	25	3	733% 🔺	
Admits	22	-		
Discharges	-	-		
Service Hours	41	-		

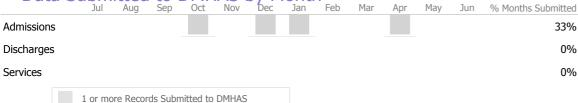
Recovery

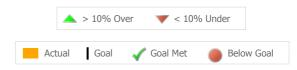
	National Recovery Measures (NOMS)	Actual % vs Goal %	Actual	Actual %	Goal %	State Avg	Actual vs Goal	
\checkmark	Stable Living Situation		22	88%	85%	93%	3%	
	Service Utilization							
		Actual % vs Goal %	Actual	Actual %	Goal %	State Avg	Actual vs Goal	
	Clients Receiving Services		10	40%	90%	88%	-50%	-

Data Submission Quality



Data Submitted to DMHAS by Month





SAMSHA Apartments

Central CT Coast YMCA Mental Health - Case Management - Supportive Housing – Scattered Site Connecticut Dept of Mental Health and Addiction Services

Program Quality Dashboard

Reporting Period: July 2014 - June 2015 (Data as of Sep 17, 2015)


Program Activity

Measure	Actual	1 Yr Ago	Variance %
Unique Clients	13		
Admits	13	-	
Discharges	-	-	
Service Hours	169	-	

Recovery

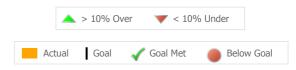
	National Recovery Measures (NOMS)	Actual % vs Goal %	Actual	Actual %	Goal %	State Avg	Actual vs Goal	
	Stable Living Situation		3	23%	85%	89%	-62%	-
	Service Utilization							
		Actual % vs Goal %	Actual	Actual %	Goal %	State Avg	Actual vs Goal	
\checkmark	Clients Receiving Services		13	100%	90%	97%	10%	

Data Submission Quality



Data Submitted to DMHAS by Month





* State Avg based on 69 Active Supportive Housing – Scattered Site Programs