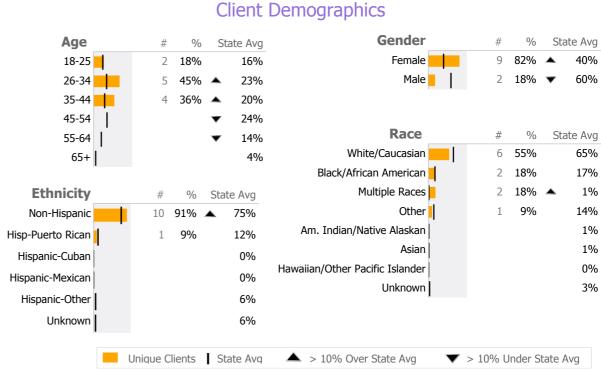
Thames River Community Services

Norwich, CT

Connecticut Dept of Mental Health and Addiction Services
Provider Quality Dashboard

Reporting Period: July 2013 - June 2014 (Data as of Sep 16, 2014)

Provider Activity 1 Yr Ago Variance % Monthly Trend Measure Actual **Unique Clients** 11 12 -8% 2 Admits 4 -50% ▼ 3 0% Discharges 3 Service Hours 361 -38% ▼ 577 ▲ > 10% Over 1 Yr Ago > 10% Under 1Yr Ago Clients by Level of Care Program Type Level of Care Type # % **Mental Health** Case Management 11 100.0%



Survey Data Not Available

Next Step Scattered Site Program

Thames River Community Services

Mental Health - Case Management - Supportive Housing - Scattered Site

Connecticut Dept of Mental Health and Addiction Services Program Quality Dashboard

Reporting Period: July 2013 - June 2014 (Data as of Sep 16, 2014)

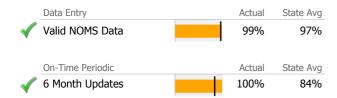
Program Activity

Measure	Actual	1 Yr Ago	Variance %	
Unique Clients	11	12	-8%	
Admits	2	4	-50%	•
Discharges	3	3	0%	
Service Hours	361	577	-38%	•

Recovery

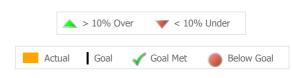


Data Submission Quality



Data Submitted to DMHAS by Month





^{*} State Avg based on 67 Active Supportive Housing – Scattered Site Programs