Supportive Environmental Living Facility Inc-SELF

Waterbury, CT

Connecticut Dept of Mental Health and Addiction Services
Provider Quality Dashboard

Reporting Period: July 2013 - June 2014 (Data as of Sep 16, 2014)

Provider Activity



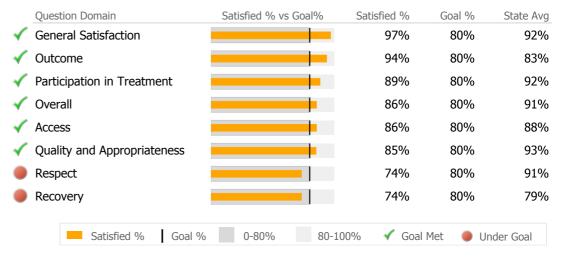


Clients by Level of Care

Program Type	Level of Care Type	#	%
Mental Health			
	Residential Services	60	100.0%

Consumer Satisfaction Survey

(Based on 35 FY13 Surveys)



Client Demographics

Age	#	%	Sta	ate Avg	Gender	#	%	State Avg
18-25	2	3%	•	16%	Male	36	60%	60%
26-34	7	12%	•	23%	Female 🔀	24	40%	40%
35-44	10	17%		20%				
45-54	23	38%	_	24%				
55-64	10	17%		14%	Race	#	%	State Avg
65+	8	13%		4%	White/Caucasian	42	70%	65%
					Black/African American	15	25%	17%
Ethnicity	#	%	State	e Avg	Other	2	3%	▼ 14%
Non-Hispanic	56	93%	_	75%	Am. Indian/Native Alaskan	1	2%	1%
Hisp-Puerto Rican	2	3%		12%	Asian			1%
Hispanic-Other	1	2%		6%	Multiple Races			1%
Unknown	1	2%		6%	Hawaiian/Other Pacific Islander			0%
·	_	270			Unknown			3%
Hispanic-Cuban				0%				
Hispanic-Mexican				0%				
	Unique (Clients	Sta	ite Avg	▲ > 10% Over State Avg	> 10% \	Inder St	cate Avg

19 Fourth St.ResSup 518-260

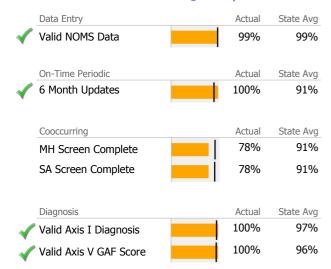
Supportive Environmental Living Facility Inc-SELF Mental Health - Residential Services - Residential Support Connecticut Dept of Mental Health and Addiction Services Program Quality Dashboard

Reporting Period: July 2013 - June 2014 (Data as of Sep 16, 2014)

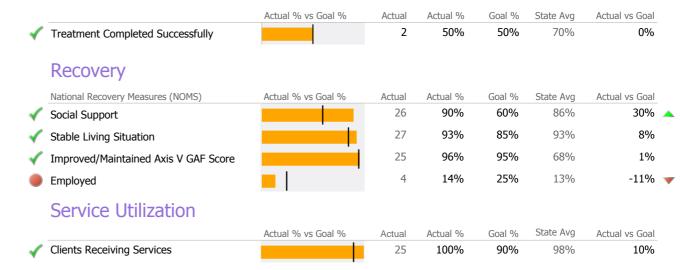
Program Activity

Measure	Actual	1 Yr Ago	Variance %	
Unique Clients	29	28	4%	
Admits	6	6	0%	
Discharges	4	5	-20%	•
Service Hours	2,128	2,087	2%	

Data Submission Quality

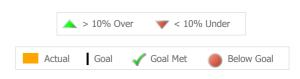


Discharge Outcomes



Data Submitted to DMHAS by Month





^{*} State Avg based on 52 Active Residential Support Programs

19 Fourth St. SupRes 518-251

Supportive Environmental Living Facility Inc-SELF

Montal Health - Pacidential Services - Supervised An

Mental Health - Residential Services - Supervised Apartments

Connecticut Dept of Mental Health and Addiction Services Program Quality Dashboard

Goal %

State Avg

Actual vs Goal

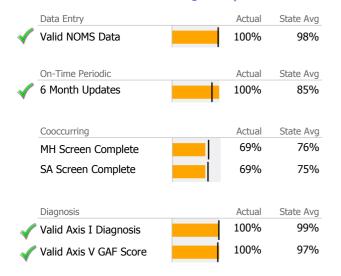
Reporting Period: July 2013 - June 2014 (Data as of Sep 16, 2014)

Actual %

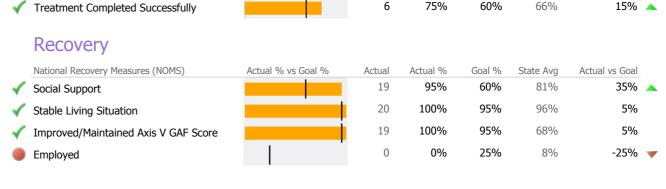
Program Activity

Measure	Actual	1 Yr Ago	Variance %	
Unique Clients	19	15	27%	•
Admits	8	4	100%	•
Discharges	8	3	167%	•
Bed Days	4,569	4,577	0%	

Data Submission Quality



Discharge Outcomes

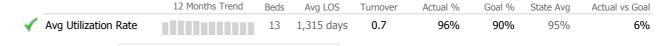


Actual

Actual % vs Goal %

Bed Utilization

< 90%

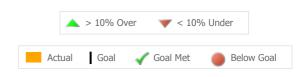


>110%

90-110%

Data Submitted to DMHAS by Month





^{*} State Avg based on 72 Active Supervised Apartments Programs

47 PierpontStGeriSupRes518-252

Supportive Environmental Living Facility Inc-SELF

Mental Health - Residential Services - Supervised Apartments

Connecticut Dept of Mental Health and Addiction Services Program Quality Dashboard

Goal %

State Avg

Actual vs Goal

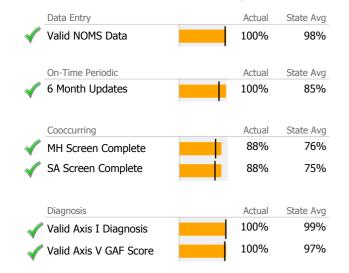
Reporting Period: July 2013 - June 2014 (Data as of Sep 16, 2014)

Actual %

Program Activity

Measure	Actual	1 Yr Ago	Variance %	
Unique Clients	15	14	7%	
Admits	3	2	50%	•
Discharges	3	2	50%	•
Bed Days	4,256	4,315	-1%	

Data Submission Quality



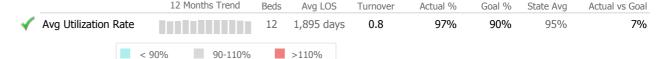
Discharge Outcomes



Actual


Actual % vs Goal %

Bed Utilization



Data Submitted to DMHAS by Month





^{*} State Avg based on 72 Active Supervised Apartments Programs