St. Vincent DePaul Place Middletown Inc.


Middletown, CT

Connecticut Dept of Mental Health and Addiction Services
Provider Quality Dashboard

Reporting Period: July 2013 - June 2014 (Data as of Sep 16, 2014)

Provider Activity

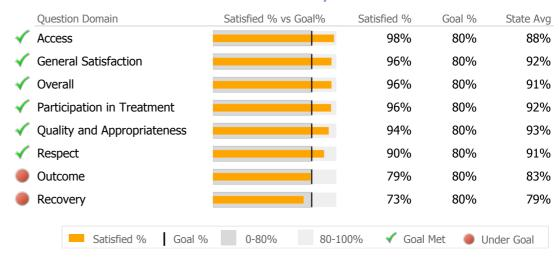




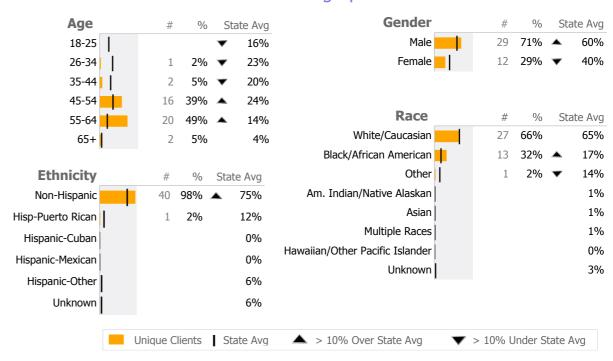
Clients by Level of Care

Program Type	Level of Care Type	#	%
Mental Health			
	Case Management	41	100.0%

Consumer Satisfaction Survey (Based on 50 FY13 Surveys)



Client Demographics



Liberty Commons 314290

Measure

Admits

Discharges

Service Hours

St. Vincent DePaul Place Middletown Inc.

Mental Health - Case Management - Supportive Housing - Development

2

1,828

Connecticut Dept of Mental Health and Addiction Services Program Quality Dashboard

Goal %

90%

State Avg

92%

15%

Actual vs Goal

10%

Reporting Period: July 2013 - June 2014 (Data as of Sep 16, 2014)

Actual %

100%

Actual

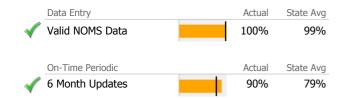
21

Actual % vs Goal %

Program Activity Recovery National Recovery Measures (NOMS) Actual % Actual % vs Goal % Goal % State Avg Actual vs Goal Actual Variance % Actual 1 Yr Ago 22 100% 85% 90% Stable Living Situation 22 22 0% Unique Clients 2 Service Utilization

Clients Receiving Services

Data Submission Quality



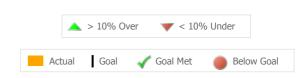
1,929





-50% 🔻

6%



^{*} State Avg based on 53 Active Supportive Housing - Development Programs

Next Step Supportive Hsg314551

St. Vincent DePaul Place Middletown Inc.

Mental Health - Case Management - Supportive Housing - Scattered Site

Connecticut Dept of Mental Health and Addiction Services
Program Quality Dashboard

Reporting Period: July 2013 - June 2014 (Data as of Sep 16, 2014)

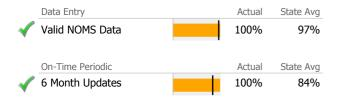
Program Activity

Measure	Actual	1 Yr Ago	Variance %	
Unique Clients	19	21	-10%	
Admits	-	5	-100%	•
Discharges	-	2	-100%	•
Service Hours	2,195	2,767	-21%	•

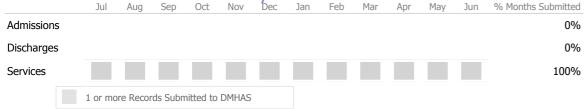
Recovery

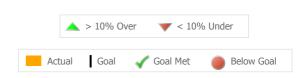


Data Submission Quality



Data Submitted to DMHAS by Month





^{*} State Avg based on 67 Active Supportive Housing – Scattered Site Programs