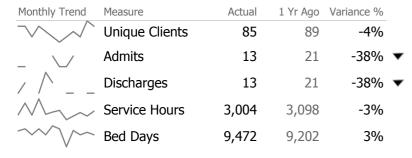
#### St. Vincent DePaul Mission of Waterbury Inc.

Waterbury, CT

Connecticut Dept of Mental Health and Addiction Services
Provider Quality Dashboard

Reporting Period: July 2013 - June 2014 (Data as of Sep 16, 2014)

# **Provider Activity**





### Clients by Level of Care

Program Type	Level of Care Type	#	%
Mental Health	า		
	Residential Services	71	83.5%
	Case Management	14	16.5%

### Consumer Satisfaction Survey (Ba

(Based on 68 FY13 Surveys)

Question Domain	Satisfied % vs Goal%	Satisfied %	Goal %	State Avg
✓ General Satisfaction		94%	80%	92%
✓ Overall		94%	80%	91%
<ul><li>Quality and Appropriateness</li></ul>		93%	80%	93%
✓ Access		93%	80%	88%
<ul> <li>Participation in Treatment</li> </ul>		91%	80%	92%
✓ Respect		91%	80%	91%
✓ Recovery		84%	80%	79%
✓ Outcome		83%	80%	83%
Satisfied % Goal %	0-80% 80-10	00% <b>✓</b> Goal	Met 🔵 Ur	nder Goal

### **Client Demographics**

Age	#	%	St	tate Avg	Gender	#	%	State Avg
18-25	7	8%		16%	Male	55	65%	60%
26-34	15	18%		23%	Female 🔀	30	35%	40%
35-44	11	13%		20%				
45-54	27	32%		24%				
55-64	21	25%	_	14%	Race	#	%	State Avg
65+	4	5%		4%	White/Caucasian	48	56%	65%
					Black/African American	27	32%	<b>17%</b>
<b>Ethnicity</b>	#	%	Sta	te Avg	Other <mark> </mark>	10	12%	14%
Non-Hispanic	73	86%	_	75%	Am. Indian/Native Alaskan			1%
Hisp-Puerto Rican	9	11%		12%	Asian			1%
Hispanic-Other	3	4%		6%	Multiple Races			1%
Hispanic-Cuban				0%	Hawaiian/Other Pacific Islander			0%
·					Unknown			3%
Hispanic-Mexican				0%				
Unknown				6%				
	Unique C	lients	St	ate Avg	▲ > 10% Over State Avg	> 10% (	Jnder S	tate Avg

#### Casa De Rosa 519240

St. Vincent DePaul Mission of Waterbury Inc.

Mental Health - Residential Services - Group Home

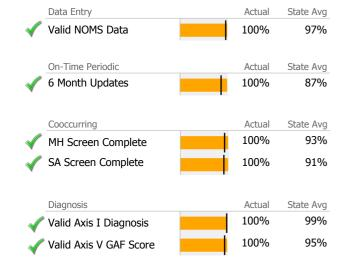
Connecticut Dept of Mental Health and Addiction Services Program Quality Dashboard

Reporting Period: July 2013 - June 2014 (Data as of Sep 16, 2014)

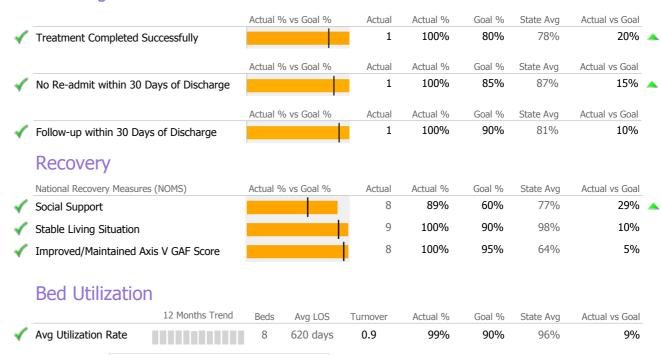
# **Program Activity**

Measure	Actual	1 Yr Ago	Variance %	
Unique Clients	9	15	-40%	•
Admits	2	7	-71%	•
Discharges	1	8	-88%	•
Bed Days	2,904	2,668	9%	

# **Data Submission Quality**



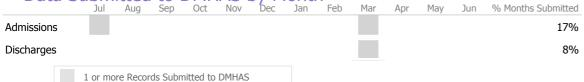
### **Discharge Outcomes**

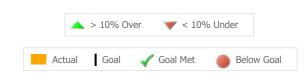


90-110%

< 90%

>110%





<sup>\*</sup> State Avg based on 25 Active Group Home Programs

#### **Cornerstone 519250**

St. Vincent DePaul Mission of Waterbury Inc.

Mental Health - Residential Services - Supervised Apartments

### Connecticut Dept of Mental Health and Addiction Services Program Quality Dashboard

Goal %

State Avg

Actual vs Goal

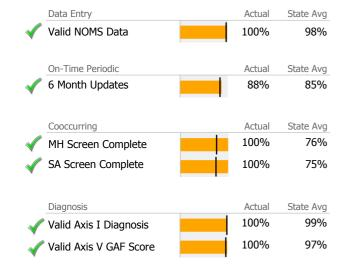
Reporting Period: July 2013 - June 2014 (Data as of Sep 16, 2014)

Actual %

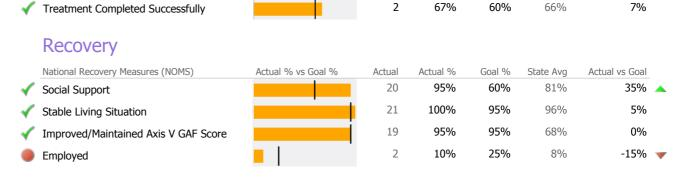
# **Program Activity**

Measure	Actual	1 Yr Ago	Variance %	
Unique Clients	21	24	-13%	•
Admits	3	7	-57%	•
Discharges	3	6	-50%	•
Bed Days	6,568	6,534	1%	

# **Data Submission Quality**



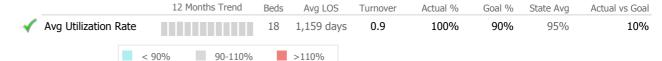
#### **Discharge Outcomes**

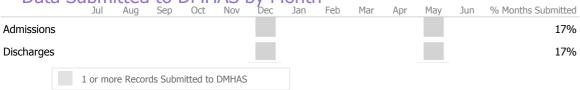


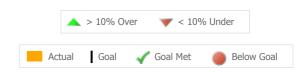
Actual

Actual % vs Goal %

#### **Bed Utilization**







<sup>\*</sup> State Avg based on 72 Active Supervised Apartments Programs

#### **Society of Support 519551**

St. Vincent DePaul Mission of Waterbury Inc.

Mental Health - Case Management - Supportive Housing - Scattered Site

Connecticut Dept of Mental Health and Addiction Services Program Quality Dashboard

Goal %

State Avg

Actual vs Goal

Reporting Period: July 2013 - June 2014 (Data as of Sep 16, 2014)

Actual %

# **Program Activity**

Measure	Actual	1 Yr Ago	Variance %	
Unique Clients	14	13	8%	
Admits	3	2	50%	•
Discharges	4	2	100%	•
Service Hours	727	590	23%	•

### Recovery

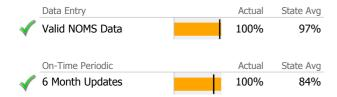
National Recovery Measures (NOMS)

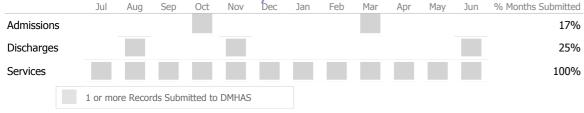
		/ localai /0 /0 00 ali /0	, , , , , , , , , , , , , , , , , , , ,	7100001 70	0001 70	0 0000 7 11 9	7100001 10 0001
<b>√</b>	Stable Living Situation		13	93%	85%	89%	8%
	Service Utilization						
		Actual % vs Goal %	Actual	Actual %	Goal %	State Avg	Actual vs Goal
<b>√</b>	Clients Receiving Services		10	100%	90%	93%	10%

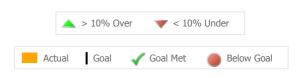
Actual

Actual % vs Goal %

### **Data Submission Quality**







<sup>\*</sup> State Avg based on 67 Active Supportive Housing – Scattered Site Programs

#### **Steppingstone 519-260**

St. Vincent DePaul Mission of Waterbury Inc.

Mental Health - Residential Services - Residential Support

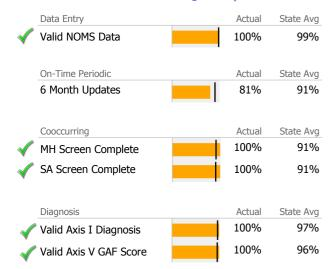
### Connecticut Dept of Mental Health and Addiction Services Program Quality Dashboard

Reporting Period: July 2013 - June 2014 (Data as of Sep 16, 2014)

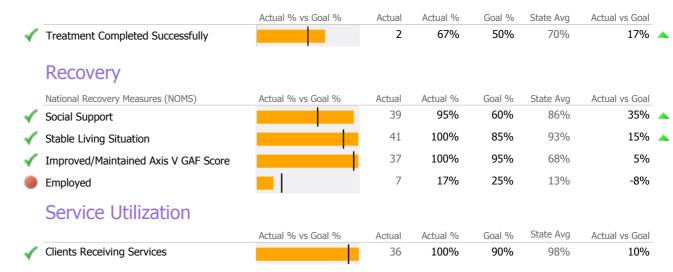
## **Program Activity**

Measure	Actual	1 Yr Ago	Variance %
Unique Clients	41	41	0%
Admits	5	5	0%
Discharges	5	5	0%
Service Hours	2,277	2,508	-9%

# **Data Submission Quality**



#### **Discharge Outcomes**







<sup>\*</sup> State Avg based on 52 Active Residential Support Programs