Stepping Stone House


Meriden, CT

Connecticut Dept of Mental Health and Addiction Services
Provider Quality Dashboard

Reporting Period: July 2013 - June 2014 (Data as of Sep 16, 2014)

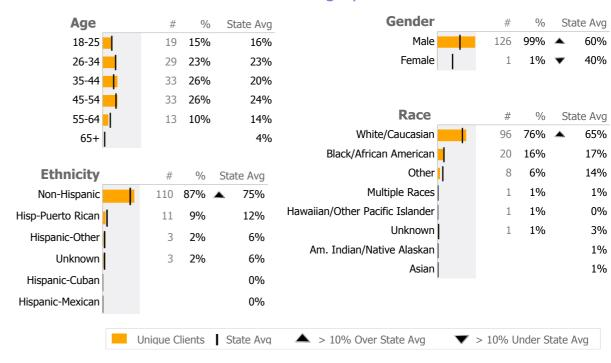
Provider Activity

Monthly Trend	Measure	Actual	1 Yr Ago	Variance %	
	Unique Clients	127	59	115%	•
	Admits	102	45	127%	•
	Discharges	117	32	266%	•
√	Bed Days	10,016	6,067	65%	•



Program Type	#	%	
Addiction			
	Residential Services	127	100.0%

Client Demographics



Survey Data Not Available

Supp Rec Hse 164 MtPlsnt560739

Stepping Stone House

Addiction - Residential Services - Supported Recovery Houses

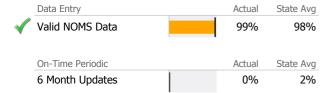
Connecticut Dept of Mental Health and Addiction Services Program Quality Dashboard

Reporting Period: July 2013 - June 2014 (Data as of Sep 16, 2014)

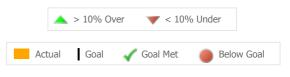
Program Activity

Measure	Actual	1 Yr Ago	Variance %	
Unique Clients	37	22	68%	•
Admits	27	13	108%	•
Discharges	28	12	133%	•
Bed Davs	3.931	3,151	25%	•

Data Submission Quality



Date	a Ju	Jul	Aug	Sep	Oct	Nov	Dec	Jan	Feb	Mar	Apr	May	Jun	% Months Submitted
Admissions	6													83%
Discharges	5													92%
	1 or more Records Submitted to DMHAS													



^{*} State Avg based on 39 Active Supported Recovery Houses Programs

Supp Rec Hse 168 MtPlsnt560740

Stepping Stone House

Addiction - Residential Services - Supported Recovery Houses

Connecticut Dept of Mental Health and Addiction Services Program Quality Dashboard

Reporting Period: July 2013 - June 2014 (Data as of Sep 16, 2014)

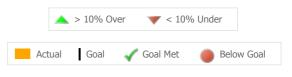
Program Activity

Measure	Actual	1 Yr Ago	Variance %	
Unique Clients	38	16	138%	•
Admits	32	12	167%	•
Discharges	38	8	375%	•
Bed Davs	2,296	1,032	122%	•

Data Submission Quality



Data	Ju		Sep	Oct	Nov	Dec	Jan	Feb	Mar	Apr	May	Jun	% Months Submitted
Admissions													83%
Discharges													92%
	1 or more Records Submitted to DMHAS												



^{*} State Avg based on 39 Active Supported Recovery Houses Programs

Supported Recovery House - Bunker Ave

Stepping Stone House

Addiction - Residential Services - Supported Recovery Houses

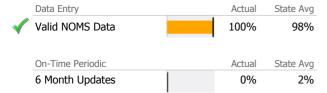
Connecticut Dept of Mental Health and Addiction Services Program Quality Dashboard

Reporting Period: July 2013 - June 2014 (Data as of Sep 16, 2014)


Program Activity

Measure	Actual	1 Yr Ago	Variance %	
Unique Clients	29	15	93%	•
Admits	22	11	100%	•
Discharges	26	8	225%	•
Bed Davs	2,284	1,546	48%	•

Data Submission Quality



Data	Jul	Aug	Sep	Oct	Nov	Dec	Jan	Feb	Mar	Apr	May	Jun	% Months Submitted
Admissions													75%
Discharges													92%
1 or more Records Submitted to DMHAS													



^{*} State Avg based on 39 Active Supported Recovery Houses Programs

Supported Recovery House - Mt. Pleasant

Stepping Stone House

Addiction - Residential Services - Supported Recovery Houses

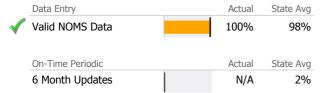
Connecticut Dept of Mental Health and Addiction Services Program Quality Dashboard

Reporting Period: July 2013 - June 2014 (Data as of Sep 16, 2014)


Program Activity

Measure	Actual	1 Yr Ago	Variance %	
Unique Clients	25	8	213%	•
Admits	21	9	133%	•
Discharges	25	4	525%	•
Bed Days	1,505	338	345%	•

Data Submission Quality



	Jul	Aug	Sep	Oct	Nov	Dec	Jan	Feb	Mar	Apr	May	Jun	% Months Submitted
Admissions													83%
Discharges													92%
	1 or n	mitted to	DMHAS										



^{*} State Avg based on 39 Active Supported Recovery Houses Programs