Southwestern CT Agency on Aging

Bridgeport, CT

Connecticut Dept of Mental Health and Addiction Services
Provider Quality Dashboard

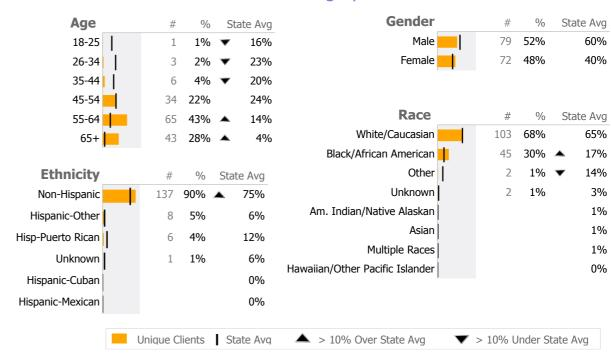
Reporting Period: July 2013 - June 2014 (Data as of Sep 16, 2014)

Provider Activity

Monthly Trend	Measure	Actual	1 Yr Ago	Variance %	
	Unique Clients	152	97	57%	•
////	Admits	95	68	40%	•
	Discharges	73	38	92%	•
	Service Hours	797	369	116%	•



Client Demographics



Survey Data Not Available

Nursing Home Facility Program - 293

Southwestern CT Agency on Aging

Mental Health - Case Management - Standard Case Management

Connecticut Dept of Mental Health and Addiction Services Program Quality Dashboard

Reporting Period: July 2013 - June 2014 (Data as of Sep 16, 2014)

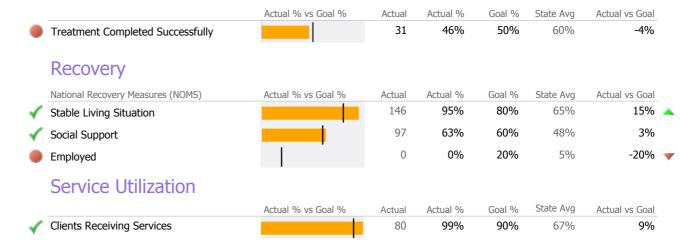
Program Activity

Measure	Actual	1 Yr Ago	Variance %	
Unique Clients	152	97	57%	•
Admits	95	68	40%	•
Discharges	73	38	92%	•
Service Hours	797	369	116%	•

Data Submission Quality

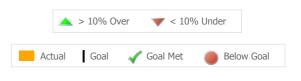
Data Entry	Actua	l State Avg
√ Valid NOMS Data	95%	95%
On-Time Periodic	Actua	I State Avg
6 Month Updates	96%	58%

Discharge Outcomes



Data Submitted to DMHAS by Month

	Jul	Aug	Sep	Oct	Nov	Dec	Jan	Feb	Mar	Apr	May	Jun	% Months Submitted
Admissions													100%
Discharges													100%
Services													100%
	1 or n	nore Reco	rds Subr	nitted to	DMHAS								



^{*} State Avg based on 37 Active Standard Case Management Programs