Reporting Period: July 2013 - June 2014 (Data as of Sep 16, 2014)

## **Provider Activity**

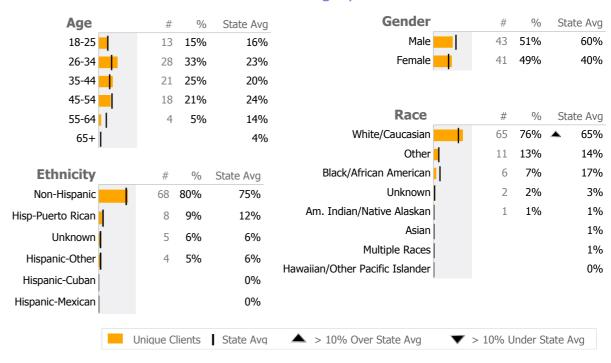
Monthly Trend	Measure	Actual	1 Yr Ago	Variance %	
	Unique Clients	85	156	-46%	•
~~	Admits	68	164	-59%	•
<b>//</b>	Discharges	88	155	-43%	•
	Bed Days	6,660	7,749	-14%	•



#### Clients by Level of Care

	01101100 07 20101 01	00.0	
Program Type	Level of Care Type	#	%
Addiction			
	Residential Services	85	100.0%

#### **Client Demographics**



Survey Data Not Available

#### **Supp Rec House Church 576739**

Shift LLC

Addiction - Residential Services - Supported Recovery Houses

Connecticut Dept of Mental Health and Addiction Services Program Quality Dashboard

Reporting Period: July 2013 - June 2014 (Data as of Sep 16, 2014)

## **Program Activity**

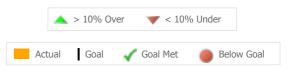
Measure	Actual	1 Yr Ago	Variance %	
Unique Clients	41	70	-41%	•
Admits	30	64	-53%	•
Discharges	37	59	-37%	•
Bed Days	3,234	3,146	3%	

## **Data Submission Quality**

Data Entry	Actual	State Avg
Valid NOMS Data	90%	98%
On-Time Periodic	Actual	State Avg
6 Month Updates	0%	2%

Data Submitted to DMHAS by Month

	Jul	Aug	Sep	Oct	Nov	Dec	Jan	Feb	Mar	Apr	May	Jun	% Months Submitted
Admissions													50%
Discharges													67%
	1 or m	ore Recor	ds Sub	mitted to	DMHAS								



<sup>\*</sup> State Avg based on 39 Active Supported Recovery Houses Programs

#### **Supp Rec House Prospect 576740**

Shift LLC

Addiction - Residential Services - Supported Recovery Houses

Connecticut Dept of Mental Health and Addiction Services Program Quality Dashboard

Reporting Period: July 2013 - June 2014 (Data as of Sep 16, 2014)

## **Program Activity**

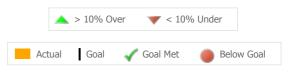
Measure	Actual	1 Yr Ago	Variance %	
Unique Clients	21	49	-57%	•
Admits	15	47	-68%	•
Discharges	20	44	-55%	•
Bed Days	1,585	2,364	-33%	•

## **Data Submission Quality**

Data Entry	Actual	State Avg
Valid NOMS Data	86%	98%
On-Time Periodic	Actual	State Avg
6 Month Updates	0%	2%

Data Submitted to DMHAS by Month

Data	Jul	Aug	Sep	Oct	Nov	Dec	Jan	Feb	Mar	Apr	May	Jun	% Months Submitted
Admissions													42%
Discharges													58%
	1 or n	nore Record	ds Sub	mitted to	DMHA:	S							



<sup>\*</sup> State Avg based on 39 Active Supported Recovery Houses Programs

#### **Supp Rec House Stearn576738**

Shift LLC

Addiction - Residential Services - Supported Recovery Houses

Connecticut Dept of Mental Health and Addiction Services Program Quality Dashboard

Reporting Period: July 2013 - June 2014 (Data as of Sep 16, 2014)

# **Program Activity**


Measure	Actual	1 Yr Ago	Variance %	
Unique Clients	30	56	-46%	•
Admits	23	53	-57%	•
Discharges	31	52	-40%	•
Bed Days	1,841	1,129	63%	•

## **Data Submission Quality**

Data Entry	Actual	State Avg
Valid NOMS Data	88%	98%
On-Time Periodic	Actual	State Avg
6 Month Updates	N/A	2%

Data Submitted to DMHAS by Month

Data	Jul	Aug	Sep	Oct	Nov	Dy Iv	Jan	Feb	Mar	Apr	May	Jun	% Months Submitted
Admissions													58%
Discharges													58%
	1 or n	nore Recor	ds Sub	mitted to	DMHAS	5							



<sup>\*</sup> State Avg based on 39 Active Supported Recovery Houses Programs