Optimus Health Care-Bennett Behavioral Health

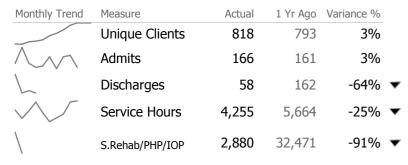
Stamford, CT

Program Type

Connecticut Dept of Mental Health and Addiction Services
Provider Quality Dashboard

Reporting Period: July 2013 - June 2014 (Data as of Sep 16, 2014)

Provider Activity





Clients by Level of Care

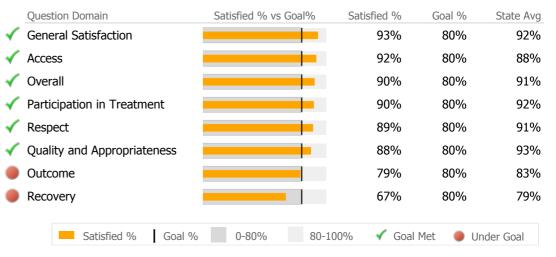
%

Level of Care Type

Mental Health		
Outpatient	817	91.9%
Community Support	64	7.2%
IOP	8	0.9%

Consumer Satisfaction Survey (B)

(Based on 147 FY13 Surveys)



Client Demographics

Age	#	%	State Avg	Gender	#	%	State Avg
18-25	47	6%	16%	Female	499	61%	40 %
26-34	88	11%	▼ 23%	Male	319	39%	▼ 60%
35-44	126	15%	20%				
45-54	228	28%	24%				
55-64	203	25%	14 %	Race	#	%	State Avg
65+	125	15%	4 %	White/Caucasian	597	73%	65%
•				Black/African American	197	24%	17%
Ethnicity	#	%	State Avg	Unknown	12	1%	3%
Non-Hispanic	538	66%	75%	Asian	7	1%	1%
Hispanic-Other	190	23%	▲ 6%	Other	3	0%	▼ 14%
Unknown	66	8%	6%	Multiple Races	1	0%	1%
Hisp-Puerto Rican	21	3%	12%	Hawaiian/Other Pacific Islander	1	0%	0%
•				Am. Indian/Native Alaskan			1%
Hispanic-Mexican	2	0%	0%				
Hispanic-Cuban	1	0%	0%				
	Unique (lients	State Avg	▲ > 10% Over State Avg	▼ > 10% I	nder S	tate Avg

1st Initiative-IOP 121-211X

Optimus Health Care-Bennett Behavioral Health Mental Health - IOP - Standard IOP Connecticut Dept of Mental Health and Addiction Services Program Quality Dashboard

Reporting Period: July 2013 - June 2014 (Data as of Sep 16, 2014)

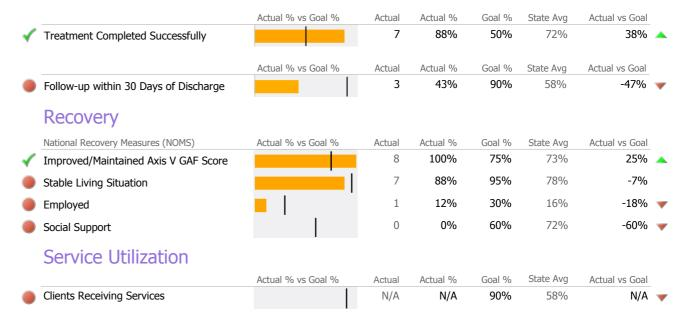
Program Activity

Measure	Actual	1 Yr Ago	Variance %	
Unique Clients	8	56	-86%	•
Admits	5	52	-90%	•
Discharges	8	56	-86%	•
Service Hours	19	281	-93%	•
Social Rehab/PHP/IOP Days	2,880	32,471	-91%	•

Data Submission Quality

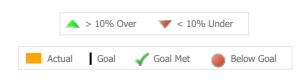
Data Entry	Actual	State Avg
Valid NOMS Data	67%	83%
On-Time Periodic	Actual	State Avg
6 Month Updates	N/A	N/A
Cooccurring	Actual	State Avg
✓ MH Screen Complete	83%	82%
✓ SA Screen Complete	83%	81%
· ·		
Diagnosis	Actual	State Avg
√ Valid Axis I Diagnosis	100%	98%
√ Valid Axis V GAF Score	100%	82%

Discharge Outcomes



Data Submitted to DMHAS by Month





^{*} State Avg based on 5 Active Standard IOP Programs

CSP/Recovery Pathways

Optimus Health Care-Bennett Behavioral Health Mental Health - Community Support - CSP Connecticut Dept of Mental Health and Addiction Services Program Quality Dashboard

Reporting Period: July 2013 - June 2014 (Data as of Sep 16, 2014)

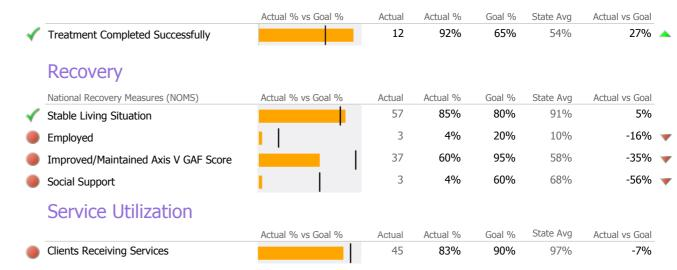
Program Activity

Measure	Actual	1 Yr Ago	Variance %	
Unique Clients	64	58	10%	
Admits	12	16	-25%	•
Discharges	13	4	225%	•
Service Hours	577	662	-13%	•

Data Submission Quality

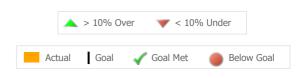
Data Entry	Actual	State Avg
Valid NOMS Data	78%	94%
On-Time Periodic	Actual	State Avg
6 Month Updates	55%	82%
Cooccurring	Actual	State Avg
MH Screen Complete	53%	62%
SA Screen Complete	53%	61%
Diagnosis	Actual	State Avg
Valid Axis I Diagnosis	100%	99%
Valid Axis V GAF Score	100%	97%

Discharge Outcomes



Data Submitted to DMHAS by Month





^{*} State Avg based on 40 Active CSP Programs

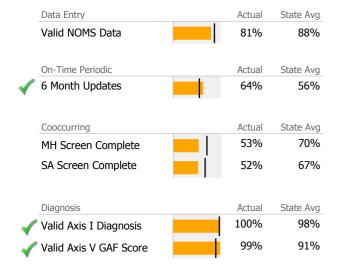
Connecticut Dept of Mental Health and Addiction Services Program Quality Dashboard

Reporting Period: July 2013 - June 2014 (Data as of Sep 16, 2014)

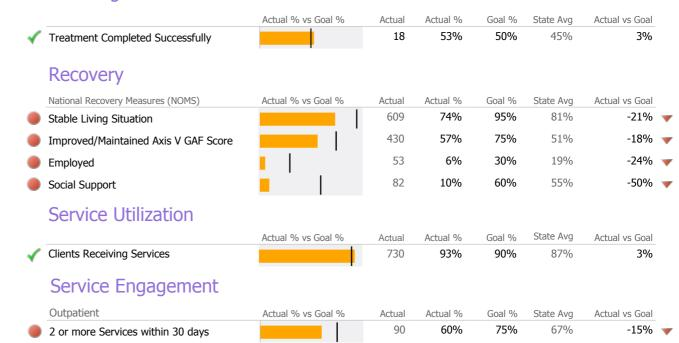
Program Activity

Measure	Actual	1 Yr Ago	Variance %	
Unique Clients	817	771	6%	
Admits	149	93	60%	•
Discharges	37	102	-64%	•
Service Hours	3,659	4,721	-23%	•

Data Submission Quality

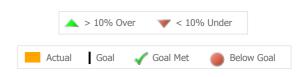


Discharge Outcomes



Data Submitted to DMHAS by Month

	Jul	Aug	Sep	Oct	Nov	Dec	Jan	Feb	Mar	Apr	May	Jun	% Months Submitted
Admissions													83%
Discharges													33%
Services													67%
	1 or mo	re Reco	rds Subn	nitted to	DMHAS								



^{*} State Avg based on 91 Active Standard Outpatient Programs