#### **Office of Forensic Evaluation**

Middletown, CT

Connecticut Dept of Mental Health and Addiction Services
Provider Quality Dashboard

Reporting Period: July 2013 - June 2014 (Data as of Sep 16, 2014)

## **Provider Activity**



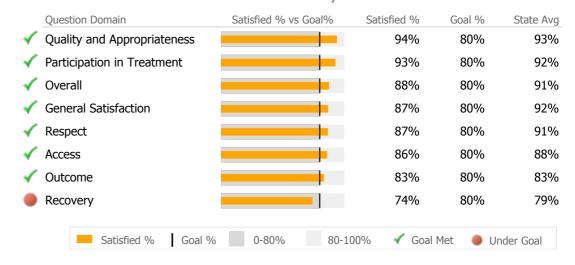


### Clients by Level of Care

Program Type	#	%	
Forensic MH			
Foren	1 374	100.0%	

### Consumer Satisfaction Survey (B

(Based on 153 FY13 Surveys)



### **Client Demographics**

Age		#	%	State Avg	Gender	#	%	State Avg
18-25	ļ	320	23%	16%	Male	1,068	78%	<b>60%</b>
26-34	İ	364	27%	23%	Female <mark> </mark>	306	22%	<b>▼</b> 40%
35-44	ĺ	250	18%	20%				
45-54		250	18%	24%				
55-64	ĺ	118	9%	14%	Race	#	%	State Avg
65+	•	64	5%	4%	White/Caucasian	608	46%	▼ 65%
					Black/African American	285	21%	17%
<b>Ethnicity</b>		#	%	State Avg	Unknown 📙	281	21%	<b>▲</b> 3%
Non-Hispanic		650	47%	<b>▼</b> 75%	Other <b>I</b>	144	11%	14%
Unknown	•	538	39%	<b>6</b> %	Asian	6	0%	1%
Hisp-Puerto Rican		107	8%	12%	Am. Indian/Native Alaskan	3	0%	1%
Hispanic-Other		75	5%	6%	Multiple Races			1%
					Hawaiian/Other Pacific Islander			0%
Hispanic-Cuban		2	0%	0%				
Hispanic-Mexican		2	0%	0%				
		Unique C	lients	State Avg	▲ > 10% Over State Avg	> 10% U	nder St	tate Avg

### **OOC-CE/Bridgeport Off**

Office of Forensic Evaluation

Forensic MH - Forensics Community-based - Office of Forensic Evaluation

Connecticut Dept of Mental Health and Addiction Services Program Quality Dashboard

Reporting Period: July 2013 - June 2014 (Data as of Sep 16, 2014)

## **Program Activity**

Measure	Actual	1 Yr Ago	Variance %	
Unique Clients	264	233	13%	•
Admits	227	234	-3%	
Discharges	240	231	4%	
Transfers - In	36	36	0%	
Transfers - Out	16	30	-47%	•

Data	Jul	Aua	Sep	Oct	Nov	Dec	Jan	Feb	Mar	Apr	Mav	Jun	% Months Submitted
	Jui	Aug	ЭСР	000	1404	DCC	Juli	1 CD	riai	Дрі	ridy	Juli	
Admissions													100%
Discharges													100%
	1 or mo	ore Record	ds Sub	mitted to	DMHAS	S							



<sup>\*</sup> State Avg based on 5 Active Office of Forensic Evaluation Programs

#### **OOC-CE/Central Ops**

Office of Forensic Evaluation

Forensic MH - Forensics Community-based - Office of Forensic Evaluation

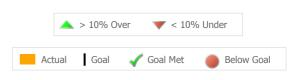
Connecticut Dept of Mental Health and Addiction Services Program Quality Dashboard

Reporting Period: July 2013 - June 2014 (Data as of Sep 16, 2014)

# **Program Activity**

Measure	Actual	1 Yr Ago	Variance %	
Unique Clients	8	3	167%	•
Admits	5	1	400%	•
Discharges	6	1	500%	•
Transfers - In	1	_		

	Jul	Aug	Sep	Oct	Nov	Dec	Jan	Feb	Mar	Apr	May	Jun	% Months Submitted
Admissions													33%
Discharges													33%
	1 or r	more Reco	rds Subi	mitted to	o DMHAS	5							



<sup>\*</sup> State Avg based on 5 Active Office of Forensic Evaluation Programs

### **OOC-CE/Hartford Off**

Office of Forensic Evaluation

Forensic MH - Forensics Community-based - Office of Forensic Evaluation

Connecticut Dept of Mental Health and Addiction Services Program Quality Dashboard

Reporting Period: July 2013 - June 2014 (Data as of Sep 16, 2014)

## **Program Activity**

Measure	Actual	1 Yr Ago	Variance %	
Unique Clients	433	375	15%	•
Admits	336	294	14%	•
Discharges	299	272	10%	
Transfers - In	26	33	-21%	•
Transfers - Out	45	39	15%	•

Data	Jubii	IILLCU	LO			Dy I							
	Jul	Aug	Sep	Oct	Nov	Dec	Jan	Feb	Mar	Apr	May	Jun	% Months Submitted
Admissions													100%
Discharges													100%
	1 or m	ore Recor	ds Sub	mitted to	DMHA	S							



<sup>\*</sup> State Avg based on 5 Active Office of Forensic Evaluation Programs

### **OOC-CE/New Haven Off**

Office of Forensic Evaluation

Forensic MH - Forensics Community-based - Office of Forensic Evaluation

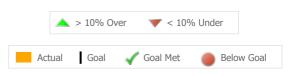
Connecticut Dept of Mental Health and Addiction Services Program Quality Dashboard

Reporting Period: July 2013 - June 2014 (Data as of Sep 16, 2014)

## **Program Activity**

Measure	Actual	1 Yr Ago	Variance %
Unique Clients	580	568	2%
Admits	227	218	4%
Discharges	212	215	-1%
Transfers - In	7	9	-22% 🔻
Transfers - Out	12	6	100% 🔺

Data	Jul	Aua	Sep	Oct	Nov	Dec	Jan	Feb	Mar	Apr	Mav	Jun	% Months Submitted
Admissions	341	7.03	ОСР	000	1101	Dec	3411	I CD	T ICI	7 (5)	T Idy	Juli	100%
Discharges													100%
	1 or mo	re Record	ds Sub	mitted to	DMHA:	S							



<sup>\*</sup> State Avg based on 5 Active Office of Forensic Evaluation Programs

### **OOC-CE/Norwich Off**

Office of Forensic Evaluation

Forensic MH - Forensics Community-based - Office of Forensic Evaluation

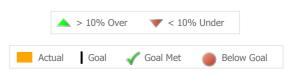
Connecticut Dept of Mental Health and Addiction Services Program Quality Dashboard

Reporting Period: July 2013 - June 2014 (Data as of Sep 16, 2014)

# **Program Activity**

Measure	Actual	1 Yr Ago	Variance %
Unique Clients	193	179	8%
Admits	165	163	1%
Discharges	163	150	9%
Transfers - In	22	20	10%
Transfers - Out	19	23	-17%

Data	Jul	Aua	Sep	Oct	Nov	Dec	Jan	Feb	Mar	Apr	Mav	Jun	% Months Submitted
Admissions	Jai	rag	ОСР		1101	Dec	Jan	T CD	T IGI	7 (5)	ridy	Juli	100%
Discharges													100%
	1 or mo	ore Record	ds Sub	mitted to	DMHA:	S							



<sup>\*</sup> State Avg based on 5 Active Office of Forensic Evaluation Programs