# **My Sisters' Place**

Hartford, CT

#### Connecticut Dept of Mental Health and Addiction Services Provider Quality Dashboard

Reporting Period: July 2013 - June 2014 (Data as of Sep 16, 2014)

(Based on 41 FY13 Surveys)



# Clients by Level of Care



#### **Consumer Satisfaction Survey** Goal % Question Domain Satisfied % vs Goal% Satisfied % State Avg $\checkmark$ Access 98% 80% 88% Quality and Appropriateness 97% 80% 93% General Satisfaction 80% 92% 95% Overall 95% 80% 91% Participation in Treatment 95% 80% 92% Recovery 90% 80% 79% Outcome 87% 80% 83% Respect 80% 86% 91% Satisfied % Goal % 0-80% 80-100% ✓ Goal Met Under Goal

# **Client Demographics**

Age	#	%	State Avg	Gender	#	%	State A	vg
18-25 📕	29	12%	16%	Female	177	76%	<b>▲</b> 40	%
26-34	54	23%	23%	Male 📒 📔	56	24%	▼ 60	%
35-44	54	23%	20%					
45-54	58	25%	24%					
55-64	32	14%	14%	Race	#	%	State A	vg
65+	6	3%	4%	Black/African American	114	49%	<b>▲</b> 17	%
				White/Caucasian 📒 📗	77	33%	▼ 65	%
Ethnicity	#	%	State Avg	Other <mark> </mark>	22	9%	14	%
Non-Hispanic	170	73%	75%	Multiple Races	18	8%	1	%
Hisp-Puerto Rican	. 52	22%	12%	Am. Indian/Native Alaskan	1	0%	1	%
Hispanic-Other	8	3%	6%	Asian	1	0%	1	%
Unknown	2	1%	6%	Hawaiian/Other Pacific Islander			0	%
				Unknown			3	%
Hispanic-Mexican	1	0%	0%					
Hispanic-Cuban			0%					
	Unique (	Clients	State Avg	▲ > 10% Over State Avg ▼	> 10% L	Inder S	tate Avg	

# **Program Activity**

Measure	Actual	1 Yr Ago	Variance %
Unique Clients	74	74	0%
Admits	-	-	
Discharges	-	-	

## Data Submitted to DMHAS by Month

	Jul	Aug	Sep	Oct	Nov	Dec	Jan	Feb	Mar	Apr	May	Jun	% Months Submitted
Admissions													0%
Discharges													0%

1 or more Records Submitted to DMHAS

	> 10% 0	ver 🛛 🔻 < 10%	% Under	
Actual	Goal	🧹 Goal Met	Below	v Goal

\* State Avg based on 5 Active Housing Coordination Programs

#### Mary Seymour Place 616290

My Sisters' Place

Mental Health - Case Management - Supportive Housing - Development

Connecticut Dept of Mental Health and Addiction Services

Reporting Period: July 2013 - June 2014 (Data as of Sep 16, 2014)

#### Program Quality Dashboard


Program Activity

Measure	Actual	1 Yr Ago	Variance %
Unique Clients	19	19	0%
Admits	4	3	33% 🔺
Discharges	3	4	-25% 🔻
Service Hours	2,131	2,205	-3%

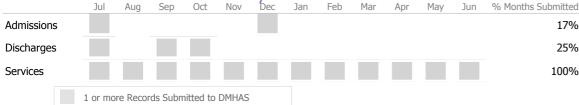
## Recovery

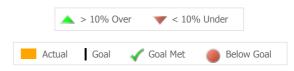
	National Recovery Measures (NOMS)	Actual % vs Goal %	Actual	Actual %	Goal %	State Avg	Actual vs Goal
$\checkmark$	Stable Living Situation		18	95%	85%	90%	10%
	Service Utilization						
		Actual % vs Goal %	Actual	Actual %	Goal %	State Avg	Actual vs Goal
$\checkmark$	Clients Receiving Services		16	100%	90%	92%	10%

# Data Submission Quality



## Data Submitted to DMHAS by Month





\* State Avg based on 53 Active Supportive Housing – Development Programs

Mental Health - Residential Services - Residential Support

Reporting Period: July 2013 - June 2014 (Data as of Sep 16, 2014)

# **Program Activity**

Measure	Actual	1 Yr Ago	Variance %	
Unique Clients	21	21	0%	
Admits	5	7	-29% 🔻	
Discharges	8	5	60% 🔺	
Service Hours	2,575	3,419	-25% 🔻	

# Data Submission Quality

Valid Axis V GAF Score

	Data Entry	Actual	State Avg
$\checkmark$	Valid NOMS Data	100%	99%
	On-Time Periodic	Actual	State Avg
$\checkmark$	6 Month Updates	100%	91%
,			
	Cooccurring	Actual	State Avg
$\checkmark$	MH Screen Complete	100%	91%
$\checkmark$	SA Screen Complete	100%	91%
•			
	Diagnosis	Actual	State Avg
	Valid Axis I Diagnosis	95%	97%

## **Discharge Outcomes**

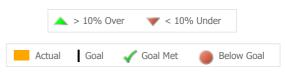
		Actual % vs Goal %	Actual	Actual %	Goal %	State Avg	Actual vs Goal	
$\checkmark$	Treatment Completed Successfully		6	86%	50%	70%	36%	
·								
	Recovery							
	National Recovery Measures (NOMS)	Actual % vs Goal %	Actual	Actual %	Goal %	State Avg	Actual vs Goal	
$\checkmark$	Social Support		19	90%	60%	86%	30%	
$\checkmark$	Stable Living Situation		20	95%	85%	93%	10%	
	Improved/Maintained Axis V GAF Score		17	94%	95%	68%	-1%	
	Employed	· · · ·	0	0%	25%	13%	-25%	-
	Service Utilization							
		Actual % vs Goal %	Actual	Actual %	Goal %	State Avg	Actual vs Goal	
$\checkmark$	Clients Receiving Services		14	100%	90%	98%	10%	

#### Data Submitted to DMHAS by Month

95%

	J	ul	Aug	Sep	Oct	Nov	Dec	Jan	Feb	Mar	Apr	May	Jun	% Months Submitted
Admissions														33%
Discharges														58%
Services														92%
	1 0	r moi	re Recor	ds Subn	nitted to	DMHAS								

96%



\* State Avg based on 52 Active Residential Support Programs

My Sisters' Place Mental Health - Case Management - Outreach & Engagement Connecticut Dept of Mental Health and Addiction Services Program Quality Dashboard

Reporting Period: July 2013 - June 2014 (Data as of Sep 16, 2014)

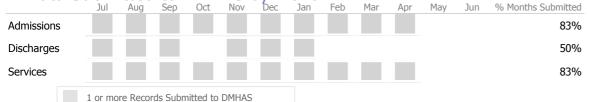
# **Program Activity**

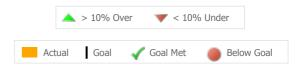
Measure	Actual	1 Yr Ago	Variance %	
Unique Clients	58	47	23%	<b></b>
Admits	26	30	-13%	•
Discharges	12	15	-20%	•
Service Hours	141	207	-32%	•

## Service Engagement



### Data Submitted to DMHAS by Month





\* State Avg based on 41 Active Outreach & Engagement Programs

#### Sue Ann Shay Place

My Sisters' Place Mental Health - Case Management - Supportive Housing – Development Connecticut Dept of Mental Health and Addiction Services

#### Program Quality Dashboard

Reporting Period: July 2013 - June 2014 (Data as of Sep 16, 2014)

# **Program Activity**

Measure	Actual	1 Yr Ago	Variance %
Unique Clients	16	13	23% 🔺
Admits	3	13	-77% 🔻
Discharges	5	-	
Service Hours	1,122	155	624% 🔺

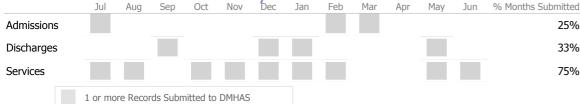
#### Recovery

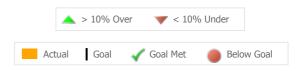
	National Recovery Measures (NOMS)	Actual % vs Goal %	Actual	Actual %	Goal %	State Avg	Actual vs Goal	
K	Stable Living Situation		16	100%	85%	90%	15%	
	Service Utilization							
		Actual % vs Goal %	Actual	Actual %	Goal %	State Avg	Actual vs Goal	
$\checkmark$	Clients Receiving Services		11	100%	90%	92%	10%	

# Data Submission Quality



### Data Submitted to DMHAS by Month





\* State Avg based on 53 Active Supportive Housing – Development Programs

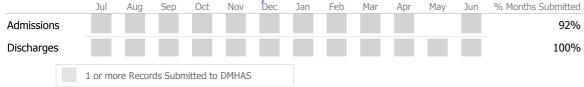
# **Program Activity**

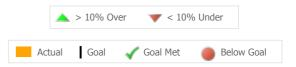
Measure	Actual	1 Yr Ago	Variance %	
Unique Clients	51	58	-12%	r
Admits	48	50	-4%	
Discharges	48	56	-14%	7
Bed Days	2,692	2,908	-7%	

# Data Submission Quality

Data Entry	Actual	State Avg	
🗸 Valid NOMS Data	99%	98%	
	•		
On-Time Periodic	Actual	State Avg	
6 Month Updates	N/A	2%	

### Data Submitted to DMHAS by Month





\* State Avg based on 39 Active Supported Recovery Houses Programs