#### **Mercy Housing and Shelter Corporation**

Hartford, CT

Connecticut Dept of Mental Health and Addiction Services
Provider Quality Dashboard

Reporting Period: July 2013 - June 2014 (Data as of Sep 16, 2014)

# **Provider Activity**





### Clients by Level of Care

Program Type	Level of Care Type	#	%
<b>Mental Heal</b>	th		
	Case Management	109	35.9%
	Crisis Services	59	19.4%
	Residential Services	16	5.3%
Addiction			
	Residential Services	71	23.4%
	Other	49	16.1%

### Consumer Satisfaction Survey (E

(Based on 151 FY13 Surveys)

Question Domain	Satisfied % vs Goal%	Satisfied %	Goal %	State Avg
<ul><li>Quality and Appropriateness</li></ul>		88%	80%	93%
General Satisfaction		87%	80%	92%
Participation in Treatment		86%	80%	92%
✓ Respect		86%	80%	91%
✓ Overall		85%	80%	91%
✓ Access		84%	80%	88%
Outcome		70%	80%	83%
Recovery		69%	80%	79%
Satisfied % Goal %	0-80% 80-10	00% <b>✓</b> Goal	Met 🔵 Ur	nder Goal

### **Client Demographics**

Age	#	%	State Avg	Gender	#	%	State Avg
18-25	25	8%	16%	Male Male	152	52%	60%
26-34	51	17%	23%	Female Female	143	48%	40%
35-44	57	19%	20%				
45-54	88	30%	24%				
55-64	66	22%	14%	Race	#	%	State Avg
65+	8	3%	4%	Black/African American	166	56%	<b>17%</b>
,				White/Caucasian 📙 📗	90	31%	▼ 65%
<b>Ethnicity</b>	#	%	State Avg	Other	29	10%	14%
Non-Hispanic	218	74%	75%	Unknown	6	2%	3%
Hisp-Puerto Rican	59	20%	12%	Am. Indian/Native Alaskan	2	1%	1%
Hispanic-Other	10	3%	6%	Asian	1	0%	1%
Unknown	8	3%	6%	Multiple Races	1	0%	1%
· ·	0	370		Hawaiian/Other Pacific Islander			0%
Hispanic-Cuban			0%				
Hispanic-Mexican			0%				
· · · · · · · · · · · · · · · · · · ·	Unique (	Clients	State Avg	▲ > 10% Over State Avg	> 10% \	Inder S	tate Avg

#### **Community Respite 615201**

Mercy Housing and Shelter Corporation

Mental Health - Crisis Services - Respite Bed


### Connecticut Dept of Mental Health and Addiction Services Program Quality Dashboard

Reporting Period: July 2013 - June 2014 (Data as of Sep 16, 2014)

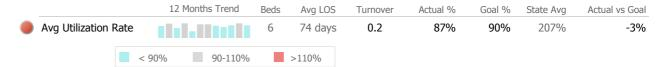
# **Program Activity**

Measure	Actual	1 Yr Ago	Variance %	
Unique Clients	39	30	30%	•
Admits	34	24	42%	•
Discharges	35	23	52%	•
Bed Days	1,905	1,917	-1%	

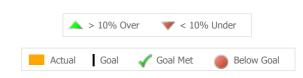
### **Discharge Outcomes**



#### **Bed Utilization**



	Jul	Aug	Sep	Oct	Nov	Dec	Jan	Feb	Mar	Apr	May	Jun	% Months Submitted
Admissions													100%
Discharges													100%
	1 or mo	ire Recoi	rds Subn	nitted to	DMHAS								



<sup>\*</sup> State Avg based on 9 Active Respite Bed Programs

#### **Crisis Respite 615202**


Mercy Housing and Shelter Corporation Mental Health - Crisis Services - Respite Bed Connecticut Dept of Mental Health and Addiction Services Program Quality Dashboard

Reporting Period: July 2013 - June 2014 (Data as of Sep 16, 2014)

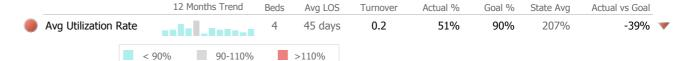
### **Program Activity**

Measure	Actual	1 Yr Ago	Variance %	
Unique Clients	24	18	33% 🔺	
Admits	24	17	41% 🔺	
Discharges	24	17	41% 🔺	
Bed Days	746	811	-8%	

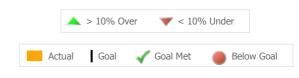
### **Discharge Outcomes**



#### **Bed Utilization**



	Jul	Aug	Sep	Oct	Nov	Dec	Jan	Feb	Mar	Apr	May	Jun	% Months Submitted
Admissions													75%
Discharges													75%
	1 or mo	ire Recoi	ds Suhn	mitted to Γ	мная								



<sup>\*</sup> State Avg based on 9 Active Respite Bed Programs

#### **Hartford Supportive Housing 9**

Mercy Housing and Shelter Corporation

Mental Health - Case Management - Supportive Housing - Scattered Site

Connecticut Dept of Mental Health and Addiction Services Program Quality Dashboard

Reporting Period: July 2013 - June 2014 (Data as of Sep 16, 2014)

50%

90%

93%

-40% 🔻

# **Program Activity**

Measure	Actual	1 Yr Ago	Variance %
Unique Clients	2	2	0%
Admits	-	-	
Discharges	-	-	
Service Hours	3	-	

### Recovery

Clients Receiving Services

National Recovery Measures (NOMS)	Actual % vs Goal %	Actual	Actual %	Goal %	State Avg	Actual vs Goal
Stable Living Situation		0	0%	85%	89%	-85% 🔻
Service Utilization						
	Actual % vs Goal %	Actual	Actual %	Goal %	State Avg	Actual vs Goal

### **Data Submission Quality**

Data Entry	Actual	State Avg
Valid NOMS Data	N/A	97%
On-Time Periodic	Actual	State Avg
6 Month Updates	0%	84%

# Data Submitted to DMHAS by Month Sep Oct Nov Dec Jan Feb Mar Apr May Jun % Months Submitted

	Jui	Aug	Sep	OCT	IVOV	Dec	Jan	reb	Mar	Apr	May	Jun	% Months Submitted
Admissions													0%
Discharges													0%
Services													0%





<sup>\*</sup> State Avg based on 67 Active Supportive Housing – Scattered Site Programs

#### **Homeless Outreach 615294**

Mercy Housing and Shelter Corporation

Mental Health - Case Management - Outreach & Engagement

Connecticut Dept of Mental Health and Addiction Services Program Quality Dashboard

Reporting Period: July 2013 - June 2014 (Data as of Sep 16, 2014)

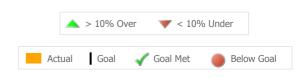
### **Program Activity**

Measure	Actual	1 Yr Ago	Variance %	
Unique Clients	88	113	-22%	•
Admits	69	96	-28%	•
Discharges	70	94	-26%	•
Service Hours	382	506	-24%	•

#### Service Engagement



	Jul	Aug	Sep	Oct	Nov	Dec	Jan	Feb	Mar	Apr	May	Jun	% Months Submitted
Admissions													100%
Discharges													100%
Services													100%
	1 or mo	ore Reco	rds Subn	nitted to	DMHAS								



<sup>\*</sup> State Avg based on 41 Active Outreach & Engagement Programs

### Mercy House 903832

Mercy Housing and Shelter Corporation

Addiction - Residential Services - Other

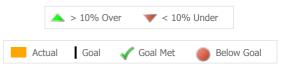
### Connecticut Dept of Mental Health and Addiction Services Program Quality Dashboard

Reporting Period: July 2013 - June 2014 (Data as of Sep 16, 2014)

# **Program Activity**

Measure	Actual	1 Yr Ago	Variance %	
Unique Clients	20	18	11%	•
Admits	12	10	20%	•
Discharges	11	11	0%	
Bed Days	2,868	2,798	3%	

	Jul	Aug	Sep	Oct	Nov	Dec	Jan	Feb	Mar	Apr	May	Jun	% Months Submitted
Admissions													75%
Discharges													50%
	1 or m	ore Record	ds Subr	mitted to	DMHAS								



<sup>\*</sup> State Avg based on 4 Active Other Programs

#### **Next Step Supportive Hsg615551**

Mercy Housing and Shelter Corporation

Mental Health - Case Management - Supportive Housing - Scattered Site

Connecticut Dept of Mental Health and Addiction Services Program Quality Dashboard

90%

93%

10%

Reporting Period: July 2013 - June 2014 (Data as of Sep 16, 2014)

# **Program Activity**

Measure	Actual	1 Yr Ago	Variance %
Unique Clients	10	10	0%
Admits	-	-	
Discharges	1	-	
Service Hours	629	457	38% 🔺

### Recovery

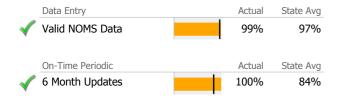
Clients Receiving Services

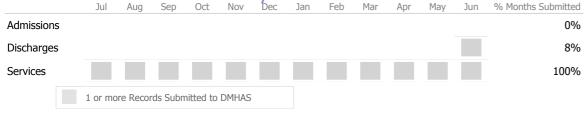


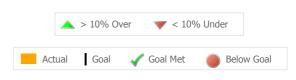
9

100%

### **Data Submission Quality**







<sup>\*</sup> State Avg based on 67 Active Supportive Housing – Scattered Site Programs

#### **Next Step Supportive Hsg615553**

Mercy Housing and Shelter Corporation

Mental Health - Case Management - Supportive Housing - Scattered Site

Connecticut Dept of Mental Health and Addiction Services Program Quality Dashboard

Goal %

State Avg

Actual vs Goal

Reporting Period: July 2013 - June 2014 (Data as of Sep 16, 2014)

Actual %

Actual

# **Program Activity**

Measure	Actual	1 Yr Ago	Variance %	
Unique Clients	9	9	0%	
Admits	2	2	0%	
Discharges	-	2	-100% 🔻	
Service Hours	434	338	28% 🔺	

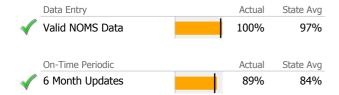
#### Recovery

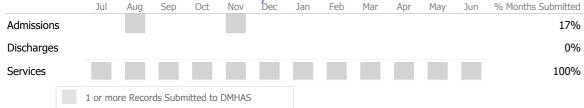
National Recovery Measures (NOMS)

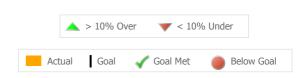
Stable Living Situation		8	89%	85%	89%	4%
Service Utilization						
	Actual % vs Goal %	Actual	Actual %	Goal %	State Avg	Actual vs Goal
✓ Clients Receiving Services		9	100%	90%	93%	10%

Actual % vs Goal %

### **Data Submission Quality**







<sup>\*</sup> State Avg based on 67 Active Supportive Housing – Scattered Site Programs

#### **Recovery House 903737**

Mercy Housing and Shelter Corporation

Addiction - Residential Services - Recovery House

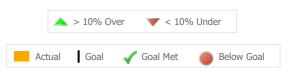
Connecticut Dept of Mental Health and Addiction Services Program Quality Dashboard

Reporting Period: July 2013 - June 2014 (Data as of Sep 16, 2014)

# **Program Activity**

Measure	Actual	1 Yr Ago	Variance %
Unique Clients	51	50	2%
Admits	46	45	2%
Discharges	46	45	2%
Bed Days	2,499	2,503	0%

	Jul	Aug	Sep	Oct	Nov	Dec	Jan	Feb	Mar	Apr	May	Jun	% Months Submitted
Admissions													100%
Discharges													100%
	1 or mo	ore Record	ds Subr	nitted to	DMHAS								



<sup>\*</sup> State Avg based on 13 Active Recovery House Programs

#### **Supportive Housing CM 903200**

Mercy Housing and Shelter Corporation

Addiction - Other - Screening

Connecticut Dept of Mental Health and Addiction Services Program Quality Dashboard

Reporting Period: July 2013 - June 2014 (Data as of Sep 16, 2014)

# **Program Activity**

Measure	Actual	1 Yr Ago	Variance %	
Unique Clients	48	55	-13%	•
Admits	2	5	-60%	•
Discharges	3	9	-67%	•

Data Submitted to DMHAS by Month

Jul Aug Sep Oct Nov Dec Jan Feb Mar Apr May Jun % Months Submitted

Admissions

Discharges

Discharges

Discharges

Discharges

Discharges

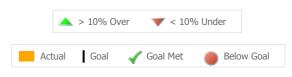
Discharges

Discharges

Discharges

Discharges





<sup>\*</sup> State Avg based on 7 Active Screening Programs

#### The Residence 615250

Mercy Housing and Shelter Corporation

Mental Health - Residential Services - Supervised Apartments

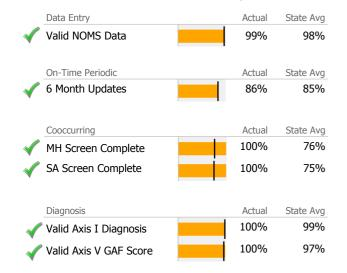
### Connecticut Dept of Mental Health and Addiction Services Program Quality Dashboard

Reporting Period: July 2013 - June 2014 (Data as of Sep 16, 2014)

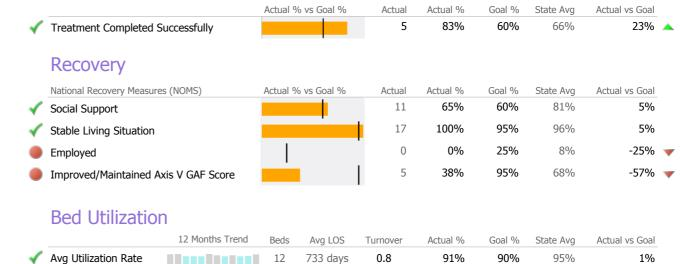
### **Program Activity**

Measure	Actual	1 Yr Ago	Variance %	
Unique Clients	16	19	-16%	•
Admits	5	7	-29%	•
Discharges	6	7	-14%	•
Bed Days	3,966	4,189	-5%	

### **Data Submission Quality**



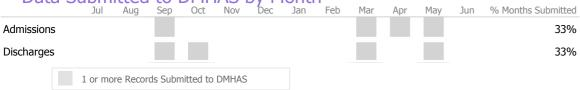
#### **Discharge Outcomes**

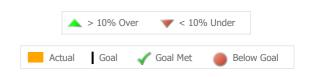


>110%

90-110%

< 90%





<sup>\*</sup> State Avg based on 72 Active Supervised Apartments Programs