#### **Kuhn Employment Opportunities Inc.**

Meriden, CT

Connecticut Dept of Mental Health and Addiction Services
Provider Quality Dashboard

Reporting Period: July 2013 - June 2014 (Data as of Sep 16, 2014)

# **Provider Activity**



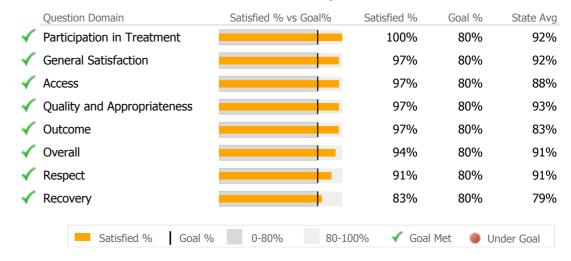


### Clients by Level of Care

| Program Type         | Level of Care Type  | #   | %      |
|----------------------|---------------------|-----|--------|
| <b>Mental Health</b> |                     |     |        |
|                      | Employment Services | 167 | 100.0% |

## Consumer Satisfaction Survey (Ba

(Based on 36 FY13 Surveys)



## **Client Demographics**

| Age               | #        | %      | St       | ate Avg | Gender                          | #         | %       | State Avg    |
|-------------------|----------|--------|----------|---------|---------------------------------|-----------|---------|--------------|
| 18-25             | 11       | 7%     |          | 16%     | Male                            | 101       | 60%     | 60%          |
| 26-34             | 25       | 15%    |          | 23%     | Female 🔀                        | 66        | 40%     | 40%          |
| 35-44             | 36       | 22%    |          | 20%     |                                 |           |         |              |
| 45-54             | 50       | 30%    |          | 24%     |                                 |           |         |              |
| 55-64             | 42       | 25%    | _        | 14%     | Race                            | #         | %       | State Avg    |
| 65+               | 3        | 2%     |          | 4%      | White/Caucasian                 | 129       | 77%     | <b>▲</b> 65% |
|                   |          |        |          |         | Black/African American          | 28        | 17%     | 17%          |
| <b>Ethnicity</b>  | #        | %      | Stat     | te Avg  | Other                           | 6         | 4%      | 14%          |
| Non-Hispanic      | 158      | 95%    | <u> </u> | 75%     | Asian                           | 3         | 2%      | 1%           |
| Hisp-Puerto Rican | 8        | 5%     |          | 12%     | Hawaiian/Other Pacific Islander | 1         | 1%      | 0%           |
| Hispanic-Other    | 1        | 1%     |          | 6%      | Am. Indian/Native Alaskan       |           |         | 1%           |
| Hispanic-Cuban    |          |        |          | 0%      | Multiple Races                  |           |         | 1%           |
| ·                 |          |        |          |         | Unknown                         |           |         | 3%           |
| Hispanic-Mexican  |          |        |          | 0%      |                                 |           |         |              |
| Unknown           |          |        |          | 6%      |                                 |           |         |              |
|                   | Jnique C | lients | St       | ate Avg | ▲ > 10% Over State Avg          | " > 10% l | Jnder S | tate Avg     |

#### **Supported Employment 370270**

Kuhn Employment Opportunities Inc.

Mental Health - Employment Services - Employment Services

# Connecticut Dept of Mental Health and Addiction Services Program Quality Dashboard

Reporting Period: July 2013 - June 2014 (Data as of Sep 16, 2014)

# **Program Activity**

| Measure        | Actual | 1 Yr Ago | Variance % |  |
|----------------|--------|----------|------------|--|
| Unique Clients | 158    | 148      | 7%         |  |
| Admits         | 47     | 36       | 31% 🔺      |  |
| Discharges     | 53     | 36       | 47% 🔺      |  |
| Service Hours  | 4,875  | 4,692    | 4%         |  |

## Recovery

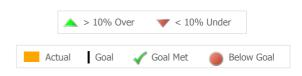


## **Data Submission Quality**

| Data Entry       | Actual | State Avg |
|------------------|--------|-----------|
| Valid NOMS Data  | 100%   | 95%       |
| On-Time Periodic | Actual | State Avg |
| 6 Month Updates  | 100%   | 90%       |

Data Submitted to DMHAS by Month

|            | Jul    | Aug       | Sep      | Oct       | Nov   | Dec | Jan | Feb | Mar | Apr | May | Jun | % Months Submitted |
|------------|--------|-----------|----------|-----------|-------|-----|-----|-----|-----|-----|-----|-----|--------------------|
| Admissions |        |           |          |           |       |     |     |     |     |     |     |     | 100%               |
| Discharges |        |           |          |           |       |     |     |     |     |     |     |     | 100%               |
| Services   |        |           |          |           |       |     |     |     |     |     |     |     | 100%               |
|            | 1 or m | ore Recoi | rds Subr | nitted to | DMHAS | ;   |     |     |     |     |     |     |                    |



<sup>\*</sup> State Avg based on 40 Active Employment Services Programs

#### **Voc Mentor Program 307-272**

Kuhn Employment Opportunities Inc.

Mental Health - Employment Services - Employment Services

Connecticut Dept of Mental Health and Addiction Services Program Quality Dashboard

Reporting Period: July 2013 - June 2014 (Data as of Sep 16, 2014)

# **Program Activity**

| Measure        | Actual | 1 Yr Ago | Variance % |   |
|----------------|--------|----------|------------|---|
| Unique Clients | 11     | 11       | 0%         |   |
| Admits         | 3      | 1        | 200%       | • |
| Discharges     | 1      | 3        | -67%       | • |
| Service Hours  | 196    | 362      | -46%       | • |

## Recovery

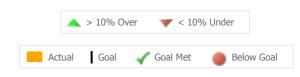


## **Data Submission Quality**



Data Submitted to DMHAS by Month





<sup>\*</sup> State Avg based on 40 Active Employment Services Programs