#### **FSW Inc.**

Bridgeport, CT

# Connecticut Dept of Mental Health and Addiction Services Provider Quality Dashboard

Reporting Period: July 2013 - June 2014 (Data as of Sep 16, 2014)

## **Provider Activity**



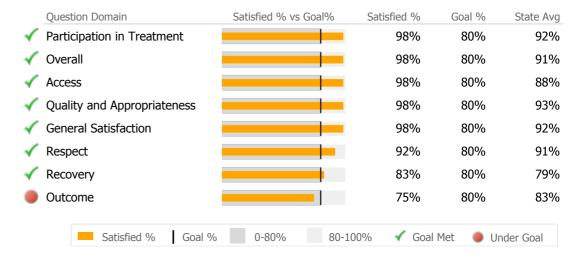


#### Clients by Level of Care

Program Type	#	%		
<b>Mental Health</b>				
	Community Support		108	100.0%

#### Consumer Satisfaction Survey

(Based on 59 FY13 Surveys)



## **Client Demographics**

Age		#	%	State Avg	Gender	#	%	State Avg
18-25	1	1	1%	<b>▼</b> 16%	Female 🔠	55	51%	<b>40%</b>
26-34	i	16	15%	23%	Male	53	49%	<b>▼</b> 60%
35-44	•	26	24%	20%				
45-54		31	29%	24%				
55-64	Ė	26	24%	14%	Race	#	%	State Avg
65+	•	8	7%	4%	White/Caucasian	63	58%	65%
					Black/African American 📙	32	30%	<b>17%</b>
<b>Ethnicity</b>		#	%	State Avg	Other	9	8%	14%
Non-Hispanic		74	69%	75%	Unknown	3	3%	3%
Hisp-Puerto Rican		25	23%	<b>12</b> %	Asian	1	1%	1%
Hispanic-Other	-	5	5%	6%	Am. Indian/Native Alaskan			1%
Unknown		4	4%	6%	Multiple Races			1%
			170		Hawaiian/Other Pacific Islander			0%
Hispanic-Cuban				0%				
Hispanic-Mexican				0%				
				_				
		Unique C	lients	State Avg	▲ > 10% Over State Avg	> 10% (	Inder S	tate Avg

#### **Community Supp Prog107280**

FSW Inc.

Mental Health - Community Support - CSP

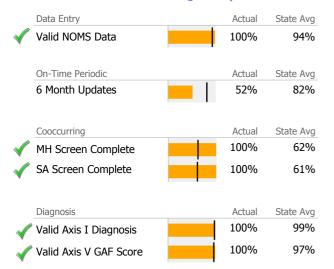
## Connecticut Dept of Mental Health and Addiction Services Program Quality Dashboard

Reporting Period: July 2013 - June 2014 (Data as of Sep 16, 2014)

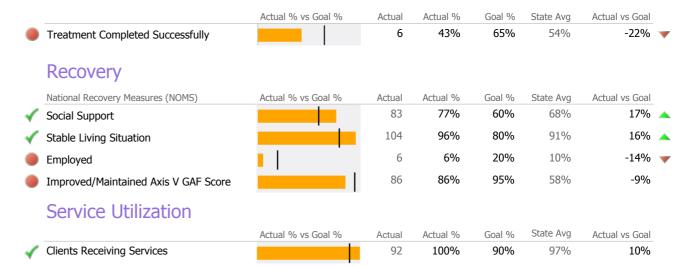
## **Program Activity**

Measure	Actual	1 Yr Ago	Variance %	
Unique Clients	108	110	-2%	
Admits	19	81	-77%	•
Discharges	16	24	-33%	•
Service Hours	2,057	1,990	3%	

## **Data Submission Quality**



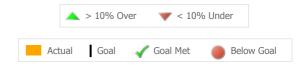
### **Discharge Outcomes**



## Data Submitted to DMHAS by Month

1 or more Records Submitted to DMHAS

	Jul	Aug	Sep	Oct	Nov	Dec	Jan	Feb	Mar	Apr	May	Jun	% Months Submitted
Admissions													75%
Discharges													67%
Services													100%



<sup>\*</sup> State Avg based on 40 Active CSP Programs