Family and Childrens Agency Inc

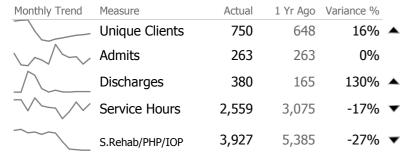
▲ > 10% Over 1 Yr Ago

Norwalk, CT

Connecticut Dept of Mental Health and Addiction Services Provider Quality Dashboard

Reporting Period: July 2013 - June 2014 (Data as of Sep 16, 2014)

Provider Activity



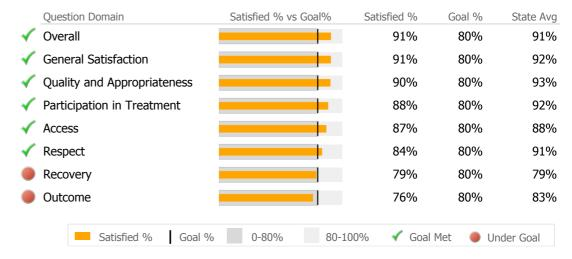
Clients by Level of Care

> 10% Under 1Yr Ago

Program Type	Level of Care Type	#	%
Mental Heal	th		
	Social Rehabilitation	611	72.7%
	Case Management	98	11.7%
Addiction			
	Outpatient	83	9.9%
	IOP	49	5.8%

Consumer Satisfaction Survey (Based

(Based on 108 FY13 Surveys)



Client Demographics

Age	#	%	State Avg	Gender	#	%	State Avg
18-25	67	9%	16%	Male	453	61%	60%
26-34	137	19%	23%	Female	295	39%	40%
35-44	149	20%	20%				
45-54	231	31%	24%				
55-64	123	17%	14%	Race	#	%	State Avg
65+	27	4%	4%	Black/African American	307	41%	17%
•				White/Caucasian 📙 📗	224	30%	▼ 65%
Ethnicity	#	%	State Avg	Other 📙	154	21%	14%
Non-Hispanic	499	67%	75%	Unknown	42	6%	3%
Hispanic-Other	98	13%	6%	Multiple Races	16	2%	1%
Hisp-Puerto Rican	77	10%	12%	Am. Indian/Native Alaskan	4	1%	1%
Unknown	60	8%	6%	Asian	2	0%	1%
Į.				Hawaiian/Other Pacific Islander	1	0%	0%
Hispanic-Mexican	9	1%	0%				
Hispanic-Cuban	7	1%	0%				
	Unique C	Clients	State Avg	▲ > 10% Over State Avg	> 10% L	Inder S	tate Avg

Early Intervention 291

Family and Childrens Agency Inc

Addiction - Outpatient - Standard Outpatient

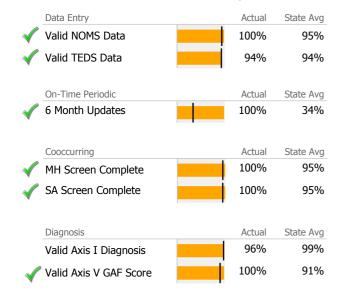
Connecticut Dept of Mental Health and Addiction Services Program Quality Dashboard

Reporting Period: July 2013 - June 2014 (Data as of Sep 16, 2014)

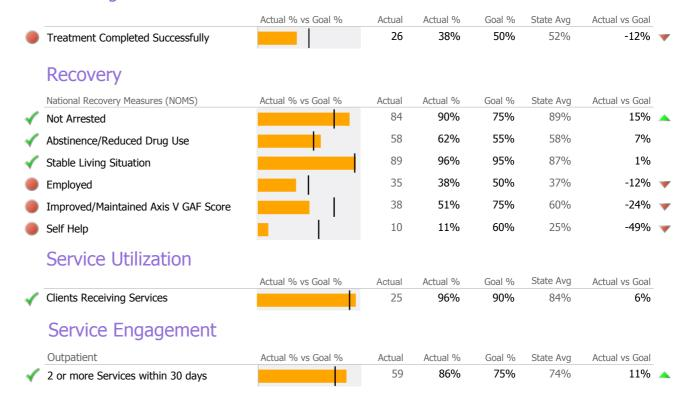
Program Activity

Measure	Actual	1 Yr Ago	Variance %
Unique Clients	83	78	6%
Admits	76	70	9%
Discharges	68	69	-1%
Service Hours	1,235	1,415	-13%

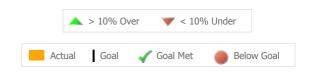
Data Submission Quality



Discharge Outcomes



	Jul	Aug	Sep	Oct	Nov	Dec	Jan	Feb	Mar	Apr	May	Jun	% Months Submitted
Admissions													100%
Discharges													100%
Services													100%
	1 or m	ore Reco	rds Subn	nitted to	DMHAS								



^{*} State Avg based on 117 Active Standard Outpatient Programs

Hmls Outrch/CM 105294

Family and Childrens Agency Inc

Mental Health - Case Management - Outreach & Engagement

Connecticut Dept of Mental Health and Addiction Services Program Quality Dashboard

Reporting Period: July 2013 - June 2014 (Data as of Sep 16, 2014)

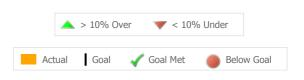
Program Activity

Measure	Actual	1 Yr Ago	Variance %	
Unique Clients	88	89	-1%	
Admits	39	36	8%	
Discharges	16	39	-59% ▼	
Service Hours	377	343	10%	

Service Engagement



		Jul	Aug	Sep	Oct	Nov	Dec	Jan	Feb	Mar	Apr	May	Jun	% Months Submitted
Admission	S													92%
Discharges	S													75%
Services														58%
		1 or mo	ore Recor	ds Subr	nitted to	DMHAS								



^{*} State Avg based on 41 Active Outreach & Engagement Programs

Next Step Supportive Hsg105551

Family and Childrens Agency Inc

Mental Health - Case Management - Supportive Housing - Scattered Site

Connecticut Dept of Mental Health and Addiction Services Program Quality Dashboard

Reporting Period: July 2013 - June 2014 (Data as of Sep 16, 2014)

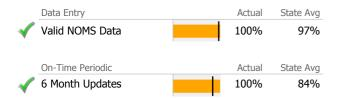
Program Activity

Measure	Actual	1 Yr Ago	Variance %	
Unique Clients	10	9	11%	•
Admits	2	1	100%	•
Discharges	-	1	-100%	•
Service Hours	139	170	-18%	•

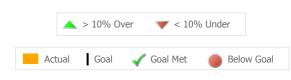
Recovery

Service Utilization						
	Actual % vs Goal %	Actual	Actual %	Goal %	State Avg	Actual vs Goal

Data Submission Quality







^{*} State Avg based on 67 Active Supportive Housing – Scattered Site Programs

Project Reward- IOP Prgm 985201

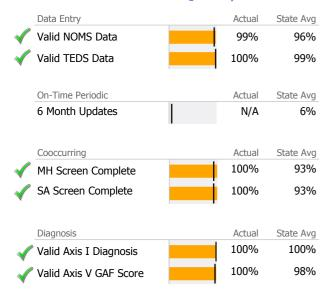
Family and Childrens Agency Inc Addiction - IOP - Standard IOP Connecticut Dept of Mental Health and Addiction Services Program Quality Dashboard

Reporting Period: July 2013 - June 2014 (Data as of Sep 16, 2014)

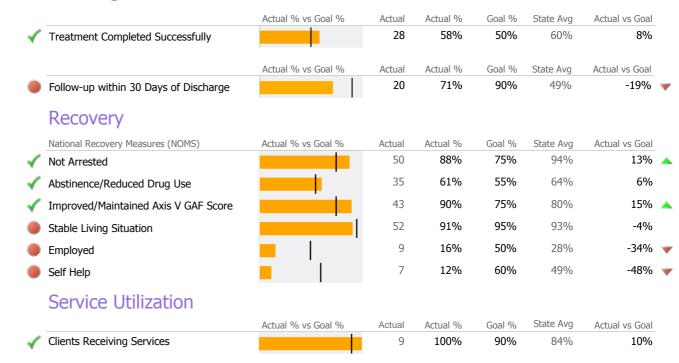
Program Activity

Measure	Actual	1 Yr Ago	Variance %	
Unique Clients	49	65	-25%	▼
Admits	42	58	-28%	•
Discharges	48	56	-14%	•
Service Hours	808	1,147	-30%	•
Social Rehab/PHP/IOP Davs	875	1,170	-25%	•

Data Submission Quality



Discharge Outcomes



	Jul	Aug	Sep	Oct	Nov	Dec	Jan	Feb	Mar	Apr	May	Jun	% Months Submitted
Admissions													100%
Discharges													100%
Services													100%
	1 or mo	re Recor	ds Subn	nitted to	DMHAS	,							



^{*} State Avg based on 50 Active Standard IOP Programs

Social Rehab 105-284

Family and Childrens Agency Inc

Mental Health - Social Rehabilitation - Social Rehabilitation

Connecticut Dept of Mental Health and Addiction Services
Program Quality Dashboard

Goal %

State Avg

Actual vs Goal

Reporting Period: July 2013 - June 2014 (Data as of Sep 16, 2014)

Actual %

Program Activity

Measure	Actual	1 Yr Ago	Variance %
Unique Clients	611	511	20% 🔺
Admits	104	98	6%
Discharges	248	-	
Service Hours	-	-	
Social Rehab/PHP/IOP Days	3,052	4,215	-28% 🔻

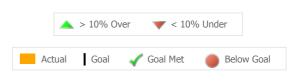
Service Utilization



Actual

Actual % vs Goal %

		Jul	Aug	Sep	Oct	Nov	Dec	Jan	Feb	Mar	Apr	May	Jun	% Months Submitted
Admission	S													100%
Discharge	S													25%
Services														50%
	1	or mor	re Recor	ds Subm	nitted to	DMHAS								



^{*} State Avg based on 39 Active Social Rehabilitation Programs