Fairfield Counseling Services Inc.

Fairfield, CT

Connecticut Dept of Mental Health and Addiction Services Provider Quality Dashboard

Reporting Period: July 2013 - June 2014 (Data as of Sep 16, 2014)

Provider Activity



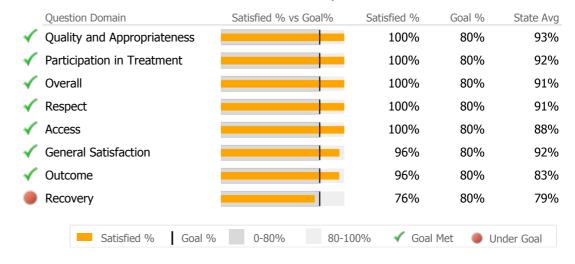


Clients by Level of Care

Program Type	Level of Care Type	#	%
Addiction			
	Outpatient	141	100.0%

Consumer Satisfaction Survey

(Based on 25 FY13 Surveys)



Client Demographics

Age		#	%	State Avg	Gender	#	%	State Avg
18-25		18	13%	16%	Male	84	60%	60%
26-34		22	16%	23%	Female 🔀	57	40%	40%
35-44	ĺ	29	21%	20%				
45-54	•	44	32%	24%				
55-64		18	13%	14%	Race	#	%	State Avg
65+		6	4%	4%	White/Caucasian	116	82%	▲ 65%
					Other	11	8%	14%
Ethnicity		#	%	State Avg	Black/African American	9	6%	▼ 17%
Non-Hispanic		94	67%	75%	Unknown	4	3%	3%
Unknown	•	26	18%	6 %	Asian	1	1%	1%
Hispanic-Other		13	9%	6%	Am. Indian/Native Alaskan			1%
Hisp-Puerto Rican		7	5%	12%	Multiple Races			1%
					Hawaiian/Other Pacific Islander			0%
Hispanic-Mexican		1	1%	0%				
Hispanic-Cuban				0%				
	Un	ique Cl	lients	State Avg	▲ > 10% Over State Avg	> 10% L	Inder S	tate Avg

370 Beach Rd OP 100058

Fairfield Counseling Services Inc.

Addiction - Outpatient - Standard Outpatient

Connecticut Dept of Mental Health and Addiction Services Program Quality Dashboard

Reporting Period: July 2013 - June 2014 (Data as of Sep 16, 2014)

Program Activity

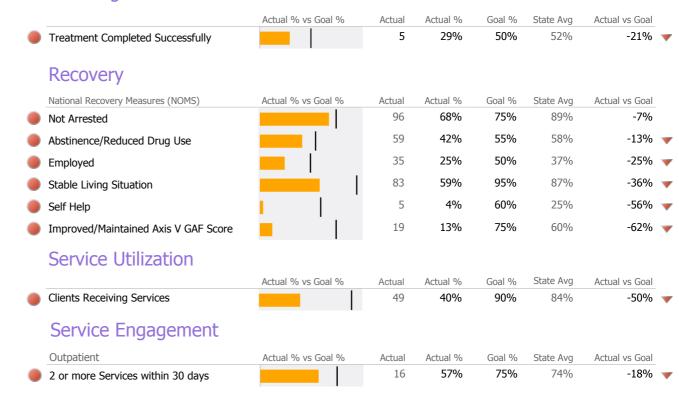
Measure	Actual	1 Yr Ago	Variance %	
Unique Clients	141	160	-12%	\blacktriangledown
Admits	28	58	-52%	•
Discharges	17	50	-66%	•
Service Hours	444	939	-53%	•

Data Submission Quality

Data Entry

Valid NOMS Data	89%	95%
√ Valid TEDS Data	99%	94%
On-Time Periodic	Actual	State Avg
6 Month Updates	1%	34%
Cooccurring	Actual	State Avg
MH Screen Complete	90%	95%
✓ SA Screen Complete	97%	95%
Diagnosis	Actual	State Avg
✓ Valid Axis I Diagnosis	99%	99%
Valid Axis V GAF Score	90%	91%

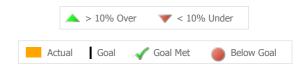
Discharge Outcomes



Data Submitted to DMHAS by Month



State Avg



^{*} State Avg based on 117 Active Standard Outpatient Programs