Evergreen Family Oriented Tree Inc. New Haven, CT

Connecticut Dept of Mental Health and Addiction Services Provider Quality Dashboard

#

122

88

#

143

64

2

1

▼ > 10% Under State Avg

%

۲

▼

58%

42%

%

30% 🔺

1% 🔻

0%

68%

State Avg

State Avg

65%

17%

14%

1%

1%

1%

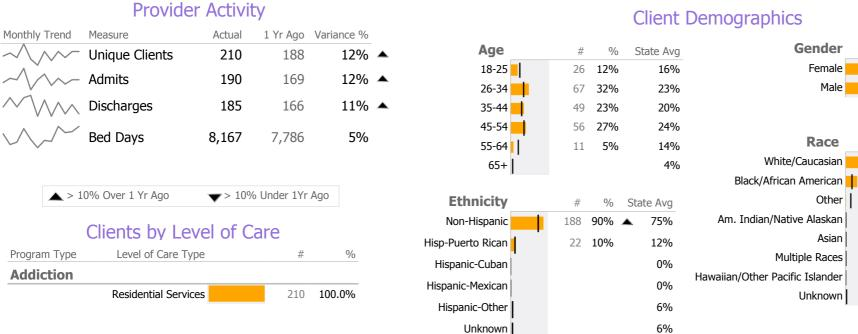
0%

3%

40%

60%

Reporting Period: July 2013 - June 2014 (Data as of Sep 16, 2014)



Survey Data Not Available

 \rightarrow > 10% Over State Avg

Unique Clients State Avg

Evergreen Family Oriented Tree Inc.

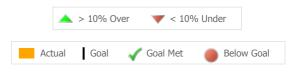
Addiction - Other - ATR

Program Activity

Measure	Actual	1 Yr Ago	Variance %	
Unique Clients	2	1	100%	
Admits	1	-		
Discharges	1	-		

Data Submitted to DMHAS by Month

		Jul	Aug	Sep	Oct	Nov	Dec	Jan	Feb	Mar	Apr	May	Jun	% Months Submitted
Admission	IS													8%
Discharge	S													8%
	1 0	or more	Record	s Submi	tted to I	DMHAS								



* State Avg based on 3 Active ATR Programs

Evergreen Family Oriented Tree Inc. Addiction - Residential Services - Supported Recovery Houses

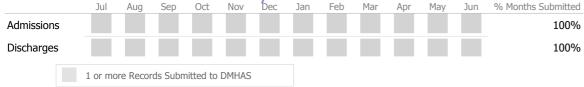
Program Activity

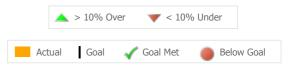
Measure	Actual	1 Yr Ago	Variance %
Unique Clients	122	102	20% 🔺
Admits	111	93	19% 🔺
Discharges	107	90	19% 🔺
Bed Days	4,241	4,230	0%

Data Submission Quality

Data Entry	Actual	State Avg	
Valid NOMS Data	98%	98%	
On-Time Periodic	Actual	State Avg	
6 Month Updates	0%	2%	

Data Submitted to DMHAS by Month





* State Avg based on 39 Active Supported Recovery Houses Programs

Evergreen Family Oriented Tree Inc. Addiction - Residential Services - Supported Recovery Houses

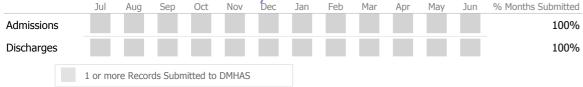
Program Activity

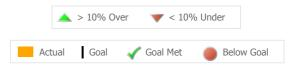
Measure	Actual	1 Yr Ago	Variance %
Unique Clients	88	86	2%
Admits	79	76	4%
Discharges	78	76	3%
Bed Days	3,926	3,556	10%

Data Submission Quality

Data Entry	Actual	State Avg
🗸 Valid NOMS Data	99%	98%
On-Time Periodic	Actual	State Avg
6 Month Updates	0%	2%

Data Submitted to DMHAS by Month





* State Avg based on 39 Active Supported Recovery Houses Programs