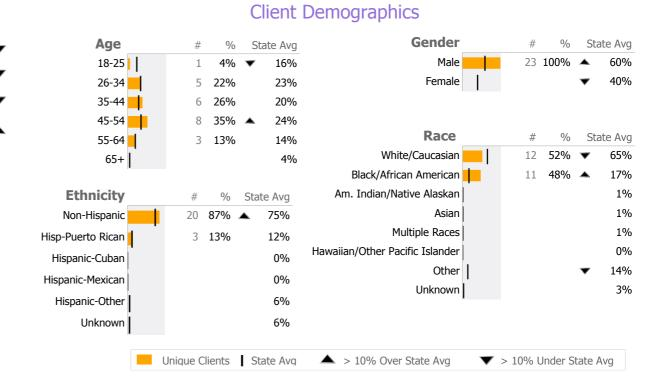
ER Properties LLC

Waterbury, CT

Connecticut Dept of Mental Health and Addiction Services
Provider Quality Dashboard

Reporting Period: July 2013 - June 2014 (Data as of Sep 16, 2014)

Provider Activity 1 Yr Ago Variance % Monthly Trend Measure Actual **Unique Clients** 23 34 -32% ▼ **-53%** ▼ Admits 14 30 10 -62% ▼ Discharges 26 77% 🔺 **Bed Days** 3,821 2,164 ▲ > 10% Over 1 Yr Ago > 10% Under 1Yr Ago Clients by Level of Care Program Type Level of Care Type # % **Addiction Residential Services** 23 100.0%



Survey Data Not Available

MADIS Irion Street Recovery House

ER Properties LLC

Addiction - Residential Services - Supported Recovery Houses

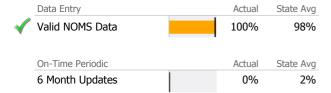
Connecticut Dept of Mental Health and Addiction Services Program Quality Dashboard

Reporting Period: July 2013 - June 2014 (Data as of Sep 16, 2014)

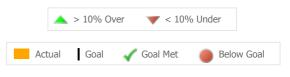
Program Activity

Measure	Actual	1 Yr Ago	Variance %	
Unique Clients	9	14	-36%	•
Admits	6	12	-50%	•
Discharges	4	11	-64%	•
Bed Days	1,455	595	145%	•

Data Submission Quality



	Jul	Aug	Sep	Oct	Nov	Dec	Jan	Feb	Mar	Apr	May	Jun	% Months Submitted
Admission	5												25%
Discharges	5												33%
	1 or n	nore Recor	ds Subr	nitted to	DMHAS								



^{*} State Avg based on 39 Active Supported Recovery Houses Programs

MADIS Taylor Street Recovery House/SuppRecHs

ER Properties LLC

Addiction - Residential Services - Supported Recovery Houses

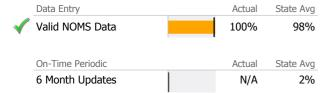
Connecticut Dept of Mental Health and Addiction Services Program Quality Dashboard

Reporting Period: July 2013 - June 2014 (Data as of Sep 16, 2014)

Program Activity

Measure	Actual	1 Yr Ago	Variance %	
Unique Clients	2	9	-78%	•
Admits	-	8	-100%	•
Discharges	2	8	-75%	•
Bed Days	191	254	-25%	•

Data Submission Quality







^{*} State Avg based on 39 Active Supported Recovery Houses Programs

MADIS Walnut Street Recovery House/SuppRecHs

ER Properties LLC

Addiction - Residential Services - Supported Recovery Houses

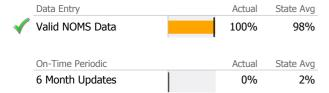
Connecticut Dept of Mental Health and Addiction Services Program Quality Dashboard

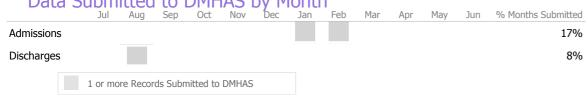
Reporting Period: July 2013 - June 2014 (Data as of Sep 16, 2014)

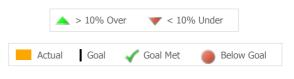
Program Activity

Measure	Actual	1 Yr Ago	Variance %	
Unique Clients	7	11	-36%	•
Admits	3	10	-70%	•
Discharges	1	7	-86%	•
Bed Days	1,612	885	82%	•

Data Submission Quality







^{*} State Avg based on 39 Active Supported Recovery Houses Programs

SRHS House - Waterbury

ER Properties LLC

Addiction - Residential Services - Supported Recovery Houses

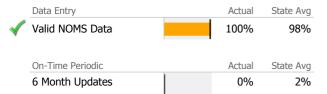
Connecticut Dept of Mental Health and Addiction Services Program Quality Dashboard

Reporting Period: July 2013 - June 2014 (Data as of Sep 16, 2014)


Program Activity

Measure	Actual	1 Yr Ago	Variance %
Unique Clients	5	0	
Admits	5	-	
Discharges	3	-	
Bed Days	563	-	

Data Submission Quality



Data	Jul	Aua	Sep	Oct	Nov	Dec	Jan	Feb	Mar	Apr	Mav	Jun	% Months Submitted
Admissions	Jul	Aug	ССР	Oct	1107	Dec	Jan	1 05	i idi	7.01	1 idy	3011	42%
Discharges													25%
	1 or m	ore Record	ds Subi	mitted to	DMHA:	S							



^{*} State Avg based on 39 Active Supported Recovery Houses Programs