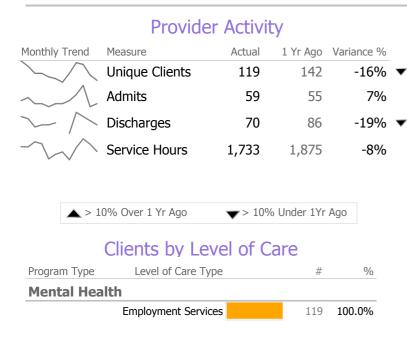
Easter Seal Goodwill Ind. Rehab. Center Inc.

New Haven, CT

Connecticut Dept of Mental Health and Addiction Services Provider Quality Dashboard

Reporting Period: July 2013 - June 2014 (Data as of Sep 16, 2014)





Client Demographics

Age 18-25 26-34 35-44 45-54 55-64 65+

Ethnicity Non-Hispanic Hisp-Puerto Rican Hispanic-Other Hispanic-Cuban Hispanic-Mexican

Unknown

	#	%	State Avg	Gender		#	%	Sta	ate Avg
	19	16%	16%	Female		62	52%	۸	40%
	23	19%	23%	Male		57	48%	▼	60%
	22	18%	20%						
	30	25%	24%						
	24	20%	14%	Race		#	%	Sta	ate Avg
	1	1%	4%	White/Caucasian		52	44%	▼	65%
				Black/African American		47	39%		17%
	#	%	State Avg	Other <mark> </mark>		12	10%		14%
F	105	88%	▲ 75%	Multiple Races		7	6%		1%
	13	11%	12%	Asian		1	1%		1%
	1	1%	6%	Am. Indian/Native Alaskan					1%
	-	270	0%	Hawaiian/Other Pacific Islander					0%
				Unknown					3%
			0%						
			6%						
ι	Jnique C	lients	State Avg	▲ > 10% Over State Avg	▼ >	> 10% U	nder S	tate /	Avg

Easter Seal Goodwill Ind. Rehab. Center Inc. Mental Health - Employment Services - Employment Services

Connecticut Dept of Mental Health and Addiction Services Program Quality Dashboard

Reporting Period: July 2013 - June 2014 (Data as of Sep 16, 2014)

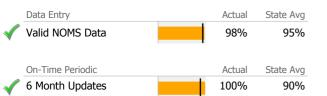
Program Activity

Measure	Actual	1 Yr Ago	Variance %	
Unique Clients	85	113	-25% 🔻	
Admits	40	38	5%	
Discharges	51	69	-26% 🔻	
Service Hours	1,433	1,486	-4%	

Recovery

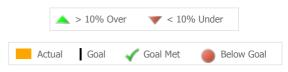
	National Recovery Measures (NOMS)	Actual % vs Goal %	Actual	Actual %	Goal %	State Avg	Actual vs Goal
	Employed		30	34%	35%	37%	-1%
	Service Utilization						
		Actual % vs Goal %	Actual	Actual %	Goal %	State Avg	Actual vs Goal
\checkmark	Clients Receiving Services		37	100%	90%	94%	10%

Data Submission Quality



Data Submitted to DMHAS by Month

	Jul	Aug	Sep	Oct	Nov	Dec	Jan	Feb	Mar	Apr	May	Jun	% Months Submitted
Admissions													100%
Discharges													92%
Services													100%
	1 or mo	re Recor	ds Subr	nitted to	DMHAS	;							



* State Avg based on 40 Active Employment Services Programs

Easter Seal Goodwill Ind. Rehab. Center Inc. Mental Health - Employment Services - Employment Services

Connecticut Dept of Mental Health and Addiction Services Program Quality Dashboard

Reporting Period: July 2013 - June 2014 (Data as of Sep 16, 2014)

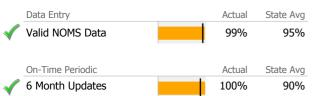
Program Activity

Measure	Actual	1 Yr Ago	Variance %
Unique Clients	34	32	6%
Admits	19	17	12% 🔺
Discharges	19	17	12% 🔺
Service Hours	300	390	-23% 🔻

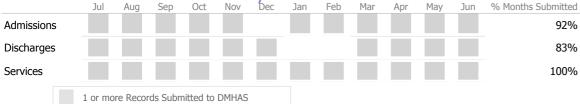
Recovery

,						
National Recovery Measures (NOMS)	Actual % vs Goal %	Actual	Actual %	Goal %	State Avg	Actual vs Goal
Employed		12	34%	35%	37%	-1%
Service Utilization						
	Actual % vs Goal %	Actual	Actual %	Goal %	State Avg	Actual vs Goal
Clients Receiving Services		14	88%	90%	94%	-2%

Data Submission Quality



Data Submitted to DMHAS by Month



	> 10% 0	ver 🔻 < 1	.0% Under	
Actual	Goal	🖌 Goal Met	Belo	w Goal

* State Avg based on 40 Active Employment Services Programs