Day Kimball Hospital

Putnam, CT

Connecticut Dept of Mental Health and Addiction Services
Provider Quality Dashboard

Reporting Period: July 2013 - June 2014 (Data as of Sep 16, 2014)

Provider Activity

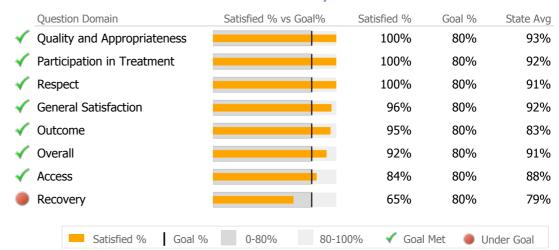




Clients by Level of Care

Program Type	Level of Care Type	#	%	
Mental Health				
	Outpatient		402	99.3%
	Inpatient Services		3	0.7%

Consumer Satisfaction Survey (Based on 25 FY13 Surveys)



Client Demographics

Age	#	%	State Avg	Gender	#	%	Sta	te Avg
18-25	44	13%	16%	Female	247	61%	_	40%
26-34	64	18%	23%	Male	158	39%	▼	60%
35-44	59	17%	20%					
45-54	79	23%	24%					
55-64	52	15%	14%	Race	#	%	Sta	te Avg
65+	50	14%	4%	White/Caucasian	396	98%	_	65%
				Black/African American	4	1%	•	17%
Ethnicity	#	%	State Avg	Other	2	0%	•	14%
Non-Hispanic	385	95%	▲ 75%	Unknown	2	0%		3%
Unknown	18	4%	6%	Am. Indian/Native Alaskan	1	0%		1%
Hispanic-Other	2	0%	6%	Asian				1%
Hispanic-Cuban			0%	Multiple Races				1%
·			0%	Hawaiian/Other Pacific Islander				0%
Hispanic-Mexican								
Hisp-Puerto Rican			▼ 12%					
	Unique C	lients	State Avg	▲ > 10% Over State Avg	> 10% \	Jnder St	tate A	vg
			-					

320 Pomfret AIP 414-110

Day Kimball Hospital

Mental Health - Inpatient Services - Acute Psychiatric

Connecticut Dept of Mental Health and Addiction Services Program Quality Dashboard

Reporting Period: July 2013 - June 2014 (Data as of Sep 16, 2014)

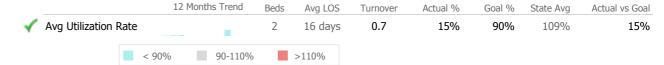
Program Activity

Measure	Actual	1 Yr Ago	Variance %
Unique Clients	3	3	0%
Admits	3	3	0%
Discharges	3	3	0%
Bed Days	36	3	1100% 🔺

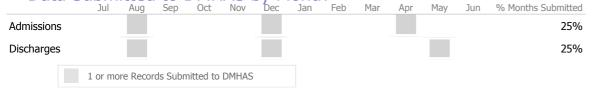
Discharge Outcomes

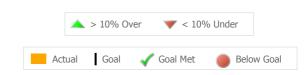


Bed Utilization



Data Submitted to DMHAS by Month





^{*} State Avg based on 26 Active Acute Psychiatric Programs

Pomfret St-1st Init-OP414-210X

Day Kimball Hospital

Mental Health - Outpatient - Standard Outpatient

Connecticut Dept of Mental Health and Addiction Services Program Quality Dashboard

Reporting Period: July 2013 - June 2014 (Data as of Sep 16, 2014)

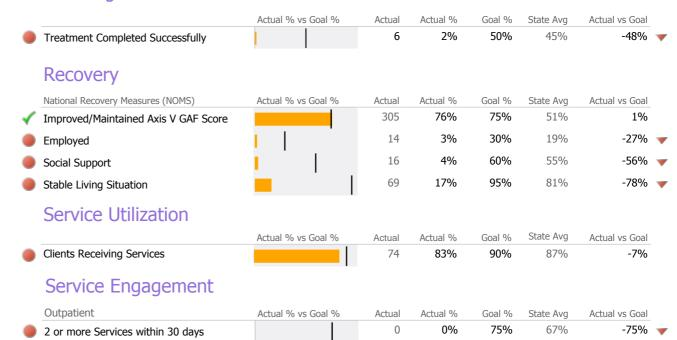
Program Activity

Measure	Actual	1 Yr Ago	Variance %	
Unique Clients	402	433	-7%	
Admits	1	69	-99%	•
Discharges	313	32	878%	•
Service Hours	496	565	-12%	•

Data Submission Quality

8%
Avg
6%
Avg
0%
7%
Avg
8%
1%

Discharge Outcomes



Data Submitted to DMHAS by Month





^{*} State Avg based on 91 Active Standard Outpatient Programs