Coram Deo

Monthly Trend

Program Type

Addiction

New Britain, CT

▲ > 10% Over 1 Yr Ago

Reporting Period: July 2013 - June 2014 (Data as of Sep 16, 2014)

Provider Activity							С	lient	Demographics				
Measure	Actual	1 Yr Ago	Variance %						5				
Unique Clients	80	83	-4%	Age	#	%	St	tate Avg	Gender	#	%	Sta	ate Avg
Admits	73	76	-4%	18-25	12	15%		16%	Female	80	100%	▲	40%
				26-34	22	28%		23%	Male			▼	60%
Discharges	82	76	8%	35-44	28	35%		20%					
Red Dava	4 210	1 1 7 7	10/	45-54	16	20%		24%					
Bed Days	4,218	4,177	1%	55-64	2	3%	\mathbf{v}	14%	Race	#	%	Sta	ate Avg
				65+				4%	White/Caucasian	72	90%		65%
									Black/African American	4	5%	▼	17%
10% Over 1 Yr Ago	▼> 10%	6 Under 1Yr	Ago	Ethnicity	#	%	Sta	te Avg	Other	4	5%		14%
				Non-Hispanic	73	91%		75%	Am. Indian/Native Alaskan				1%
Clients by Le	evel of C	are		Hisp-Puerto Rican	7	9%		12%	Asian				1%
e Level of Care Ty	уре	#	%	Hispanic-Cuban				0%	Multiple Races				1%
									Hawaiian/Other Pacific Islander				0%
Residential Servi	ices	80	100.0%	Hispanic-Mexican				0%	Unknown				3%
				Hispanic-Other				6%					
				Unknown				6%					
				<u></u> ι	Inique C	lients	St	ate Avg	▲ > 10% Over State Avg ▼	> 10% U	nder S	tate A	vg

Survey Data Not Available

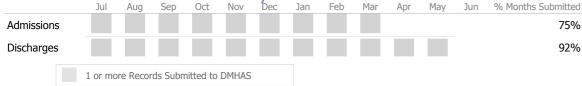
Program Activity

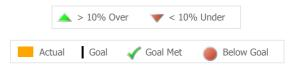
Measure	Actual	1 Yr Ago	Variance %
Unique Clients	36	44	-18% 🔻
Admits	31	41	-24% 🔻
Discharges	37	39	-5%
Bed Days	1,994	2,196	-9%

Data Submission Quality

Data	Entry	Actual	State Avg	
🥖 Valic	NOMS Data	100%	98%	
		I		
On-T	ime Periodic	 Actual	State Avg	
6 Mc	onth Updates	0%	2%	

Data Submitted to DMHAS by Month





* State Avg based on 39 Active Supported Recovery Houses Programs

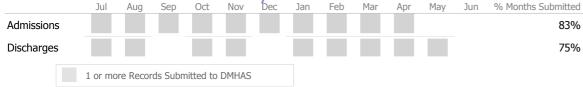
Program Activity

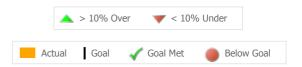
Measure	Actual	1 Yr Ago	Variance %
Unique Clients	31	38	-18% 🔻
Admits	28	33	-15% 🔻
Discharges	30	36	-17% 🔻
Bed Days	1,674	1,981	-15% 🔻

Data Submission Quality

Actual	State Avg	
100%	98%	
•		
Actual	State Avg	
0%	2%	
	100% Actual	100% 98% Actual State Avg

Data Submitted to DMHAS by Month





* State Avg based on 39 Active Supported Recovery Houses Programs