Connecticut Counseling Centers Inc.


Norwalk, CT

Connecticut Dept of Mental Health and Addiction Services Provider Quality Dashboard

Reporting Period: July 2013 - June 2014 (Data as of Sep 16, 2014)

Provider Activity



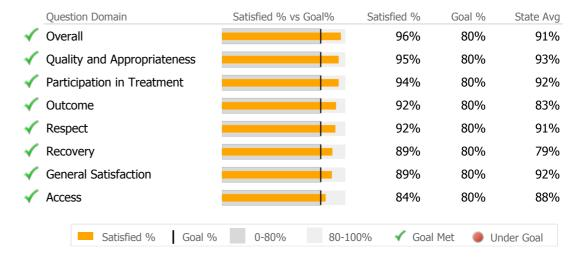


Clients by Level of Care

Program Type	Level of Care Type	#	%
Addiction			
Medicat	ion Assisted Treatment	1,752	100.0%

Consumer Satisfaction Survey

(Based on 401 FY13 Surveys)



Client Demographics

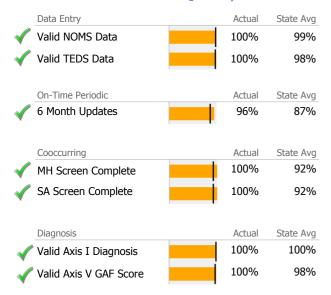
Age		#	%	State Avg	Gender	#	%	State Avg
18-25		195	11%	16%	Male	1,055	60%	60%
26-34	•	549	31%	23%	Female	694	40%	40%
35-44	ĺ	404	23%	20%				
45-54		346	20%	24%				
55-64	<u> </u>	234	13%	14%	Race	#	%	State Avg
65+		24	1%	4%	White/Caucasian	1,529	87%	▲ 65%
					Other	108	6%	14%
Ethnicity		#	%	State Avg	Black/African American	103	6%	▼ 17%
Non-Hispanic		1,350	77%	75%	Am. Indian/Native Alaskan	4	0%	1%
Hisp-Puerto Rican	'	180	10%	12%	Hawaiian/Other Pacific Islander	4	0%	0%
Unknown		162	9%	6%	Asian	3	0%	1%
Hispanic-Other		58	3%	6%	Unknown	1	0%	3%
					Multiple Races			1%
Hispanic-Cuban		1	0%	0%				
Hispanic-Mexican		1	0%	0%				
	ıU	nique C	lients	State Avg	▲ > 10% Over State Avg	> 10% L	Inder S	tate Avg

Reporting Period: July 2013 - June 2014 (Data as of Sep 16, 2014)

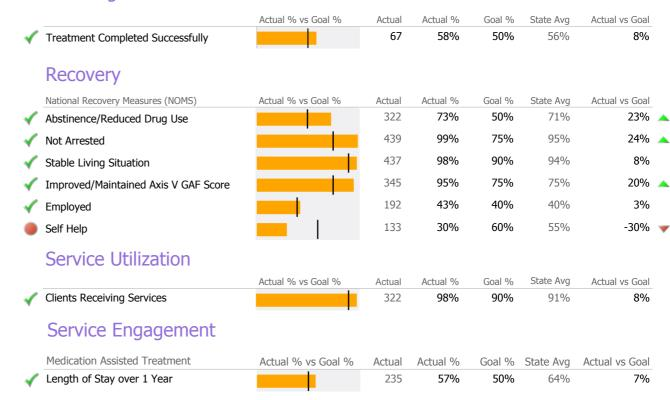
Program Activity

Measure	Actual	1 Yr Ago	Variance %	
Unique Clients	409	396	3%	
Admits	178	161	11%	•
Discharges	116	176	-34%	•
Service Hours	5,408	5,699	-5%	

Data Submission Quality



Discharge Outcomes



Data Submitted to DMHAS by Month

	Jul	Aug	Sep	Oct	Nov	Dec	Jan	Feb	Mar	Apr	May	Jun	% Months Submitted
Admissions													100%
Discharges													100%
Services													100%
	1 or mo	ore Reco	rds Subn	nitted to	DMHAS								



^{*} State Avg based on 26 Active Methadone Maintenance Programs

Norwalk MM 900515

Connecticut Counseling Centers Inc.

Addiction - Medication Assisted Treatment - Methadone Maintenance

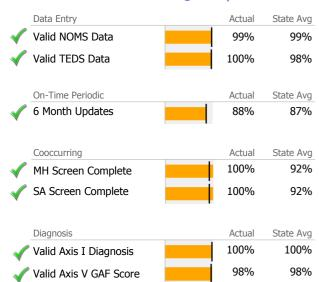
Connecticut Dept of Mental Health and Addiction Services Program Quality Dashboard

Reporting Period: July 2013 - June 2014 (Data as of Sep 16, 2014)

Program Activity

Measure	Actual	1 Yr Ago	Variance %
Unique Clients	218	224	-3%
Admits	52	52	0%
Discharges	58	53	9%
Service Hours	4,302	5,407	-20%

Data Submission Quality

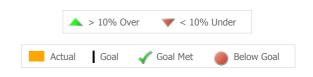


Discharge Outcomes



Data Submitted to DMHAS by Month

	Jul	Aug	Sep	Oct	Nov	Dec	Jan	Feb	Mar	Apr	May	Jun	% Months Submitted
Admissions													100%
Discharges													100%
Services													100%
	1 or mo	ore Reco	rds Subn	nitted to	DMHAS								



^{*} State Avg based on 26 Active Methadone Maintenance Programs

Waterbury MM 100447

Connecticut Counseling Centers Inc.

Addiction - Medication Assisted Treatment - Methadone Maintenance

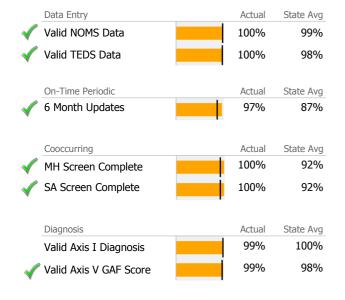
Connecticut Dept of Mental Health and Addiction Services Program Quality Dashboard

Reporting Period: July 2013 - June 2014 (Data as of Sep 16, 2014)

Program Activity

Measure	Actual	1 Yr Ago	Variance %	
Unique Clients	1,131	1,110	2%	
Admits	302	371	-19%	•
Discharges	265	287	-8%	
Service Hours	14,573	13,937	5%	

Data Submission Quality

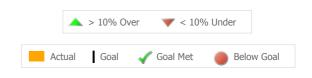


Discharge Outcomes



Data Submitted to DMHAS by Month

	Jul	Aug	Sep	Oct	Nov	Dec	Jan	Feb	Mar	Apr	May	Jun	% Months Submitted
Admissions													100%
Discharges													100%
Services													100%
	1 or mo	ore Reco	rds Subn	nitted to	DMHAS								



^{*} State Avg based on 26 Active Methadone Maintenance Programs