Catholic Charities of Fairfield County Inc.

Bridgeport, CT

Connecticut Dept of Mental Health and Addiction Services
Provider Quality Dashboard

Reporting Period: July 2013 - June 2014 (Data as of Sep 16, 2014)

Provider Activity



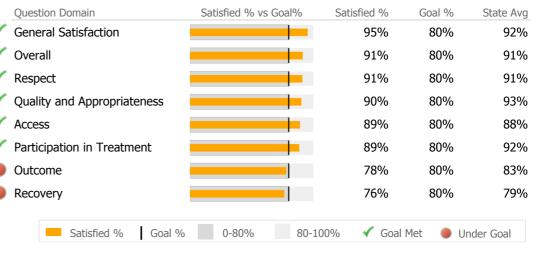


Clients by Level of Care

Program Type	Level of Care Type	#	%
Mental Hea	lth		
	Social Rehabilitation	219	49.2%
	Community Support	147	33.0%
	Case Management	65	14.6%
	Recovery Support	14	3.1%

Consumer Satisfaction Survey (Bas

(Based on 150 FY13 Surveys)



Client Demographics

Age	#	%	State Avg	Gender	#	%	State Avg
18-25	39	10%	16%	Female 📕	191	50%	40%
26-34	39	10%	▼ 23%	Male	189	50%	60%
35-44	64	17%	20%				
45-54	122	32%	24%				
55-64	89	23%	14%	Race	#	%	State Avg
65+	27	7%	4%	White/Caucasian	291	77%	▲ 65%
,				Black/African American	49	13%	17%
Ethnicity	#	%	State Avg	Other	27	7%	14%
Non-Hispanic	335	88%	▲ 75%	Asian	7	2%	1%
Hisp-Puerto Rican	24	6%	12%	Unknown	4	1%	3%
Hispanic-Other	14	4%	6%	Am. Indian/Native Alaskan	1	0%	1%
Unknown	5	1%	6%	Multiple Races	1	0%	1%
				Hawaiian/Other Pacific Islander			0%
Hispanic-Mexican	2	1%	0%				
Hispanic-Cuban			0%				
	Unique (Clients	State Avg	▲ > 10% Over State Avg	′ > 10% L	Jnder S	tate Avg

Conger House Next Step502562

Catholic Charities of Fairfield County Inc.

Mental Health - Case Management - Supportive Housing - Development

Connecticut Dept of Mental Health and Addiction Services Program Quality Dashboard

Goal %

State Avg

Actual vs Goal

Reporting Period: July 2013 - June 2014 (Data as of Sep 16, 2014)

Actual %

Program Activity

Measure	Actual	1 Yr Ago	Variance %	
Unique Clients	13	9	44%	•
Admits	5	6	-17%	•
Discharges	2	1	100%	•
Service Hours	486	170	187%	•

Recovery

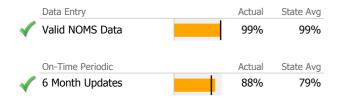
National Recovery Measures (NOMS)

\	Stable Living Situation		11	85%	85%	90%	0%
	Service Utilization						
		Actual % vs Goal %	Actual	Actual %	Goal %	State Avg	Actual vs Goal
1	Clients Receiving Services		11	100%	90%	92%	10%

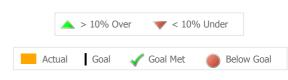
Actual

Actual % vs Goal %

Data Submission Quality







^{*} State Avg based on 53 Active Supportive Housing – Development Programs

CSP/RP Prog502285

Catholic Charities of Fairfield County Inc.

Mental Health - Community Support - CSP


Connecticut Dept of Mental Health and Addiction Services Program Quality Dashboard

Reporting Period: July 2013 - June 2014 (Data as of Sep 16, 2014)

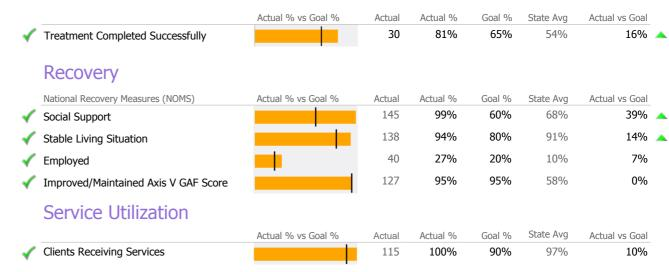
Program Activity

Measure	Actual	1 Yr Ago	Variance %	
Unique Clients	147	164	-10%	
Admits	29	121	-76%	•
Discharges	37	52	-29%	•
Service Hours	4,528	4,797	-6%	

Data Submission Quality



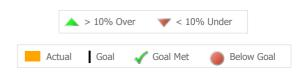
Discharge Outcomes



Data Submitted to DMHAS by Month

1 or more Records Submitted to DMHAS

	Jul	Aug	Sep	Oct	Nov	Dec	Jan	Feb	Mar	Apr	May	Jun	% Months Submitted
Admissions													92%
Discharges													83%
Services													100%



^{*} State Avg based on 40 Active CSP Programs

FUSE 502557

Catholic Charities of Fairfield County Inc.

Mental Health - Case Management - Supportive Housing - Scattered Site

Connecticut Dept of Mental Health and Addiction Services
Program Quality Dashboard

Reporting Period: July 2013 - June 2014 (Data as of Sep 16, 2014)

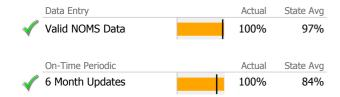
Program Activity

Measure	Actual	1 Yr Ago	Variance %	
Unique Clients	28	20	40%	•
Admits	11	1	1000%	•
Discharges	3	3	0%	
Service Hours	1,202	599	101%	•

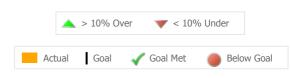
Recovery

4	Clients Receiving Services		25	100%	90%	93%	10%	
		Actual % vs Goal %	Actual	Actual %	Goal %	State Avg	Actual vs Goal	
	Service Utilization							
4	Stable Living Situation		27	96%	85%	89%	11%	4
	National Recovery Measures (NOMS)	Actual % vs Goal %	Actual	Actual %	Goal %	State Avg	Actual vs Goal	

Data Submission Quality







^{*} State Avg based on 67 Active Supportive Housing – Scattered Site Programs

Mentoring 502-281

Catholic Charities of Fairfield County Inc.

Mental Health - Recovery Support - Peer Based Mentoring

Connecticut Dept of Mental Health and Addiction Services Program Quality Dashboard

Reporting Period: July 2013 - June 2014 (Data as of Sep 16, 2014)

Program Activity

Measure	Actual	1 Yr Ago	Variance %	
Unique Clients	14	12	17%	•
Admits	3	5	-40%	•
Discharges	7	1	600%	•

Data Submitted to DMHAS by Month

Jul Aug Sep Oct Nov Dec Jan Feb Mar Apr May Jun % Months Submitted

Admissions

Discharges

17%





^{*} State Avg based on 2 Active Peer Based Mentoring Programs

New Heights Soc Re 502-280

Catholic Charities of Fairfield County Inc.

Mental Health - Social Rehabilitation - Social Rehabilitation

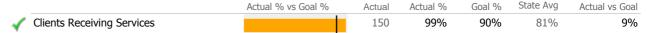
Connecticut Dept of Mental Health and Addiction Services Program Quality Dashboard

Reporting Period: July 2013 - June 2014 (Data as of Sep 16, 2014)

Program Activity

Measure	Actual	1 Yr Ago	Variance %	
Unique Clients	219	228	-4%	
Admits	74	70	6%	
Discharges	68	85	-20%	•
Service Hours	-	-		
Social Rehab/PHP/IOP Days	6,503	7,734	-16%	•

Service Utilization



	Jul	Aug	Sep	Oct	Nov	Dec	Jan	Feb	Mar	Apr	May	Jun	% Months Submitted
Admissions	5												100%
Discharges	5												17%
Services													100%
	1 or n	nore Reco	rds Subr	mitted to	DMHAS								



^{*} State Avg based on 39 Active Social Rehabilitation Programs

Next Steps Supportive Hsg, Bridgeport

Catholic Charities of Fairfield County Inc.

Mental Health - Case Management - Supportive Housing - Development

Connecticut Dept of Mental Health and Addiction Services Program Quality Dashboard

Reporting Period: July 2013 - June 2014 (Data as of Sep 16, 2014)

Program Activity

Measure	Actual	1 Yr Ago	Variance %
Unique Clients	16	15	7%
Admits	2	-	
Discharges	1	1	0%
Service Hours	1.481	424	249%

Recovery



Data Submission Quality

Data Entry	,	Actual	State Avg
Valid NOMS Data		98%	99%
On-Time Periodic	,	Actual	State Avg
√ 6 Month Updates	1	.00%	79%





^{*} State Avg based on 53 Active Supportive Housing – Development Programs

PILOTS Scattered Site 502-553

Catholic Charities of Fairfield County Inc.

Mental Health - Case Management - Supportive Housing - Scattered Site

Connecticut Dept of Mental Health and Addiction Services
Program Quality Dashboard

Goal %

State Avg

Actual vs Goal

Reporting Period: July 2013 - June 2014 (Data as of Sep 16, 2014)

Actual %

Actual

Program Activity

Measure	Actual	1 Yr Ago	Variance %
Unique Clients	8	7	14%
Admits	1	-	
Discharges	1	-	
Service Hours	712	581	23% 🔺

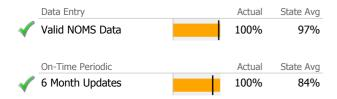
Recovery

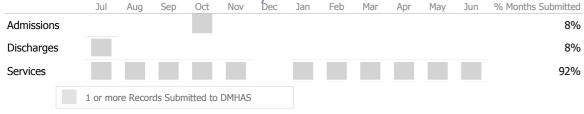
National Recovery Measures (NOMS)

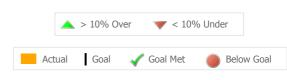


Actual % vs Goal %

Data Submission Quality







^{*} State Avg based on 67 Active Supportive Housing – Scattered Site Programs