Connecticut Dept of Mental Health and Addiction Services
Provider Quality Dashboard

Reporting Period: July 2013 - June 2014 (Data as of Sep 16, 2014)

# **Provider Activity**





### Clients by Level of Care

Program Type	Level of Care Type	#	%
Forensic SA			
Foren	sics Community-based	1,530	63.1%
Addiction			
	Outpatient	465	19.2%
	Case Management	415	17.1%
Mental Health	1		
	Case Management	15	0.6%

## Consumer Satisfaction Survey (Based on 150 FY13 Surveys)



## **Client Demographics**

Age		#	%	State Avg	Gender	#	%	State Avg
18-25		606	26%	16%	Male	1,826	78%	<b>60%</b>
26-34	İ	650	28%	23%	Female	526	22%	<b>▼</b> 40%
35-44	Í	481	20%	20%				
45-54		385	16%	24%				
55-64		175	7%	14%	Race	#	%	State Avg
65+		51	2%	4%	White/Caucasian	971	41%	<b>▼</b> 65%
					Other	675	29%	<b>14%</b>
<b>Ethnicity</b>		#	%	State Avg	Black/African American	641	27%	17%
Non-Hispanic		1,123	48%	<b>▼</b> 75%	Unknown	30	1%	3%
Hisp-Puerto Rican		864	37%	<b>12%</b>	Asian	23	1%	1%
Hispanic-Other		292	12%	6%	Multiple Races	5	0%	1%
Hispanic-Mexican		56	2%	0%	Hawaiian/Other Pacific Islander	5	0%	0%
					Am. Indian/Native Alaskan	4	0%	1%
Unknown		11	0%	6%				
Hispanic-Cuban		8	0%	0%				
		Inique C	lionto	State Avo	▲ > 10% Over State Avg	> 10% [	Indar Si	tate Ava

#### **Cathedral Green Next Steps Supportive Hsg 551**

Catholic Charities - Institute for the Hispanic Fa

Mental Health - Case Management - Supportive Housing - Development

Connecticut Dept of Mental Health and Addiction Services Program Quality Dashboard

Reporting Period: July 2013 - June 2014 (Data as of Sep 16, 2014)

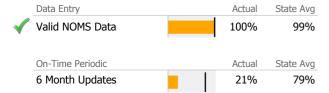
# **Program Activity**

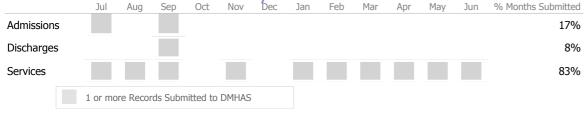
Measure	Actual	1 Yr Ago	Variance %	
Unique Clients	15	15	0%	
Admits	2	1	100%	•
Discharges	1	2	-50%	•
Service Hours	346	335	3%	

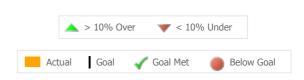
### Recovery



## **Data Submission Quality**







<sup>\*</sup> State Avg based on 53 Active Supportive Housing – Development Programs

#### **Hispanic Alcohol Program 630200**

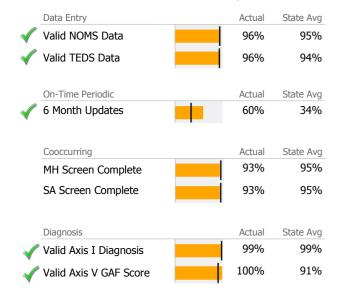
Catholic Charities - Institute for the Hispanic Fa Addiction - Outpatient - Standard Outpatient Connecticut Dept of Mental Health and Addiction Services Program Quality Dashboard

Reporting Period: July 2013 - June 2014 (Data as of Sep 16, 2014)

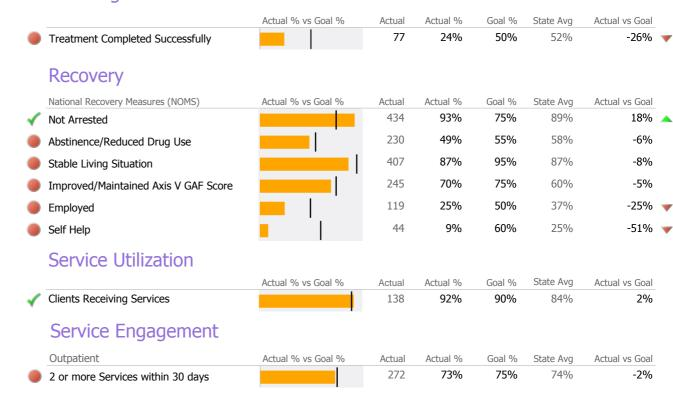
## **Program Activity**

Measure	Actual	1 Yr Ago	Variance %	
Unique Clients	465	253	84%	•
Admits	375	155	142%	•
Discharges	319	163	96%	•
Service Hours	1,946	447	336%	•

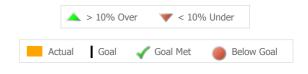
## **Data Submission Quality**



#### Discharge Outcomes



	Jul	Aug	Sep	Oct	Nov	Dec	Jan	Feb	Mar	Apr	May	Jun	% Months Submitted
Admissions													100%
Discharges													100%
Services													92%
	1 or mo	ore Recoi	rds Subn	nitted to	DMHAS								



<sup>\*</sup> State Avg based on 117 Active Standard Outpatient Programs

#### **Latino Outreach Hartford 630296**

Catholic Charities - Institute for the Hispanic Fa

Addiction - Case Management - Outreach & Engagement

Connecticut Dept of Mental Health and Addiction Services Program Quality Dashboard

Reporting Period: July 2013 - June 2014 (Data as of Sep 16, 2014)

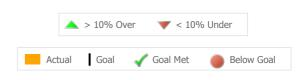
# **Program Activity**

Measure	Actual	1 Yr Ago	Variance %	
Unique Clients	415	348	19%	•
Admits	80	122	-34%	•
Discharges	364	6	5967%	•
Service Hours	247	311	-21%	•

## Service Engagement



		Jul	Aug	Sep	Oct	Nov	Dec	Jan	Feb	Mar	Apr	May	Jun	% Months Submitted
Admission	S													100%
Discharge	S													42%
Services														67%
		1 or mo	re Recor	ds Subm	nitted to	DMHAS								



<sup>\*</sup> State Avg based on 6 Active Outreach & Engagement Programs

#### PTIP Hartford 630705

Catholic Charities - Institute for the Hispanic  $\mbox{\sf Fa}$ 

Forensic SA - Forensics Community-based - Pre-trial Intervention Programs

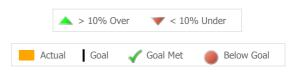
Connecticut Dept of Mental Health and Addiction Services Program Quality Dashboard

Reporting Period: July 2013 - June 2014 (Data as of Sep 16, 2014)

# **Program Activity**

Measure	Actual	1 Yr Ago	Variance %
Unique Clients	1,530	1,449	6%
Admits	607	669	-9%
Discharges	516	525	-2%

Data	Jul	Aug	Sep	Oct	Nov	Dec	Jan	Feb	Mar	Apr	May	Jun	% Months Submitted
Admissions													100%
Discharges													100%
	1 or mo	ore Record	ds Sub	mitted to	DMHAS	S							



<sup>\*</sup> State Avg based on 16 Active Pre-trial Intervention Programs Programs