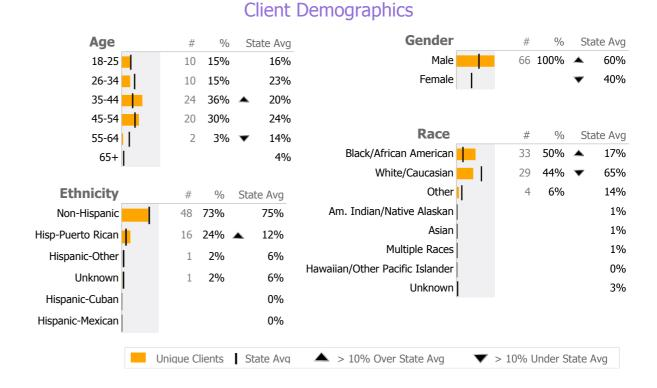
Believe in Me Empowerment Corporation

New Haven, CT

Connecticut Dept of Mental Health and Addiction Services Provider Quality Dashboard

Reporting Period: July 2013 - June 2014 (Data as of Sep 16, 2014)

Provider Activity Monthly Trend Measure Actual 1 Yr Ago Variance % **Unique Clients** 66 20 230% 🔺 Admits 59 181% Discharges 55 293% 🔺 14 **Bed Days** 3,425 1,061 223% ▲ > 10% Over 1 Yr Ago > 10% Under 1Yr Ago Clients by Level of Care Program Type Level of Care Type % **Addiction Residential Services** 66 100.0%



Survey Data Not Available

423 Dixwell Avenue Program

Believe in Me Empowerment Corporation

Addiction - Residential Services - Supported Recovery Houses

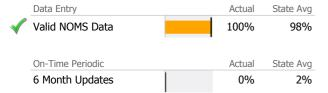
Connecticut Dept of Mental Health and Addiction Services Program Quality Dashboard

Reporting Period: July 2013 - June 2014 (Data as of Sep 16, 2014)

Program Activity

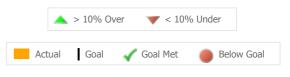
Measure	Actual	1 Yr Ago	Variance %	
Unique Clients	66	20	230%	•
Admits	59	21	181%	•
Discharges	55	14	293%	•
Bed Days	3,425	1,061	223%	•

Data Submission Quality



Data Submitted to DMHAS by Month

	Ju		Sep	Oct	Nov	Dec	Jan	Feb	Mar	Apr	May	Jun	% Months Submitted
Admission	5												100%
Discharges	5												92%
1 or more Records Submitted to DMHAS													



^{*} State Avg based on 39 Active Supported Recovery Houses Programs