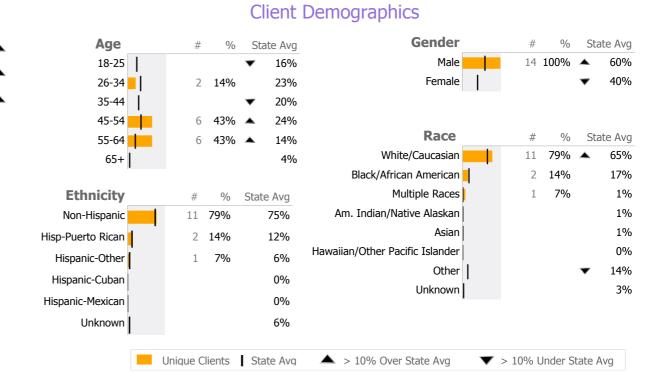
## **Applied Behavioral Rehab Research Institute Inc**

Bridgeport, CT

Connecticut Dept of Mental Health and Addiction Services
Provider Quality Dashboard

Reporting Period: July 2013 - June 2014 (Data as of Sep 16, 2014)

#### **Provider Activity** Monthly Trend Measure Actual 1 Yr Ago Variance % **Unique Clients** 14 10 40% 🔺 9 5 80% 🔺 Admits 9 80% 🔺 Discharges 5 **Bed Days** 1,766 1,789 -1% ▲ > 10% Over 1 Yr Ago > 10% Under 1Yr Ago Clients by Level of Care Program Type Level of Care Type # % **Mental Health Residential Services** 14 100.0%



Survey Data Not Available

#### **Homes for the Brave 134-250**

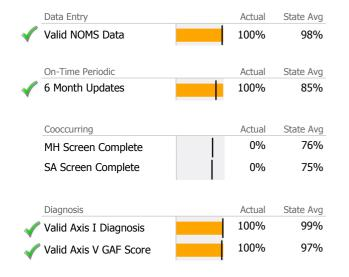
Applied Behavioral Rehab Research Institute Inc Mental Health - Residential Services - Supervised Apartments Connecticut Dept of Mental Health and Addiction Services Program Quality Dashboard

Reporting Period: July 2013 - June 2014 (Data as of Sep 16, 2014)

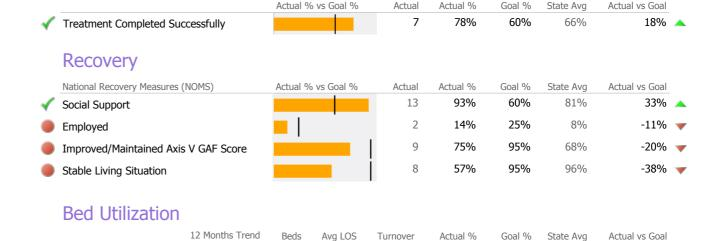
### **Program Activity**

| Measure        | Actual | 1 Yr Ago | Variance % |   |
|----------------|--------|----------|------------|---|
| Unique Clients | 14     | 10       | 40%        | • |
| Admits         | 9      | 5        | 80%        | • |
| Discharges     | 9      | 5        | 80%        | • |
| Bed Days       | 1,766  | 1,789    | -1%        |   |

#### **Data Submission Quality**



#### **Discharge Outcomes**



337 days

0.4

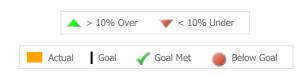
5

# < 90% 90-110% >110%

Avg Utilization Rate

Data Submitted to DMHAS by Month

|            | Jul                                  | Aug | Sep | Oct | Nov | Dec | Jan | Feb | Mar | Apr | May | Jun | % Months Submitted |
|------------|--------------------------------------|-----|-----|-----|-----|-----|-----|-----|-----|-----|-----|-----|--------------------|
| Admissions |                                      |     |     |     |     |     |     |     |     |     |     |     | 58%                |
| Discharges |                                      |     |     |     |     |     |     |     |     |     |     |     | 58%                |
|            | 1 or more Records Submitted to DMHAS |     |     |     |     |     |     |     |     |     |     |     |                    |



97%

90%

95%

7%

<sup>\*</sup> State Avg based on 72 Active Supervised Apartments Programs