Yale University-Behavioral Health

New Haven, CT

Connecticut Dept of Mental Health and Addiction Services
Provider Quality Dashboard

Reporting Period: July 2012 - June 2013 (Data as of Dec 16, 2013)

Provider Activity

12 Month Trend	Measure	Actual	1 Yr Ago	Variance %	
	Unique Clients	323	313	3%	
	Admits	73	65	12%	•
$\sqrt{}$	Discharges	47	62	-24%	•
\\\\\\\\\\\\\\\\\\\\\\\\\\\\\\\\\\\\\\	Service Hours	1,808	2,482	-27%	•

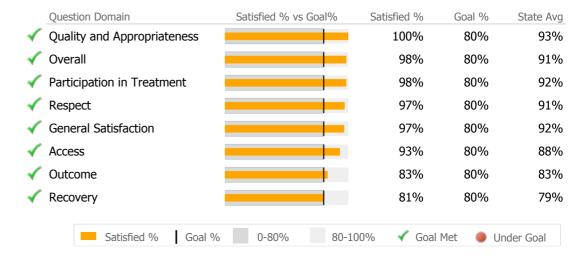


Unique Clients by Level of Care

Program Type	#	%	
Mental Health			
	Outpatient	323	100.0%

Consumer Satisfaction Survey

(Based on 120 FY12 Surveys)



Client Demographics

Age		#	%	Sta	ate Avg	Gender		#	%	State Avg
18-25		12	4%	•	17%	Female		166	51%	40 %
26-34	i)	46	14%		22%	Male		157	49%	▼ 60%
35-44		56	17%		20%					
45-54		88	27%		24%					
55-64		81	25%	•	13%	Race		#	%	State Avg
65+		39	12%		4%	White/Caucasian		236	73%	64%
						Black/African American		59	18%	17%
Ethnicity		#	%	State	e Avg	Other		19	6%	15%
Non-Hispanic		296	92%	_	74%	Unknown		6	2%	2%
Unknown		10	3%		7%	Asian		2	1%	1%
Hispanic-Other		8	2%		7%	Multiple Races		1	0%	1%
Hisp-Puerto Rican		8	2%		12%	Am. Indian/Native Alaskan				1%
						Hawaiian/Other Pacific Islander				0%
Hispanic-Mexican		1	0%		0%					
Hispanic-Cuban					0%					
	Unio	que Cl	ients	Sta	ate Avg	▲ > 10% Over State Avg	▼ >	> 10% U	nder St	tate Avg

Outpatient Services 917-210

Yale University-Behavioral Health

Mental Health - Outpatient - Standard Outpatient

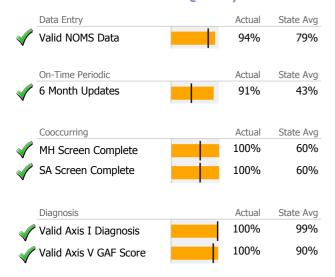
Connecticut Dept of Mental Health and Addiction Services Program Quality Dashboard

Reporting Period: July 2012 - June 2013 (Data as of Dec 16, 2013)

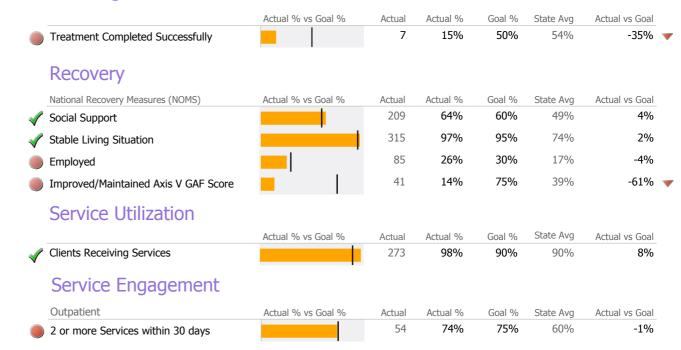
Program Activity

Measure	Actual	1 Yr Ago	Variance %	
Unique Clients	323	313	3%	
Admits	73	65	12%	•
Discharges	47	62	-24%	•
Service Hours	1,808	2,482	-27%	•

Data Submission Quality

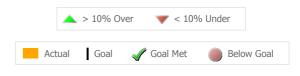


Discharge Outcomes



Data Submitted to DMHAS by Month

	Jul	Aug	Sep	Oct	Nov	Dec	Jan	Feb	Mar	Apr	May	Jun	% Months Submitted
Admissions													92%
Discharges													100%
Services													75%
	1 or m	ore Reco	rds Subr	nitted to	DMHAS								



^{*} State Avg based on 91 Active Standard Outpatient Programs