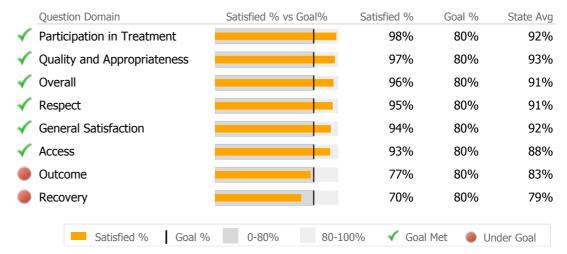
### **United Community and Family Services** Norwich, CT

Connecticut Dept of Mental Health and Addiction Services Provider Quality Dashboard

Reporting Period: July 2012 - June 2013 (Data as of Dec 16, 2013)

**Provider Activity** 12 Month Trend Measure Actual 1 Yr Ago Variance % **Unique Clients** 108 102 6% Admits 50 50 0% Discharges 51 51 0% Service Hours 5% 1,649 1,567 ▲ > 10% Over 1 Yr Ago  $\checkmark$  > 10% Under 1Yr Ago Unique Clients by Level of Care Program Type Level of Care Type # % Addiction Outpatient 108 100.0%

#### **Consumer Satisfaction Survey** (Based on 179 FY12 Surveys)



## **Client Demographics**

Age

18-25

26-34

35-44

45-54

55-64

65+

**Ethnicity** 

Non-Hispanic

Hisp-Puerto Rican

Hispanic-Cuban Hispanic-Mexican Hispanic-Other Unknown

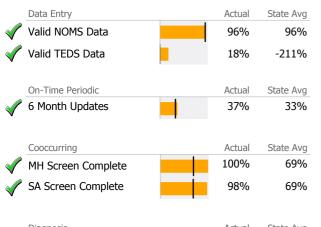
	#	%	State Avg	Gender		#	%	Sta	ate Avg			
	5	5%	▼ 17%	Female		56	52%		40%			
	13	12%	22%	Male		52	48%	▼	60%			
	10	9%	▼ 20%									
	37	34%	24%									
	22	20%	13%	Race		#	%	St	ate Avg			
	21	19%	<b>▲</b> 4%	White/Caucasian		95	88%		64%			
				Am. Indian/Native Alaskan		3	3%		1%			
	#	%	State Avg	Black/African American		3	3%	▼	17%			
L	104	96%	▲ 74%	Asian		2	2%		1%			
'	4	4%	12%	Multiple Races		2	2%		1%			
			0%	Other		2	2%	▼	15%			
			0%	Hawaiian/Other Pacific Islander		1	1%		0%			
				Unknown					2%			
			7%									
			7%									
	Unique C	lients	State Avg	> 10% Over State Avg	▼ ⇒	> 10% U	nder S	tate /	Avg			

Reporting Period: July 2012 - June 2013 (Data as of Dec 16, 2013)

# **Program Activity**

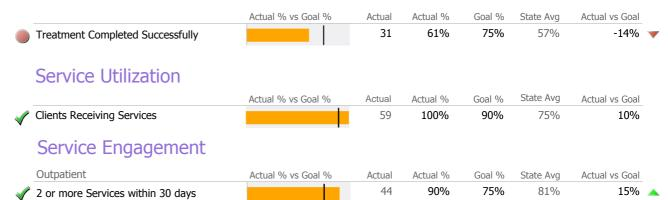
Measure	Actual	1 Yr Ago	Variance %
Unique Clients	108	102	6%
Admits	50	50	0%
Discharges	51	51	0%
Service Hours	1,649	1,567	5%

# Data Submission Quality



Diagnosis	Actual	State Avg		
🞻 Valid Axis I Diagnosis	100%	99%		
Valid Axis V GAF Score	100%	78%		

## **Discharge Outcomes**



#### Data Submitted to DMHAS by Month

		Jul	Aug	Sep	Oct	Nov	Dec	Jan	Feb	Mar	Apr	May	Jun	% Months Submitted
Admissions	. 1													100%
Discharges														100%
Services														83%
	1 0	or mor	e Record	ls Subm	itted to	DMHAS								



\* State Avg based on 10 Active Gambling Outpatient Programs