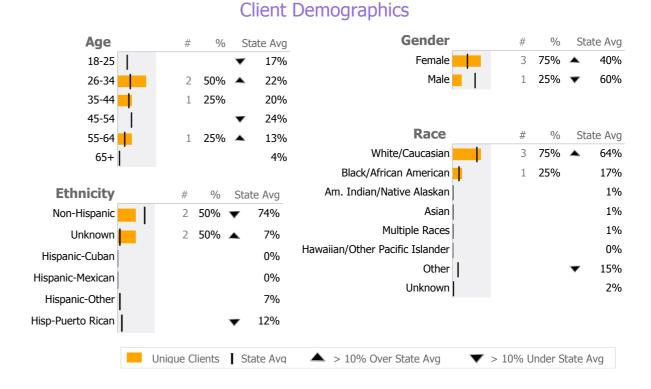
The Safe House

Willimantic, CT

Connecticut Dept of Mental Health and Addiction Services
Provider Quality Dashboard

Reporting Period: July 2012 - June 2013 (Data as of Dec 16, 2013)

Provider Activity 12 Month Trend Measure Actual 1 Yr Ago Variance % **Unique Clients** 4 Admits 4 Discharges **Bed Days** 612 ▲ > 10% Over 1 Yr Ago > 10% Under 1Yr Ago Unique Clients by Level of Care Program Type Level of Care Type % **Addiction** Residential Services 4 100.0%



Survey Data Not Available

84-86 Spring Street

The Safe House

Services

Addiction - Residential Services - Supported Recovery Houses

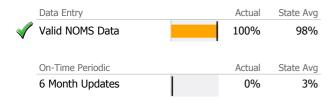
Connecticut Dept of Mental Health and Addiction Services Program Quality Dashboard

Reporting Period: July 2012 - June 2013 (Data as of Dec 16, 2013)

Program Activity

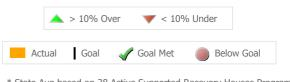
Measure	Actual	1 Yr Ago	Variance %
Unique Clients	4		
Admits	4	-	
Discharges	-	-	
Service Hours	-	-	
Bed Days	612	_	

Data Submission Quality



Data Submitted to DMHAS by Month Oct Dec May Jun % Months Submitted Mar Apr Admissions 33% 0% Discharges

1 or more Records Submitted to DMHAS



0%

^{*} State Avg based on 38 Active Supported Recovery Houses Programs