St. Vincent DePaul Place Middletown, Inc.

Middletown, CT

Connecticut Dept of Mental Health and Addiction Services
Provider Quality Dashboard

Reporting Period: July 2012 - June 2013 (Data as of Dec 16, 2013)

Provider Activity

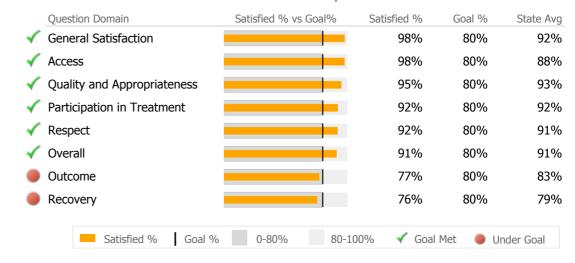




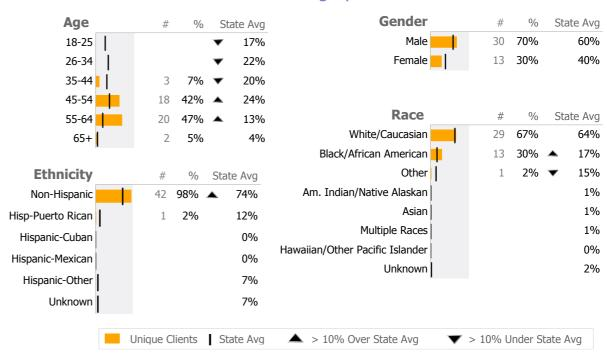
Unique Clients by Level of Care

Program Type	Level of Care Type	#	%
Mental Health			
	Case Management	43	100.0%

Consumer Satisfaction Survey (Based on 46 FY12 Surveys)



Client Demographics



Liberty Commons 314290

St. Vincent DePaul Place Middletown, Inc.

Mental Health - Case Management - Supportive Housing - Development

Connecticut Dept of Mental Health and Addiction Services
Program Quality Dashboard

Reporting Period: July 2012 - June 2013 (Data as of Dec 16, 2013)

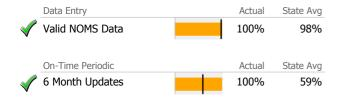
Program Activity

Measure	Actual	1 Yr Ago	Variance %	
Unique Clients	22	28	-21%	•
Admits	-	6	-100%	•
Discharges	2	6	-67%	•
Service Hours	1,828	1,423	28%	•

Recovery

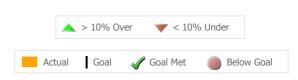


Data Submission Quality



Data Submitted to DMHAS by Month





^{*} State Avg based on 52 Active Supportive Housing – Development Programs

Next Step Supportive Hsg314551

St. Vincent DePaul Place Middletown, Inc.

Mental Health - Case Management - Supportive Housing - Scattered Site

Connecticut Dept of Mental Health and Addiction Services Program Quality Dashboard

Goal %

State Avg

Actual vs Goal

Reporting Period: July 2012 - June 2013 (Data as of Dec 16, 2013)

Actual %

Actual

Program Activity

Measure	Actual	1 Yr Ago	Variance %	
Unique Clients	21	20	5%	
Admits	5	1	400% 🔺	
Discharges	2	4	-50% ▼	
Service Hours	2,767	2,199	26% 🔺	

Recovery

National Recovery Measures (NOMS)

Stable Living Situation		19	90%	85%	90%	5%
Service Utilization						
	Actual % vs Goal %	Actual	Actual %	Goal %	State Avg	Actual vs Goal
✓ Clients Receiving Services		19	100%	90%	96%	10%

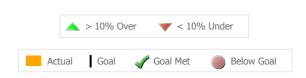
Actual % vs Goal %

Data Submission Quality



Data Submitted to DMHAS by Month





^{*} State Avg based on 65 Active Supportive Housing – Scattered Site Programs