#### **Stafford Family Services**

Stafford, CT

Connecticut Dept of Mental Health and Addiction Services
Provider Quality Dashboard

Reporting Period: July 2012 - June 2013 (Data as of Dec 16, 2013)

# **Provider Activity**



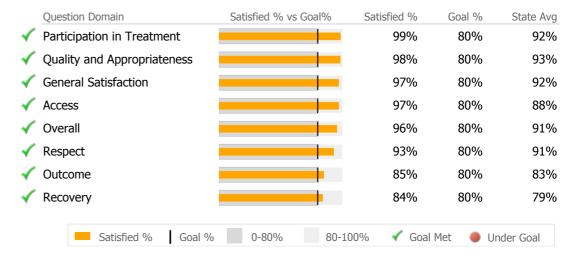


#### Unique Clients by Level of Care

Program Type	Level of Care Type	#	%	
Addiction				
	Outpatient	137	100.0%	

#### Consumer Satisfaction Survey (Based of

(Based on 70 FY12 Surveys)



### **Client Demographics**

Age	#	%	State Avg	Gender		#	%	State Avg
18-25	21	16%	17%	Male		76	55%	60%
26-34	37	28%	22%	Female		61	45%	40%
35-44	35	27%	20%					
45-54	28	21%	24%					
55-64	9	7%	13%	Race		#	%	State Avg
65+	2	2%	4%	White/Caucasian		132	96%	<b>▲</b> 64%
				Multiple Races		3	2%	1%
<b>Ethnicity</b>	#	%	State Avg	Black/African American		2	1%	<b>▼</b> 17%
Non-Hispanic	132	96%	<b>^</b> 74%	Am. Indian/Native Alaskan				1%
Hisp-Puerto Rican	4	3%	12%	Asian				1%
Hispanic-Other	1	1%	7%	Hawaiian/Other Pacific Islander				0%
Hispanic-Cuban			0%	Other				<b>▼</b> 15%
·				Unknown				2%
Hispanic-Mexican			0%					
Unknown			7%					
	Unique (	Clients	State Avg	▲ > 10% Over State Avg	•	> 10% L	Jnder S	tate Avg

## Connecticut Dept of Mental Health and Addiction Services Program Quality Dashboard

Reporting Period: July 2012 - June 2013 (Data as of Dec 16, 2013)

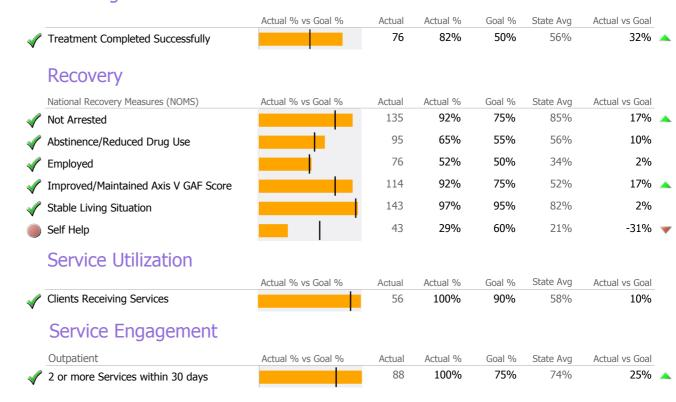
# **Program Activity**

Measure	Actual	1 Yr Ago	Variance %	
Unique Clients	137	161	-15%	•
Admits	96	134	-28%	•
Discharges	93	137	-32%	•
Service Hours	2,424	2,302	5%	

# **Data Submission Quality**

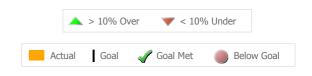
Data Entry	Actual	State Avg
√ Valid NOMS Data	100%	94%
√ Valid TEDS Data	100%	94%
On-Time Periodic	Actual	State Avg
6 Month Updates	97%	12%
Cooccurring	Actual	State Avg
MH Screen Complete	100%	96%
SA Screen Complete	100%	96%
Diagnosis	Actual	State Avg
Valid Axis I Diagnosis	100%	97%
Valid Axis V GAF Score	100%	98%

### **Discharge Outcomes**



# Data Submitted to DMHAS by Month

		Jul	Aug	Sep	Oct	Nov	Dec	Jan	Feb	Mar	Apr	May	Jun	% Months Submitted
Admissions														100%
Discharges														100%
Services														100%
	1	L or mo	re Recor	ds Subm	nitted to	DMHAS								



<sup>\*</sup> State Avg based on 117 Active Standard Outpatient Programs