Southwestern CT Agency on Aging


Bridgeport, CT

Connecticut Dept of Mental Health and Addiction Services
Provider Quality Dashboard

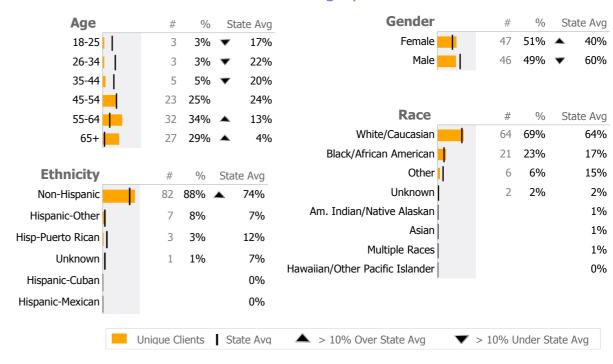
Reporting Period: July 2012 - June 2013 (Data as of Dec 16, 2013)

Provider Activity

12 Month Trend	Measure	Actual	1 Yr Ago	Variance %	
	Unique Clients	93	41	127%	•
	Admits	64	41	56%	•
\\\\\\\\\\\\\\\\\\\\\\\\\\\\\\\\\\\\\\	Discharges	35	12	192%	•
\\\\\\\\\\\\\\\\\\\\\\\\\\\\\\\\\\\\\\	Service Hours	356	150	138%	•



Client Demographics



Survey Data Not Available

Nursing Home Facility Program - 293

Southwestern CT Agency on Aging

Mental Health - Case Management - Standard Case Management

Connecticut Dept of Mental Health and Addiction Services Program Quality Dashboard

Reporting Period: July 2012 - June 2013 (Data as of Dec 16, 2013)

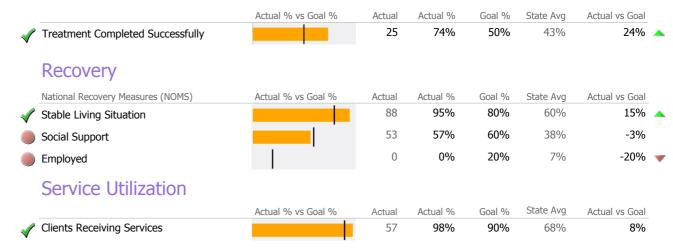
Program Activity

Measure	Actual	1 Yr Ago	Variance %	
Unique Clients	93	41	127%	•
Admits	64	41	56%	•
Discharges	35	12	192%	•
Service Hours	356	150	138%	•

Data Submission Quality

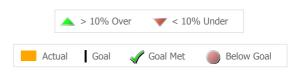
Data Entry	Actual	State Avg
Valid NOMS Data	93%	95%
On-Time Periodic	Actual	State Avg
6 Month Updates	19%	38%

Discharge Outcomes



Data Submitted to DMHAS by Month

	Jul	Aug	Sep	Oct	Nov	Dec	Jan	Feb	Mar	Apr	May	Jun	% Months Submitted
Admissions													100%
Discharges													92%
Services													100%
	1 or n	nore Reco	rds Subr	nitted to	DMHAS								



^{*} State Avg based on 37 Active Standard Case Management Programs