Sober Solutions

New London, CT

Connecticut Dept of Mental Health and Addiction Services
Provider Quality Dashboard

Reporting Period: July 2012 - June 2013 (Data as of Dec 16, 2013)

Provider Activity

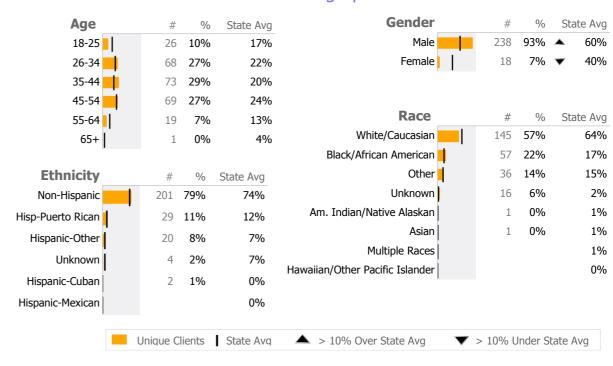




Unique Clients by Level of Care

Program Type	Level of Care Type	#	%
Addiction			
	Residential Services	256	100.0%

Client Demographics



Survey Data Not Available

101-103 Prospect Street

Sober Solutions

Addiction - Residential Services - Supported Recovery Houses

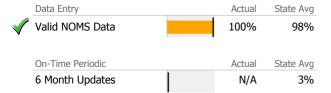
Connecticut Dept of Mental Health and Addiction Services Program Quality Dashboard

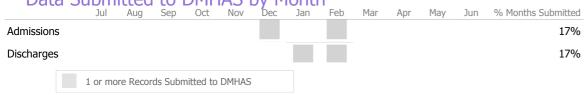
Reporting Period: July 2012 - June 2013 (Data as of Dec 16, 2013)

Program Activity

Measure	Actual	1 Yr Ago	Variance %
Unique Clients	4		
Admits	4	-	
Discharges	3	-	
Bed Days	318	-	

Data Submission Quality







^{*} State Avg based on 38 Active Supported Recovery Houses Programs

12 Pleasant Street

Sober Solutions

Addiction - Residential Services - Supported Recovery Houses

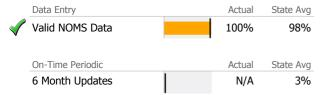
Connecticut Dept of Mental Health and Addiction Services Program Quality Dashboard

Reporting Period: July 2012 - June 2013 (Data as of Dec 16, 2013)

Program Activity

Measure	Actual	1 Yr Ago	Variance %
Unique Clients	5		
Admits	5	-	
Discharges	4	-	
Bed Days	356	-	

Data Submission Quality



Dat	.a วนม	111111111111111111111111111111111111111	ט ג	וויוט	IAS	Dy I'	IOHU						
	J	ul Aug	Sep	Oct	Nov	Dec	Jan	Feb	Mar	Apr	May	Jun	% Months Submitted
Admission	S												17%
Discharge	S												25%
	1 or	more Reco	ords Subi	mitted to	DMHAS	5							



^{*} State Avg based on 38 Active Supported Recovery Houses Programs

187-189 Wolcott Street

Sober Solutions

Addiction - Residential Services - Supported Recovery Houses

Connecticut Dept of Mental Health and Addiction Services Program Quality Dashboard

Reporting Period: July 2012 - June 2013 (Data as of Dec 16, 2013)

Program Activity

Measure	Actual	1 Yr Ago	Variance %
Unique Clients	11		
Admits	11	-	
Discharges	10	-	
Bed Davs	500	_	

Data Submission Quality

Data Entry	Actual	State Avg
Valid NOMS Data	95%	98%
On-Time Periodic	Actual	State Avg
6 Month Updates	N/A	3%

	Jul	Aug	Sep	Oct	Nov	Dec	Jan	Feb	Mar	Apr	May	Jun	% Months Submitted
Admission	5												25%
Discharge	5												33%
	1 or m	nore Recor	ds Subn	nitted to	DMHAS								



^{*} State Avg based on 38 Active Supported Recovery Houses Programs

80 Central Avenue site

Sober Solutions

Addiction - Residential Services - Supported Recovery Houses

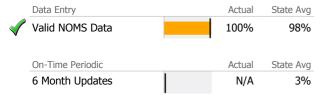
Connecticut Dept of Mental Health and Addiction Services Program Quality Dashboard

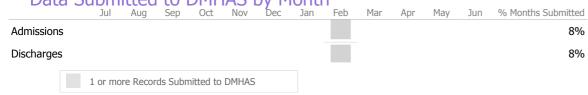
Reporting Period: July 2012 - June 2013 (Data as of Dec 16, 2013)

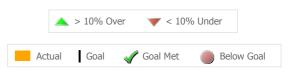
Program Activity

Measure	Actual	1 Yr Ago	Variance %
Unique Clients	1		
Admits	1	-	
Discharges	1	-	
Bed Davs	5	_	

Data Submission Quality







^{*} State Avg based on 38 Active Supported Recovery Houses Programs

Support Recovery House/Cooper 634742

Sober Solutions

Addiction - Residential Services - Supported Recovery Houses

Connecticut Dept of Mental Health and Addiction Services Program Quality Dashboard

Reporting Period: July 2012 - June 2013 (Data as of Dec 16, 2013)

Program Activity

Measure	Actual	1 Yr Ago	Variance %	
Unique Clients	47	75	-37%	•
Admits	43	69	-38%	•
Discharges	43	70	-39%	•
Bed Davs	2,623	3,093	-15%	•

Data Submission Quality



2 4 44	Jul	Aug	Sep	Oct	Nov	Dec	Jan	Feb	Mar	Apr	May	Jun	% Months Submitted
Admissions													67%
Discharges													75%
	1 or mo	ore Record	ds Subr	nitted to	DMHAS	5							



^{*} State Avg based on 38 Active Supported Recovery Houses Programs

Supported Recovery House - 152 Ellington Rd

Sober Solutions

Addiction - Residential Services - Supported Recovery Houses

Connecticut Dept of Mental Health and Addiction Services Program Quality Dashboard

Reporting Period: July 2012 - June 2013 (Data as of Dec 16, 2013)

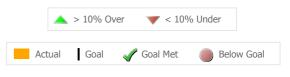
Program Activity

Measure	Actual	1 Yr Ago	Variance %	
Unique Clients	16	19	-16%	lacksquare
Admits	15	20	-25%	•
Discharges	15	17	-12%	•
Bed Days	954	711	34%	•

Data Submission Quality

Data Entry	Actual	State Avg
Valid NOMS Data	96%	98%
On-Time Periodic	Actual	State Avg
6 Month Updates	N/A	3%

Data	Jul	Aug	Sep	Oct	Nov	Dy I	Jan	Feb	Mar	Apr	Mav	Jun	% Months Submitted
Admissions	301	rag	ОСР		1101	Dec	Jan	I CD	i idi	7101	- ridy	3011	58%
Discharges													58%
	1 or mo	ore Record	ds Sub	mitted to	DMHAS	5							



^{*} State Avg based on 38 Active Supported Recovery Houses Programs

Supported Recovery House - 42 Bissell Street, EH

Sober Solutions

Addiction - Residential Services - Supported Recovery Houses

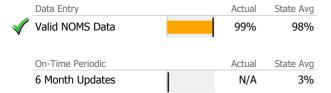
Connecticut Dept of Mental Health and Addiction Services Program Quality Dashboard

Reporting Period: July 2012 - June 2013 (Data as of Dec 16, 2013)

Program Activity

Measure	Actual	1 Yr Ago	Variance %	
Unique Clients	16	2	700%	•
Admits	20	2	900%	•
Discharges	17	2	750%	•
Bed Days	1,046	-		

Data Submission Quality



	a Jul	Jul	Aug	Sep	Oct	Nov	Dec	Jan	Feb	Mar	Apr	May	Jun	% Months Submitted
Admissions	5													67%
Discharges	,													67%
	10	or mo	re Recor	ds Sub	mitted to	DMHAS	;							



^{*} State Avg based on 38 Active Supported Recovery Houses Programs

Supported Recovery House - Bigelow St

Sober Solutions

Addiction - Residential Services - Supported Recovery Houses

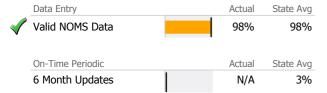
Connecticut Dept of Mental Health and Addiction Services Program Quality Dashboard

Reporting Period: July 2012 - June 2013 (Data as of Dec 16, 2013)

Program Activity

Measure	Actual	1 Yr Ago	Variance %	
Unique Clients	30	32	-6%	
Admits	26	33	-21%	•
Discharges	27	28	-4%	
Bed Days	1,758	1,500	17%	•

Data Submission Quality



	Ju Di	ıl Aug	Sep	Oct	Nov	Dec	Jan	Feb	Mar	Apr	May	Jun	% Months Submitted
Admissions													75%
Discharges													75%
	1 or	more Reco	rds Sub	mitted to	DMHAS	;							



^{*} State Avg based on 38 Active Supported Recovery Houses Programs

Supported Recovery House - Ellington Rd

Sober Solutions

Addiction - Residential Services - Supported Recovery Houses

Connecticut Dept of Mental Health and Addiction Services Program Quality Dashboard

Reporting Period: July 2012 - June 2013 (Data as of Dec 16, 2013)

Program Activity

Measure	Actual	1 Yr Ago	Variance %	
Unique Clients	18	15	20%	•
Admits	14	15	-7%	
Discharges	15	11	36%	•
Bed Days	988	574	72%	•

Data Submission Quality

Data Entry	Actual	State Avg
Valid NOMS Data	97%	98%
On-Time Periodic	Actual	State Avg
6 Month Updates	N/A	3%

	Jul		Sep	Oct	Nov	Dec	Jan	Feb	Mar	Apr	May	Jun	% Months Submitted
Admissions													67%
Discharges													58%
	1 or r	nore Recor	ds Sub	mitted to	DMHA:	S							



^{*} State Avg based on 38 Active Supported Recovery Houses Programs

Supported Recovery House/9-11 Burnside 634738

Sober Solutions

Addiction - Residential Services - Supported Recovery Houses

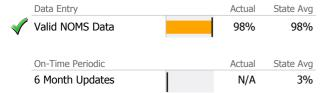
Connecticut Dept of Mental Health and Addiction Services Program Quality Dashboard

Reporting Period: July 2012 - June 2013 (Data as of Dec 16, 2013)

Program Activity

Measure	Actual	1 Yr Ago	Variance %	
Unique Clients	53	81	-35%	•
Admits	46	77	-40%	•
Discharges	49	77	-36%	•
Bed Days	2,652	3,697	-28%	•

Data Submission Quality



	a Sub	Jul	Aug	Sep	Oct	Nov	Dec	Jan	Feb	Mar	Apr	May	Jun	% Months Submitted
Admissions	6													67%
Discharges	;													75%
	1 0	r mor	re Record	ds Sub	mitted to	DMHAS	5							



^{*} State Avg based on 38 Active Supported Recovery Houses Programs

SuppRecHse444 Burnside

Sober Solutions

Addiction - Residential Services - Supported Recovery Houses

Connecticut Dept of Mental Health and Addiction Services Program Quality Dashboard

Reporting Period: July 2012 - June 2013 (Data as of Dec 16, 2013)

Program Activity

Measure	Actual	1 Yr Ago	Variance %	
Unique Clients	30	40	-25%	•
Admits	28	36	-22%	•
Discharges	28	37	-24%	•
Bed Days	1,605	1,675	-4%	

Data Submission Quality

Data Entry	Actual	State Avg
Valid NOMS Data	95%	98%
On-Time Periodic	Actual	State Avg
6 Month Updates	N/A	3%

	Jul	Aug	Sep	Oct	Nov	Dec	Jan	Feb	Mar	Apr	May	Jun	% Months Submitted
Admissions													67%
Discharges													75%
1 or more Records Submitted to DMHAS													



^{*} State Avg based on 38 Active Supported Recovery Houses Programs

SuppRecHseWest

Sober Solutions

Addiction - Residential Services - Supported Recovery Houses

Connecticut Dept of Mental Health and Addiction Services Program Quality Dashboard

Reporting Period: July 2012 - June 2013 (Data as of Dec 16, 2013)

Program Activity

Measure	Actual	1 Yr Ago	Variance %	
Unique Clients	26	35	-26%	•
Admits	21	31	-32%	•
Discharges	25	34	-26%	•
Bed Days	1,246	1,653	-25%	•

Data Submission Quality



	a Jul	Jul	Aug	Sep	Oct	Nov	Dec	Jan	Feb	Mar	Apr	May	Jun	% Months Submitted
Admissions	5													67%
Discharges	;													75%
	1 or more Records Submitted to DMHAS													



^{*} State Avg based on 38 Active Supported Recovery Houses Programs