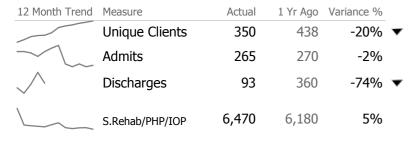
Shelter for the Homeless Inc.

Stamford, CT

Connecticut Dept of Mental Health and Addiction Services
Provider Quality Dashboard

Reporting Period: July 2012 - June 2013 (Data as of Dec 16, 2013)

Provider Activity



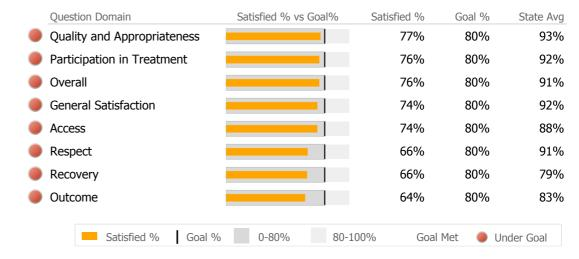


Unique Clients by Level of Care

Program Type	Level of Care Type	Level of Care Type #						
Mental Health	1							
	Social Rehabilitation		350	100.0%				

Consumer Satisfaction Survey (Base

(Based on 82 FY12 Surveys)



Client Demographics

Age	#	%	State Avg	Gender	#	%	State Avg
18-25	37	11%	17%	Male	346	99%	▲ 60%
26-34	62	18%	22%	Female	3	1%	▼ 40%
35-44	81	23%	20%				
45-54	101	29%	24%				
55-64	63	18%	13%	Race	#	%	State Avg
65+	6	2%	4%	Black/African American	147	42%	17%
,				White/Caucasian	110	31%	▼ 64%
Ethnicity	#	%	State Avg	Other 📙	88	25%	15%
Non-Hispanic	228	65%	74%	Asian	5	1%	1%
Hispanic-Other	74	21%	▲ 7%	Am. Indian/Native Alaskan			1%
Hisp-Puerto Rican	30	9%	12%	Multiple Races			1%
Hispanic-Mexican	11	3%	0%	Hawaiian/Other Pacific Islander			0%
				Unknown			2%
Unknown	4	1%	7%				
Hispanic-Cuban	3	1%	0%				
	Unique C	Clients	State Avg	▲ > 10% Over State Avg	▼ > 10% U	Inder S	tate Avg

597 S.Pacific St SocRe 118-284

Shelter for the Homeless Inc.

Mental Health - Social Rehabilitation - Social Rehabilitation

Connecticut Dept of Mental Health and Addiction Services Program Quality Dashboard

Reporting Period: July 2012 - June 2013 (Data as of Dec 16, 2013)

Program Activity

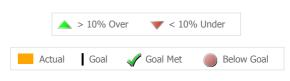
Measure	Actual	1 Yr Ago	Variance %	
Unique Clients	350	438	-20%	•
Admits	265	270	-2%	
Discharges	93	360	-74%	•
Service Hours	-	-		
Social Rehab/PHP/IOP Days	6,470	6,180	5%	

Service Utilization



Data Submitted to DMHAS by Month

		Jul	Aug	Sep	Oct	Nov	Dec	Jan	Feb	Mar	Apr	May	Jun	% Months Submitted
Admission	S													100%
Discharges	s													50%
Services														58%
	10	or mor	e Recor	ds Subm	itted to	DMHAS								



^{*} State Avg based on 38 Active Social Rehabilitation Programs