
Reporting Period: July 2012 - June 2013 (Data as of Dec 16, 2013)

# **Provider Activity**

12 Month Trend	Measure	Actual	1 Yr Ago	Variance %	
	Unique Clients	228	192	19%	•
~~~	Admits	102	63	62%	•
	Discharges	79	65	22%	•
$\wedge \wedge \wedge \wedge$	Service Hours	6,649	6,119	9%	
$\wedge$	Bed Days	3,149	2,669	18%	•



# Unique Clients by Level of Care

Program Type	Level of Care Type	#	%
Mental Health	l		
	Case Management	77	33.8%
	Housing Services	74	32.5%
	Residential Services	21	9.2%
Addiction			
	Residential Services	58	25.4%

## Consumer Satisfaction Survey (Based on 36 FY12 Surveys)



## **Client Demographics**

Age		#	%	State Avg	Gender	#	%	Sta	te Avg
18-25		29	13%	17%	Female	176	77%	_	40%
26-34	İ	53	23%	22%	Male	52	23%	•	60%
35-44	Í	54	24%	20%					
45-54		63	28%	24%					
55-64		22	10%	13%	Race	#	%	Sta	te Avg
65+		7	3%	4%	Black/African American	112	49%	_	17%
					White/Caucasian	77	34%	•	64%
<b>Ethnicity</b>		#	%	State Avg	Other	25	11%		15%
Non-Hispanic		169	74%	74%	Multiple Races	13	6%		1%
Hisp-Puerto Rican		47	21%	12%	Asian	1	0%		1%
Hispanic-Other	-	10	4%	7%	Am. Indian/Native Alaskan				1%
Unknown		2	1%	7%	Hawaiian/Other Pacific Islander				0%
		_	170		Unknown				2%
Hispanic-Cuban				0%					
Hispanic-Mexican				0%					
		Jnique C	lients	State Avg	▲ > 10% Over State Avg	▼ > 10% l	Jnder S	tate A	vg

#### **Housing Coordination 616266**

My Sisters' Place

Mental Health - Housing Services - Housing Coordination

## Connecticut Dept of Mental Health and Addiction Services Program Quality Dashboard

Reporting Period: July 2012 - June 2013 (Data as of Dec 16, 2013)

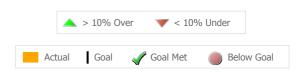
## **Program Activity**

Measure	Actual	1 Yr Ago	Variance %
Unique Clients	74	74	0%
Admits	-	-	
Discharges	-	-	

Data Submitted to DMHAS by Month

	Jul	Aug	Sep	Oct	Nov	Dec	Jan	Feb	Mar	Apr	May	Jun	% Months Submitted
Admissions													0%
Discharges													0%

1 or more Records Submitted to DMHAS



<sup>\*</sup> State Avg based on 5 Active Housing Coordination Programs

#### **Mary Seymour Place 616290**

My Sisters' Place

Mental Health - Case Management - Supportive Housing - Development

Connecticut Dept of Mental Health and Addiction Services Program Quality Dashboard

Reporting Period: July 2012 - June 2013 (Data as of Dec 16, 2013)

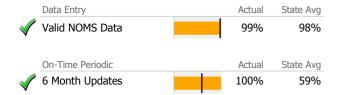
# **Program Activity**

Measure	Actual	1 Yr Ago	Variance %
Unique Clients	18	16	13% 🔺
Admits	2	-	
Discharges	4	-	
Service Hours	2,205	2,046	8%

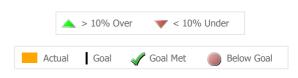
## Recovery



#### **Data Submission Quality**







<sup>\*</sup> State Avg based on 52 Active Supportive Housing – Development Programs

#### **Residential Support 616260**

My Sisters' Place

Mental Health - Residential Services - Residential Support

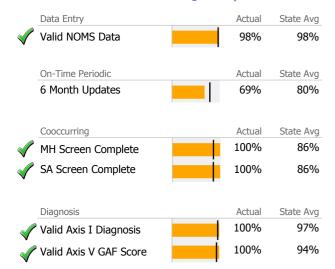
Connecticut Dept of Mental Health and Addiction Services Program Quality Dashboard

Reporting Period: July 2012 - June 2013 (Data as of Dec 16, 2013)

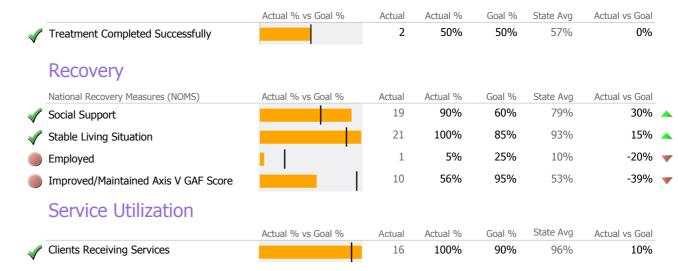
# **Program Activity**

Measure	Actual	1 Yr Ago	Variance %	
Unique Clients	21	25	-16%	•
Admits	7	9	-22%	•
Discharges	5	11	-55%	•
Service Hours	3,424	3,325	3%	

## **Data Submission Quality**



#### **Discharge Outcomes**







<sup>\*</sup> State Avg based on 54 Active Residential Support Programs

#### **Shelter Project Outreach616294**

My Sisters' Place

Mental Health - Case Management - Outreach & Engagement

Connecticut Dept of Mental Health and Addiction Services Program Quality Dashboard

Reporting Period: July 2012 - June 2013 (Data as of Dec 16, 2013)

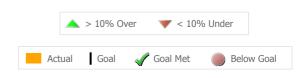
# **Program Activity**

Measure	Actual	1 Yr Ago	Variance %	
Unique Clients	47	35	34%	•
Admits	30	17	76%	•
Discharges	15	18	-17%	•
Service Hours	207	221	-6%	

#### Service Engagement



	Jul	Aug	Sep	Oct	Nov	Dec	Jan	Feb	Mar	Apr	May	Jun	% Months Submitted
Admissions													83%
Discharges													50%
Services													92%
	1 or m	ore Reco	rds Subn	nitted to	DMHAS								



<sup>\*</sup> State Avg based on 39 Active Outreach & Engagement Programs

#### **Sue Ann Shay Place**

My Sisters' Place

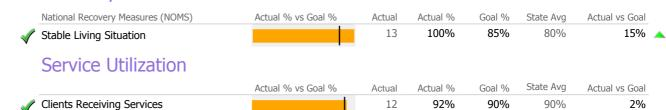
Mental Health - Case Management - Supportive Housing - Development

## Connecticut Dept of Mental Health and Addiction Services Program Quality Dashboard

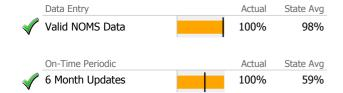
Reporting Period: July 2012 - June 2013 (Data as of Dec 16, 2013)

# Program Activity Recovery

Measure	Actual	1 Yr Ago	Variance %
Unique Clients	13		
Admits	13	-	
Discharges	-	-	
Service Hours	154	_	



#### **Data Submission Quality**



	Jul	Aug	Sep	Oct	Nov	Dec	Jan	Feb	Mar	Apr	May	Jun	% Months Submitted
Admissions													58%
Discharges													0%
Services													8%
	1 or mo	ore Reco	rds Subn	nitted to	DMHAS								



<sup>\*</sup> State Avg based on 52 Active Supportive Housing - Development Programs

#### **Supported Rec House 992201**

My Sisters' Place

Addiction - Residential Services - Supported Recovery Houses

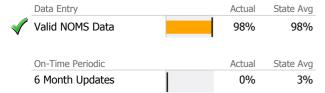
Connecticut Dept of Mental Health and Addiction Services Program Quality Dashboard

Reporting Period: July 2012 - June 2013 (Data as of Dec 16, 2013)

### **Program Activity**

Measure	Actual	1 Yr Ago	Variance %	
Unique Clients	58	45	29%	•
Admits	50	37	35%	•
Discharges	55	36	53%	•
Bed Days	3,149	2,669	18%	•

#### **Data Submission Quality**



Data	Jul	Aug	Sep	Oct	Nov	Dec	Jan	Feb	Mar	Apr	May	Jun	% Months Submitted
Admissions													92%
Discharges													100%
1 or more Records Submitted to DMHAS													



<sup>\*</sup> State Avg based on 38 Active Supported Recovery Houses Programs