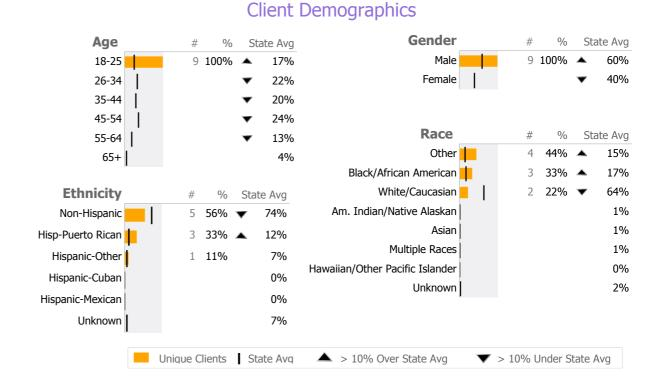
My People Clinical Services LLC

Hartford, CT

Connecticut Dept of Mental Health and Addiction Services
Provider Quality Dashboard

Reporting Period: July 2012 - June 2013 (Data as of Dec 16, 2013)

Provider Activity 1 Yr Ago Variance % 12 Month Trend Measure Actual **Unique Clients** 9 Admits 10 Discharges 4 Bed Days 1,700 ▲ > 10% Over 1 Yr Ago > 10% Under 1Yr Ago Unique Clients by Level of Care Program Type Level of Care Type % **Mental Health Residential Services** 9 100.0%



Survey Data Not Available

Girard Street Supervised Apts

My People Clinical Services LLC

Mental Health - Residential Services - Supervised Apartments

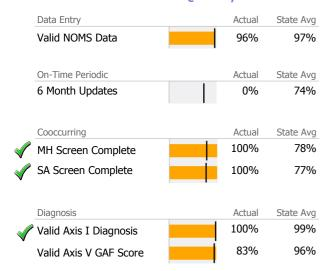
Connecticut Dept of Mental Health and Addiction Services Program Quality Dashboard

Reporting Period: July 2012 - June 2013 (Data as of Dec 16, 2013)

Program Activity

Measure	Actual	1 Yr Ago	Variance %
Unique Clients	6		
Admits	6	-	
Discharges	3	-	
Bed Davs	857	_	

Data Submission Quality



Discharge Outcomes

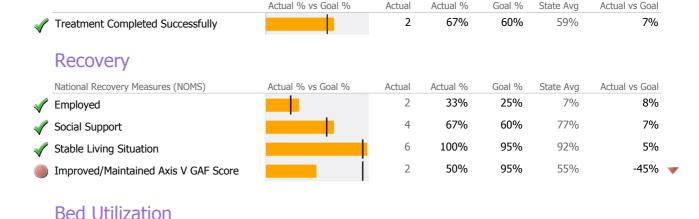
Avg Utilization Rate

< 90%

12 Months Trend

90-110%

Beds



Avg LOS

219 days

>110%

Turnover

0.7

Actual %

78%

Goal %

90%


State Avg

95%

Actual vs Goal

78%







^{*} State Avg based on 68 Active Supervised Apartments Programs

Park Street Supervised Apts

My People Clinical Services LLC

Mental Health - Residential Services - Supervised Apartments

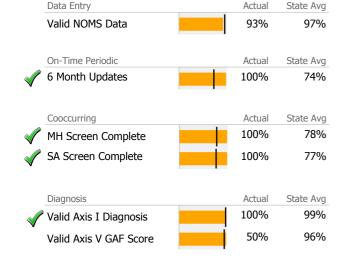
Connecticut Dept of Mental Health and Addiction Services Program Quality Dashboard

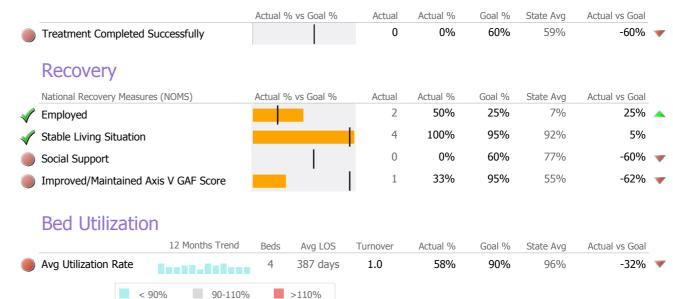
Reporting Period: July 2012 - June 2013 (Data as of Dec 16, 2013)

Program Activity Discharge Outcomes

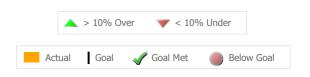
Measure	Actual	1 Yr Ago	Variance %
Unique Clients	4		
Admits	4	-	
Discharges	1	-	
Bed Days	843	-	

Data Submission Quality









^{*} State Avg based on 68 Active Supervised Apartments Programs