Miracle House, Inc.

Bridgeport, CT

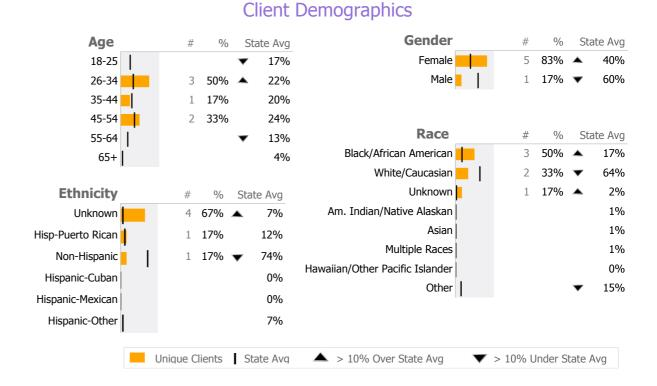
Connecticut Dept of Mental Health and Addiction Services
Provider Quality Dashboard

Reporting Period: July 2012 - June 2013 (Data as of Dec 16, 2013)

Provider Activity 12 Month Trend Measure Actual 1 Yr Ago Variance % **Unique Clients** 6 Admits 6 Discharges 3 **Bed Days** 478 ▲ > 10% Over 1 Yr Ago > 10% Under 1Yr Ago Unique Clients by Level of Care Program Type Level of Care Type % **Addiction**

Residential Services

6 100.0%



Survey Data Not Available

214 Beechwood Avenue Program

Miracle House, Inc.

Addiction - Residential Services - Supported Recovery Houses

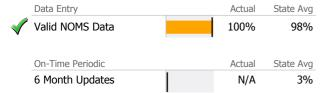
Connecticut Dept of Mental Health and Addiction Services Program Quality Dashboard

Reporting Period: July 2012 - June 2013 (Data as of Dec 16, 2013)

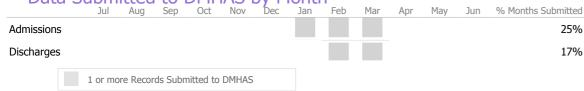
Program Activity

Measure	Actual	1 Yr Ago	Variance %
Unique Clients	6		
Admits	6	-	
Discharges	3	-	
Bed Days	478	-	

Data Submission Quality



Data Submitted to DMHAS by Month





^{*} State Avg based on 38 Active Supported Recovery Houses Programs