#### **Mercy Housing and Shelter Corporation**

Hartford, CT

Connecticut Dept of Mental Health and Addiction Services
Provider Quality Dashboard

Reporting Period: July 2012 - June 2013 (Data as of Dec 16, 2013)

## **Provider Activity**





### Unique Clients by Level of Care

Program Type	Level of Care Type	Level of Care Type			
Mental Healt	th				
	Case Management		132	42.6%	
	Crisis Services		47	15.2%	
	Residential Services		19	6.1%	
Addiction					
	Residential Services		66	21.3%	
	Other		55	17.7%	

## Consumer Satisfaction Survey (Based of

(Based on 121 FY12 Surveys)

Question Domain	Satisfied % vs Goal%	Satisfied %	Goal %	State Avg
Participation in Treatment		91%	80%	92%
General Satisfaction		91%	80%	92%
✓ Access		90%	80%	88%
✓ Overall		89%	80%	91%
Quality and Appropriateness		88%	80%	93%
✓ Respect		87%	80%	91%
✓ Outcome		87%	80%	83%
✓ Recovery		84%	80%	79%
Satisfied % Goal %	0-80% 80-	100% <b>√</b> Goa	l Met 🌘 U	Inder Goal

## **Client Demographics**

Age	#	%	State Avg	Gender	#	%	State Avg
18-25	27	9%	17%	Male	162	52%	60%
26-34	35	11%	<b>▼</b> 22%	Female	148	48%	40%
35-44	62	20%	20%				
45-54	109	35%	<b>4</b> 24%				
55-64	63	20%	13%	Race	#	%	State Avg
65+	14	5%	4%	Black/African American	169	55%	<b>▲</b> 17%
				White/Caucasian 📙 📗	96	31%	<b>▼</b> 64%
<b>Ethnicity</b>	#	%	State Avg	Other <mark> </mark>	33	11%	15%
Non-Hispanic	226	73%	74%	Unknown	6	2%	2%
Hisp-Puerto Rican	61	20%	12%	Am. Indian/Native Alaskan	2	1%	1%
Hispanic-Other	12	4%	7%	Hawaiian/Other Pacific Islander	2	1%	0%
Unknown	10	3%	7%	Asian	1	0%	1%
				Multiple Races	1	0%	1%
Hispanic-Mexican	1	0%	0%				
Hispanic-Cuban			0%				
	Unique (	Clients	State Avg	▲ > 10% Over State Avg	▼ > 10% U	Jnder S	tate Avg

#### **Community Respite 615201**

Mercy Housing and Shelter Corporation

Mental Health - Crisis Services - Respite Bed


Connecticut Dept of Mental Health and Addiction Services Program Quality Dashboard

Reporting Period: July 2012 - June 2013 (Data as of Dec 16, 2013)

## **Program Activity**

Measure	Actual	1 Yr Ago	Variance %	
Unique Clients	30	34	-12%	•
Admits	24	32	-25%	•
Discharges	23	29	-21%	•
Bed Days	1,917	1,520	26%	•

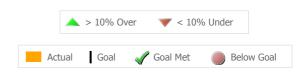
### Discharge Outcomes



#### **Bed Utilization**







<sup>\*</sup> State Avg based on 9 Active Respite Bed Programs

#### **Crisis Respite 615202**


Mercy Housing and Shelter Corporation Mental Health - Crisis Services - Respite Bed Connecticut Dept of Mental Health and Addiction Services Program Quality Dashboard

Reporting Period: July 2012 - June 2013 (Data as of Dec 16, 2013)

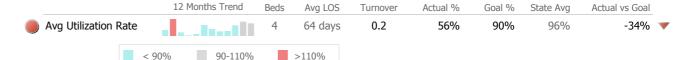
## **Program Activity**

Measure	Actual	1 Yr Ago	Variance %	
Unique Clients	18	25	-28%	•
Admits	17	20	-15%	•
Discharges	17	24	-29%	•
Bed Days	811	430	89%	•

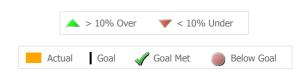
## **Discharge Outcomes**



#### **Bed Utilization**







<sup>\*</sup> State Avg based on 9 Active Respite Bed Programs

#### **Homeless Outreach 615294**

Mercy Housing and Shelter Corporation

Mental Health - Case Management - Outreach & Engagement

Connecticut Dept of Mental Health and Addiction Services Program Quality Dashboard

Reporting Period: July 2012 - June 2013 (Data as of Dec 16, 2013)

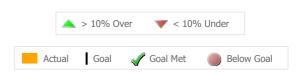
# **Program Activity**

Measure	Actual	1 Yr Ago	Variance %	
Unique Clients	113	146	-23%	•
Admits	96	128	-25%	•
Discharges	94	143	-34%	•
Service Hours	506	525	-4%	

### Service Engagement



	Jul	Aug	Sep	Oct	Nov	Dec	Jan	Feb	Mar	Apr	May	Jun	% Months Submitted
Admissions													100%
Discharges													100%
Services													100%
	1 or mo	ore Reco	rds Subn	nitted to	DMHAS								



<sup>\*</sup> State Avg based on 39 Active Outreach & Engagement Programs

### Mercy House 903832

Mercy Housing and Shelter Corporation

Addiction - Residential Services - Other

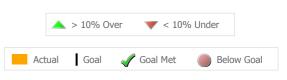
## Connecticut Dept of Mental Health and Addiction Services Program Quality Dashboard

Reporting Period: July 2012 - June 2013 (Data as of Dec 16, 2013)

## **Program Activity**

Measure	Actual	1 Yr Ago	Variance %
Unique Clients	18	19	-5%
Admits	10	11	-9%
Discharges	11	10	10%
Bed Days	2,798	2,755	2%

	Jul	Aug	Sep	Oct	Nov	Dec	Jan	Feb	Mar	Apr	May	Jun	% Months Submitted
Admissions													58%
Discharges													67%
	1 or mo	ore Recoi	rds Subn	nitted to	DMHAS								



<sup>\*</sup> State Avg based on 4 Active Other Programs

#### **Next Step Supportive Hsg615551**

Mercy Housing and Shelter Corporation

Mental Health - Case Management - Supportive Housing - Scattered Site

Connecticut Dept of Mental Health and Addiction Services Program Quality Dashboard

Goal %

90%

State Avg

96%

Actual vs Goal

10%

Reporting Period: July 2012 - June 2013 (Data as of Dec 16, 2013)

Actual %

100%

## **Program Activity**

Measure	Actual	1 Yr Ago	Variance %
Unique Clients	10	10	0%
Admits	-	-	
Discharges	-	-	
Service Hours	457	312	47% 🔺

#### Recovery

Clients Receiving Services



Actual

10

Actual % vs Goal %

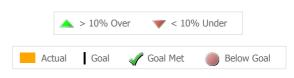
#### **Data Submission Quality**



#### Data Sabinission Quality

Data	Submitted	to	<b>DMHAS</b>	hv	Month
	Jubilituda			$\boldsymbol{\upsilon}$	1 1011011





<sup>\*</sup> State Avg based on 65 Active Supportive Housing – Scattered Site Programs

#### **Next Step Supportive Hsg615553**

Mercy Housing and Shelter Corporation

Mental Health - Case Management - Supportive Housing - Scattered Site

Connecticut Dept of Mental Health and Addiction Services Program Quality Dashboard

Reporting Period: July 2012 - June 2013 (Data as of Dec 16, 2013)

## **Program Activity**

Measure	Actual	1 Yr Ago	Variance %
Unique Clients	9	9	0%
Admits	2	-	
Discharges	2	2	0%
Service Hours	338	260	30% 🔺

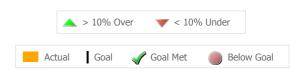
### Recovery



### **Data Submission Quality**

	Data Entry	Actual	State Avg	
<b></b>	Valid NOMS Data		100%	97%
	On-Time Periodic		Actual	State Avg
	6 Month Updates		71%	72%





<sup>\*</sup> State Avg based on 65 Active Supportive Housing – Scattered Site Programs

### **Recovery House 903737**

Mercy Housing and Shelter Corporation

Addiction - Residential Services - Recovery House

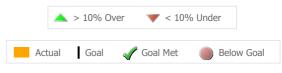
Connecticut Dept of Mental Health and Addiction Services Program Quality Dashboard

Reporting Period: July 2012 - June 2013 (Data as of Dec 16, 2013)

# **Program Activity**

Measure	Actual	1 Yr Ago	Variance %	
Unique Clients	50	60	-17%	•
Admits	45	54	-17%	•
Discharges	45	54	-17%	•
Bed Days	2,503	2,594	-4%	

	Jul	Aug	Sep	Oct	Nov	Dec	Jan	Feb	Mar	Apr	May	Jun	% Months Submitted
Admissions													100%
Discharges													100%
1 or more Records Submitted to DMHAS													



<sup>\*</sup> State Avg based on 13 Active Recovery House Programs

#### **Supportive Housing CM 903200**

Mercy Housing and Shelter Corporation

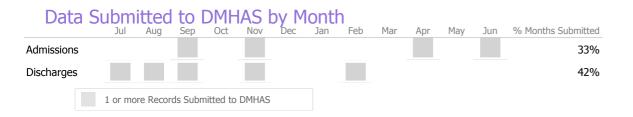
Addiction - Other - Screening

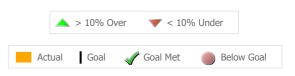
Connecticut Dept of Mental Health and Addiction Services Program Quality Dashboard

Reporting Period: July 2012 - June 2013 (Data as of Dec 16, 2013)

## **Program Activity**

Measure	Actual	1 Yr Ago	Variance %	
Unique Clients	54	57	-5%	
Admits	5	5	0%	
Discharges	9	8	13%	•





<sup>\*</sup> State Avg based on 7 Active Screening Programs

#### The Residence 615250

Mercy Housing and Shelter Corporation

Mental Health - Residential Services - Supervised Apartments

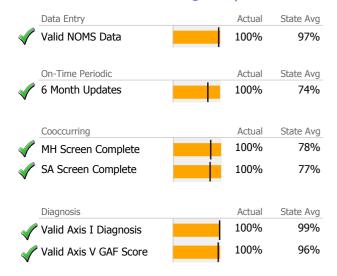
## Connecticut Dept of Mental Health and Addiction Services Program Quality Dashboard

Reporting Period: July 2012 - June 2013 (Data as of Dec 16, 2013)

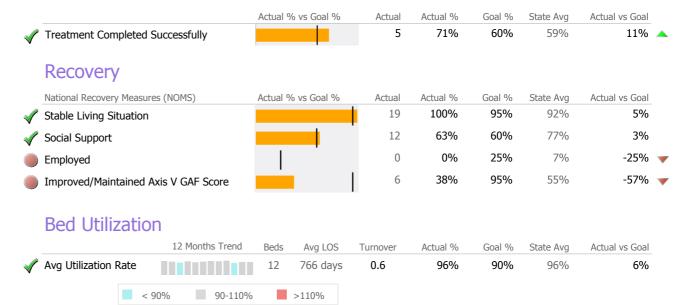
## **Program Activity**

Measure	Actual	1 Yr Ago	Variance %	
Unique Clients	19	21	-10%	
Admits	7	9	-22%	•
Discharges	7	9	-22%	•
Bed Days	4,189	4,023	4%	

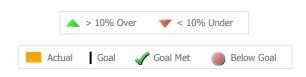
## **Data Submission Quality**



#### **Discharge Outcomes**







<sup>\*</sup> State Avg based on 68 Active Supervised Apartments Programs