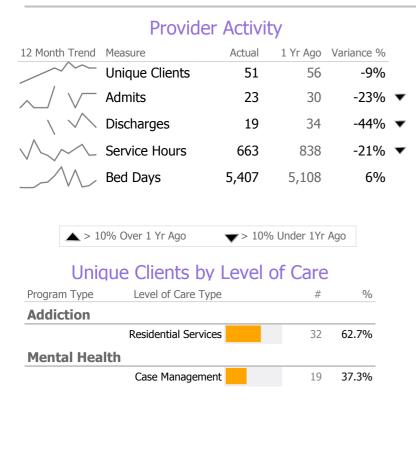
Liberty Community Services New Haven, CT

Connecticut Dept of Mental Health and Addiction Services Provider Quality Dashboard

Reporting Period: July 2012 - June 2013 (Data as of Dec 16, 2013)





Client Demographics

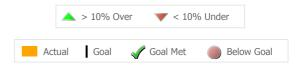
Age	#	%	State Avg	Gender	#	%	State Avg
18-25			▼ 17%	Male 🗾	32	63%	60%
26-34	2	4%	▼ 22%	Female	19	37%	40%
35-44	11	22%	20%				
45-54	24	47%	▲ 24%				
55-64	14	27%	▲ 13%	Race	#	%	State Avg
65+			4%	Black/African American	35	69%	▲ 17%
				White/Caucasian 📒 📔	14	27%	▼ 64%
Ethnicity	#	%	State Avg	Other	2	4%	▼ 15%
Non-Hispanic	36	71%	74%	Am. Indian/Native Alaskan			1%
Hisp-Puerto Rican	10	20%	12%	Asian			1%
Unknown	5	10%	7%	Multiple Races			1%
Hispanic-Cuban			0%	Hawaiian/Other Pacific Islander			0%
				Unknown			2%
Hispanic-Mexican			0%				
Hispanic-Other			7%				
	Unique C	lients	State Avg	ightarrow > 10% Over State Avg $ ightarrow$	> 10% L	Inder S	tate Avg

Program Activity

Measure	Actual	1 Yr Ago	Variance %
Unique Clients	32	37	-14% 🔻
Admits	20	26	-23% 🔻
Discharges	18	26	-31% 🔻
Bed Days	5,407	5,108	6%

Data Submitted to DMHAS by Month





* State Avg based on 4 Active Other Programs

Liberty Supportive Housing Programs

Liberty Community Services

Mental Health - Case Management - Supportive Housing - Scattered Site

Connecticut Dept of Mental Health and Addiction Services

Program Quality Dashboard

Reporting Period: July 2012 - June 2013 (Data as of Dec 16, 2013)


Program Activity

Measure	Actual	1 Yr Ago	Variance %
Unique Clients	19	19	0%
Admits	3	3	0%
Discharges	1	3	-67% 🔻
Service Hours	663	804	-18% 🔻

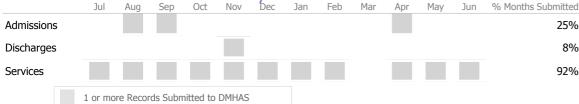
Recovery

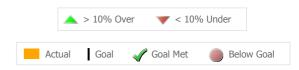
	/						
	National Recovery Measures (NOMS)	Actual % vs Goal %	Actual	Actual %	Goal %	State Avg	Actual vs Goal
V	Stable Living Situation		18	95%	85%	90%	10%
	Service Utilization						
		Actual % vs Goal %	Actual	Actual %	Goal %	State Avg	Actual vs Goal
\checkmark	Clients Receiving Services		18	100%	90%	96%	10%

Data Submission Quality



Data Submitted to DMHAS by Month





* State Avg based on 65 Active Supportive Housing – Scattered Site Programs